

Fuji Xerox
ApeosPort-VII
C7773/C6673/C5573/C4473/C3373/
C3372/C2273
DocuCentre-VII
C7773/C6673/C5573/C4473/C3373/
C3372/C2273
Models with Data Security, Scan, and
Fax
Security Target
Version 1.1.8

This document is a translation of the evaluated and certified security target written in Japanese.

- Table of Contents -

1. ST INTRODUCTION	1
1.1. ST Reference	1
1.2. TOE Reference	1
1.3. TOE Overview	2
1.3.1. TOE Type	2
1.3.2. Usage and Major Security Features of TOE	3
1.3.3. Environment Assumptions	4
1.3.4. Required Non-TOE Hardware and Software	5
1.4. TOE Description	6
1.4.1. Users Assumptions	6
1.4.2. Logical Scope and Boundary	7
1.4.3. Physical Boundary of the TOE	9
2. CONFORMANCE CLAIM	13
2.1. CC Conformance Claim	13
2.2. PP claim, Package Claim	13
2.2.1. PP Claim	13
2.2.2. Package Claim	13
2.2.3. Conformance Rationale	13
3. SECURITY PROBLEM DEFINITION	14
3.1. Threats	14
3.1.1. Assets Protected by TOE	14
3.1.2. Threats	14
3.2. Organizational Security Policies	15
3.3. Assumptions	16
4. Security Objectives	17
5. EXTENDED COMPONENTS DEFINITION	18
5.1. Extended Functional Requirements Definition	18
5.1.1. Class FAU: Security Audit	
5.1.2. Class FCS: Cryptographic Support	
5.1.3. Class FDP: User Data Protection	
5.1.4. Class FIA: Identification and Authentication	26
5.1.5. Class FPT: Protection of the TSF	27
6. SECURITY REQUIREMENTS	31
6.1. Notation	
6.2. Security Functional Requirements	
6.2.1. Class FAU: Security Audit	

6.2.2. Class FCS: Cryptographic Support	33
6.2.3. Class FDP: User Data Protection	41
6.2.4. Class FIA: Identification and Authentication	45
6.2.5. Class FMT: Security Management	47
6.2.6. Class FPT: Protection of the TSF	51
6.2.7. Class FTA: TOE Access	52
6.2.8. Class FTP: Trusted Paths/Channels	53
6.3. Security Assurance Requirements	55
6.4. Security Requirement Rationale	56
6.4.1. Dependencies of Security Functional Requirements	56
6.4.2. Security Assurance Requirements Rationale	59
7. TOE Summary Specification	60
7.1. Security Functions	60
7.1.1. Identification and Authentication	62
7.1.2. Security Audit	63
7.1.3. Access Control	65
7.1.4. Security management	66
7.1.5. Trusted Operation	68
7.1.6. Data Encryption	69
7.1.7. Trusted Communications	73
7.1.8. PSTN Fax-Network Separation	74
7.1.9. Data Clearing	74
8. ACRONYMS AND TERMINOLOGY	76
8.1. Acronyms	76
8.2. Terminology	76
9. REFERENCES	81
10 Appendix 1 Target models configuration table	82

- List of Figures and Tables -

Figure 1 Operational Environment Assumed by TOE	4
Figure 2 TOE Logical Boundary	7
Table 1 User Roles	6
Table 2 Physical Configuration Elements (MFD)	10
Table 3 Physical Components That Configure the TOE (the Fax Kit)	11
Table 4 Physical Components That Configure the TOE (guidance)	
Table 5 Assets for User Data	14
Table 6 Assets for TSF Data	14
Table 7 Threats	14
Table 8 Organizational Security Policies	15
Table 9 Assumptions	16
Table 10 Security Objectives for the TOE Environment	17
Table 11 Auditable Events	32
Table 12 D.USER.DOC Access Control SFP	42
Table 13 D.USER.JOB Access Control SFP	43
Table 14 List of Security Functions	48
Table 15 Security Attributes and Authorized Roles	48
Table 16 Management of TSF Data	49
Table 17 Security Management Functions	50
Table 18 Security Assurance Requirements	55
Table 19 Dependencies of Functional Security Requirements	56
Table 20 Security Functional Requirements and the Corresponding TOE Security Functions	60
Table 21 Details of Security Audit Log	64
Table 22 Security management functions and their operationable UIs	67
Table 23 Methods to destroy keys and key material stored in plaintext	70

1. ST INTRODUCTION

This chapter describes Security Target (ST) Reference, TOE Reference, TOE Overview, and TOE Description.

1.1. ST Reference

This section provides information needed to identify this ST.

	Fuji Xerox ApeosPort-VII		
	C7773/C6673/C5573/C4473/C3373/C3372/C2273		
CT Title:	DocuCentre-VII		
ST Title:	C7773/C6673/C5573/C4473/C3373/C3372/C2273		
	models with Data Security, Scan, and Fax		
	Security Target		
ST Version:	V 1.1.8		
Publication Date:	December 20, 2019		
Author:	Fuji Xerox Co., Ltd.		

1.2. TOE Reference

This section provides information needed to identify the TOE.

	Fuji Xerox ApeosPort-VII
	C7773/C6673/C5573/C4473/C3373/C2273
	DocuCentre-VII
	C7773/C6673/C5573/C4473/C3373/C2273 models
	with Scan and Fax as standard features and Data
	Security as an optional feature
	Fuji Xerox ApeosPort-VII
	C7773/C6673/C5573/C4473/C3373/C3372/C2273
TOE Identification:	DocuCentre-VII C7773/C6673/C5573/C4473
	models with Scan and Data Security as standard
	features and Fax as an optional feature
	Fuji Xerox DocuCentre-VII C3373/C2273 models
	without Scan and Fax as standard features and with
	Data Security, Scan and Fax as optional features
	Fuji Xerox DocuCentre-VII C3373/C3372/C2273
	models with Data Security as standard features and
	Scan and Fax as optional features
Version:	•Controller ROM: Ver. 1.1.14
version.	•FAX ROM: Ver. 2.2.1
Developer:	Fuji Xerox Co., Ltd.

Fuji Xerox ApeosPort-VII C7773/C6673/C5573/C4473/C3373/C2273 and DocuCentre-VII C7773/C6673/C5573/C4473/C3373/C2273 models with Scan and Fax as standard features are models with Scan and Fax as standard features that are shipped to Japan. They are identified with their product name and their product codes of the MFDs that are shipped to Japan in "Appendix 1. Target models configuration table A".

Fuji Xerox ApeosPort-VII C7773/C6673/C5573/C4473/C3373/C3372/C2273 and DocuCentre-VII C7773/C6673/C5573/C4473 models with Scan and Data Security as standard features are models with Scan and Data Security as standard features that are shipped overseas. They are identified with their product name and their product codes of the MFDs that are shipped to Japan in "Appendix 1. Target models configuration table A".

Fuji Xerox DocuCentre-VII C3373/C2273 models without Scan and Fax as standard features are models without Scan and Fax as standard features that are shipped to Japan. They are identified with their product name and their product codes of the MFDs that are shipped to Japan in "Appendix 1. Target models configuration table B".

Fuji Xerox DocuCentre-VII C3373/C3372/C2273 models with Data Security as standard features are models with Data Secutiry as standard features that are shipped to overseas. They are identified with their product name and their product codes of the MFDs that are shipped to Japan in "Appendix 1. Target models configuration table B".

The TOE is one of the following products with necessary functions enabled.

- Fuji Xerox ApeosPort-VII C7773/C6673/C5573/C4473/C3373/C2273 and DocuCentre-VII C7773/C6673/C5573/C4473/C3373/C2273 with Scan and Fax as standard features with Data Security enabled
- Fuji Xerox ApeosPort-VII C7773/C6673/C5573/C4473/C3373/C3372/C2273 and DocuCentre-VII C7773/C6673/C5573/C4473 with Scan and Data Security as standard features with Fax enabled
- Fuji Xerox DocuCentre-VII C3373/C2273 without Scan and Fax as standard features with Fax and Scan and Data Security enabled
- Fuji Xerox DocuCentre-VII C3373/C3372/C2273 with Data Security as standard features with Fax and Scan enabled

1.3. TOE Overview

1.3.1. TOE Type

The TOE is an MFD that is connected to a wired LAN and supports the copy, scan, print, fax, and document storage and retrieval functions.

1.3.2. Usage and Major Security Features of TOE

The MFD has functions to copy, scan, print, and fax (send and receive) the documents handled by users, store the scanned image data or the received fax data in a Mailbox, and retrieve the data from the Mailbox. To prevent alteration and leakage of these documents, the MFD has functions to identify and authenticate users, control access to documents and functions based on user roles, encrypt the setting data and document data stored in MFD storage, protect the communication data on the LAN, manage security settings (restricted to system administrators), monitor the use of the security functions of the MFD (audit function), verify the integrity of the TSF executable code and TSF data, assure the authenticity of the TSF executable code when updating the code, separate the fax line and the LAN, and overwrite image data stored in the storage.

1.3.3. Environment Assumptions

The operational environment of the MFD is shown below.

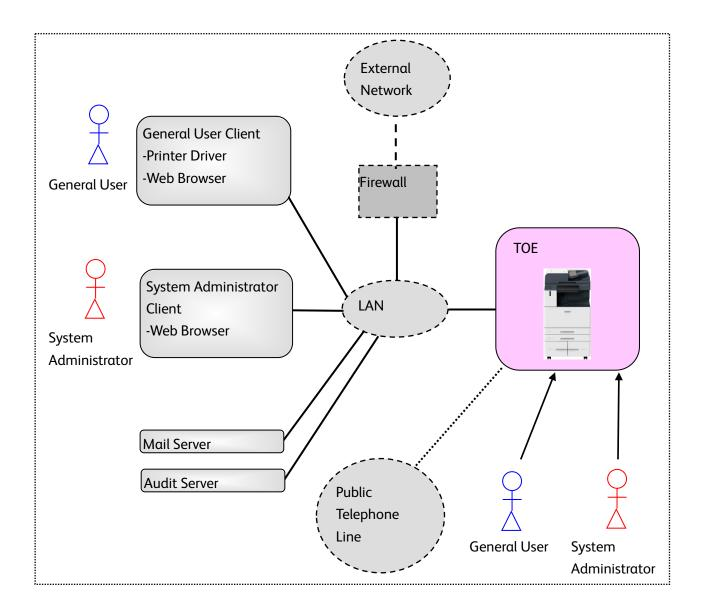


Figure 1 Operational Environment Assumed by TOE

The MFD is used in an environment that is connected to a wired Local Area Network (LAN) and isolated from the external network by the firewall.

The MFD can connect to the public telephone line to send and receive fax data.

In order to overwrite the remaining image data, Hard Disk Data Overwrite is used. For models that offer this function as an option, it is necessary to purchase the Data Security Kit and enable Hard Disk Data Overwrite.

The users operate the MFD via various interfaces. Therefore, it is necessary to enable the identification and authentication function to restrict operation permissions granted to each user. Among the products that constitute the TOE, ApeosPort series products support local authentication and remote authentication, but only local authentication is selected in the settings of the TOE.

Note:

- The TOE's optional functions to print from USB and store to USB are set to disabled in initial settings; they are not included in the target of evaluation. Therefore, the [Store to USB] and [Media Print] buttons do not appear on the control panel.
- There are two types of Mailboxes: The Personal Mailbox, which SAs and general users can create and the Shared Mailbox, which the Key Operator can create. The guidance of the TOE prohibits the use of the Shared Mailbox. In this ST, "Mailbox" means "Personal Mailbox."

1.3.4. Required Non-TOE Hardware and Software

In the operational environment shown in Figure 1, the TOE is an MFD, and there are the following non-TOE hardware/software.

(1) General user client

The hardware is a general-purpose computer.

When the computer is used as a printer client, the user needs to install a printer driver on the computer in order to request the MFD to print.

In order to use the web server function of the MFD, the user needs to use the web browser installed on the computer.

(2) System administrator client

The hardware is a general-purpose computer.

A web browser is necessary for a system administrator to refer to and change TOE settings.

(3) Mail server

A mail server is necessary for the MFD to send scanned documents via email. The hardware/OS of the server is a general-purpose computer/server, and an email service that supports SMTP protocol protected by TLS needs to be installed.

(4) Audit server

An audit server is necessary for the MFD to collect audit event data. The hardware/OS is a general-purpose computer/server, and the MFD sends security audit logs to the audit server using HTTPS on the request of the audit server.

In the TOE evaluation, the following hardware and software shall be used for the above functions. The OS and web browser for (1) general user client and (2) system administrator client shall be Windows 10 and Microsoft Edge.

(3) mail server shall be Postfix version 2.10.1.

The OS of (4) audit server shall be Windows 10, and the execution environment to retrieve logs shall be PowerShell version 5.1. The server's system administrator needs to create a PowerShell script for log retrieval in accordance with the guidance and install it on the server.

The printer driver described in (1) shall be either of the following printer drivers for applicable models provided by Fuji Xerox.

For the Japanese market: ART EX Driver (Microsoft® WHQL Certified Driver)

For the overseas markets: 64-bit Windows Print Driver (PCL)

When updating the firmware, use a Fuji Xerox firmware update tool which is a maintenance tool that runs on Windows 10 in an independent network environment.

1.4. TOE Description

This section describes user roles and logical/physical boundary of the TOE.

1.4.1. Users Assumptions

Table 1 specifies the TOE user roles assumed in this ST.

Table 1 User Roles

Name	User data type	Definition
U.NORMAL	General user	A User who is identified and
		authorized and not granted
		the administrative role.
U.ADMIN	System administrator	A User who is identified and
		authorized and granted the
		administrative role.
		(In the TOE, the Key Operator
		and SAs are U.ADMIN. They
		are collectively referred to as
		U.ADMIN in this ST.)

1.4.2. Logical Scope and Boundary

The logical boundary of the TOE includes all security functions related to function types provided by the TOE as described in section 1.3.1 and 1.3.4.

Figure 2 shows the logical architecture of the TOE.

Among the functions within the logical boundary, the ones without underlines are basic functions and the ones with underlines are security functions.

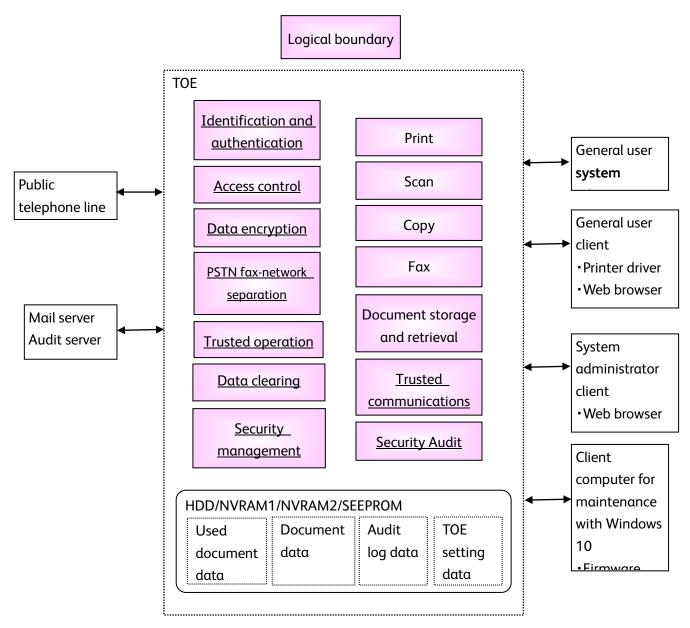


Figure 2 TOE Logical Boundary

1.4.2.1. Basic Functions

(1) Print: The MFD receives a digital document sent from the client computer of a general user. The received document is converted into a hard copy in accordance with the request from the control panel.

- (2) Scan: The MFD scans the document on the scanner in accordance with the request from the control panel and converts the document into a digital document. The TOE has functions to send the converted document to the mail server and to store the document in a Mailbox
- (3) Copy: The MFD copies the document on the scanner in accordance with the request from the control panel.
- (4) PSTN fax send: The MFD scans the document on the scanner in accordance with the request from the control panel, sends the document data to the PSTN fax receiver through PSTN using a standard PSTN fax protocol.
- (5) PSTN fax receive: The MFD receives fax document data sent from the sender through PSTN and stores the data in a specific Mailbox using the document storage and retrieval function.
- (6) Document storage and retrieval: Digital documents stored in a Mailbox are printed out or sent to general user clients in response to requests by the control panel or general user clients. In the TOE, documents to be stored in a Mailbox are scanned documents with the scan function and received documents with the PSTN fax receive function.

1.4.2.2. Security Functions

The TOE provides with the following security functions to support the basic functions described in 1.4.2.1.

(1) Identification and Authentication

User identification and authentication ensure that functions of the MFD are accessible only to users who have been authorized by an Administrator. User identification and authentication is also used as the basis for access control and administrative roles and helps associate security-relevant events and MFD use with specific users. Identification and authentication is performed by the MFD.

When a user fails to be authenticated for multiple times, authentication cannot be performed anymore.

Among the products that constitute the TOE, ApeosPort series supports local authentication and remote authentication, but only local authentication is selected in the TOE settings.

(2) Access Control

Access controls ensure that documents, information related to document processing, and security-relevant data are accessible only to users who have appropriate access permissions.

(3) Data Encryption

Data encryption ensures that the data and communications data stored in the TOE is not accessed by a third party.

• By policy, data encryption is also used to protect documents and confidential system information on field-replaceable nonvolatile storage devices to protect such data if such a device is removed from the MFD.

• The effectiveness of data encryption is assured through the use of internationally accepted cryptographic algorithms.

(4) Trusted Communications

Trusted communications protect communication data in the internal network such as document data, job information, security audit log data, and TOE setting data.

The TOE supports general encrypted communication protocols (TLS/HTTPS and TLS).

(5) Security Management

Role-based access controls ensure that the ability to refer to and configure the security settings of the TOE from the control panel or a system administrator client is available only to users who have been authorized with an administrator role.

(6) Security Audit

Information about when a function is operated by whom and important events of TOE such as device failure, configuration change, and user operation are transferred to the audit server and recorded as security audit log data. The data is encrypted by HTTPS protocol when transferred.

(7) Trusted Operation

Software updates to the MFD are verified to ensure the authenticity of the software before applying the update. The MFD performs self-tests to ensure that its operation is not disrupted by some detectable malfunctions.

(8) PSTN Fax-Network Separation

PSTN fax-network separation ensures that the PSTN fax modem is not used to create a data bridge between the PSTN and the LAN.

(9) Data Clearing

Used document data stored in the internal storage is overwritten after any of the functions such as copy, print, and scan is completed.

1.4.3. Physical Boundary of the TOE

The physical boundary of the TOE is the whole MFD. The TOE does not include options and addons that are not relevant to security, such as finishers. Physical configuration elements of the TOE are described in Tables 2 to 4.

The Fax Kit is an option board that makes the fax function available to devices that do not offer the fax function as a standard function. If a device has the fax function as an option, the Fax Kit needs to be purchased and attached to the device so that the fax function becomes available.

The interfaces to connect personal storage devices (portable flash memory devices, etc.) to the MFD are disabled.

For the combinations of physical components that configure each TOE, see "Appendix 1. Target models configuration table."

Some product codes represent more than one product name. In such cases, the product name depends on the settings configured by the Customer Engineer after the MFD is delivered.

Table 2 Physical Configuration Elements (MFD)

Product code	Version	Format	Delivery	Names of corresponding
			method	products
NC100558	Controller ROM	Hardware incorporated	Courier	DocuCentre-VII C2273 P
	Ver.1.1.14, Fax	with a binary firmware		DocuCentre-VII C3373 P
	ROM Ver.2.2.1			
NC100559	Controller ROM	Hardware incorporated	Courier	DocuCentre-VII C2273 PFS
	Ver.1.1.14, Fax	with a binary firmware		DocuCentre-VII C3373 PFS
	ROM Ver.2.2.1			ApeosPort-VII C2273 PFS
				ApeosPort -VII C3373 PFS
NC100560	Controller ROM	Hardware incorporated	Courier	DocuCentre-VII C4473 PFS
	Ver.1.1.14, Fax	with a binary firmware		DocuCentre-VII C5573 PFS
	ROM Ver.2.2.1			ApeosPort-VII C4473 PFS
				ApeosPort -VII C5573 PFS
NC100561	Controller ROM	Hardware incorporated	Courier	DocuCentre-VII C6673 PFS
	Ver.1.1.14, Fax	with a binary firmware		DocuCentre-VII C7773 PFS
	ROM Ver.2.2.1			ApeosPort-VII C6673 PFS
				ApeosPort -VII C7773 PFS
NC100562	Controller ROM	Hardware incorporated	Courier	ApeosPort-VII C3373 PFS-2TS
	Ver.1.1.14, Fax	with a binary firmware		
	ROM Ver.2.2.1			
NC100563	Controller ROM	Hardware incorporated	Courier	ApeosPort -VII C5573 PFS-
	Ver.1.1.14, Fax	with a binary firmware		2TS
	ROM Ver.2.2.1			
TC101307	Controller ROM	Hardware incorporated	Courier	DocuCentre-VII C2273 CP w/
	Ver.1.1.14	with a binary firmware		4TM
TC101308	Controller ROM	Hardware incorporated	Courier	DocuCentre-VII C3372 CP w/
	Ver.1.1.14	with a binary firmware		4TM
TC101309	Controller ROM	Hardware incorporated	Courier	DocuCentre-VII C3373 CP w/
	Ver.1.1.14	with a binary firmware		4TM
TC101310	Controller ROM	Hardware incorporated	Courier	ApeosPort-VII C2273 CPS w/
	Ver.1.1.14	with a binary firmware		4TM
			1	
TC101311	Controller ROM	Hardware incorporated	Courier	ApeosPort-VII C3372 CPS w/
	Ver.1.1.14	with a binary firmware		4TM
TC101212	Combinell - DOM	Handrana in company	Coverien	An analogy VII C2272 CDC V
TC101312	Controller ROM	Hardware incorporated	Courier	ApeosPort-VII C3373 CPS w/
	Ver.1.1.14	with a binary firmware		4TM

TC101313	Controller ROM	Hardware incorporated	Courier	DocuCentre-VII C4473 CPS
	Ver.1.1.14	with a binary firmware		w/ 4TM
TC101314	Controller ROM	Hardware incorporated	Courier	DocuCentre-VII C5573 CPS
	Ver.1.1.14	with a binary firmware		w/ 4TM
TC101315	Controller ROM	Hardware incorporated	Courier	ApeosPort-VII C4473 CPS w/
	Ver.1.1.14	with a binary firmware		4TM
TC101316	Controller ROM	Hardware incorporated	Courier	ApeosPort-VII C5573 CPS w/
	Ver.1.1.14	with a binary firmware		4TM
TC101317	Controller ROM	Hardware incorporated	Courier	DocuCentre-VII C2273 CP w/
	Ver.1.1.14	with a binary firmware		TTM
TC101318	Controller ROM	Hardware incorporated	Courier	DocuCentre-VII C3372 CP w/
	Ver.1.1.14	with a binary firmware		TTM
TC101319	Controller ROM	Hardware incorporated	Courier	DocuCentre-VII C3373 CP w/
	Ver.1.1.14	with a binary firmware		TTM
TC101320	Controller ROM	Hardware incorporated	Courier	ApeosPort-VII C2273 CPS w/
	Ver.1.1.14	with a binary firmware		TTM
TC101321	Controller ROM	Hardware incorporated	Courier	ApeosPort-VII C3372 CPS w/
	Ver.1.1.14	with a binary firmware		TTM
TC101322	Controller ROM	Hardware incorporated	Courier	ApeosPort-VII C3373 CPS w/
	Ver.1.1.14	with a binary firmware		TTM
TC101323	Controller ROM	Hardware incorporated	Courier	DocuCentre-VII C4473 CPS
	Ver.1.1.14	with a binary firmware		w/ TTM
TC101324	Controller ROM	Hardware incorporated	Courier	DocuCentre-VII C5573 CPS
	Ver.1.1.14	with a binary firmware		w/ TTM
TC101325	Controller ROM	Hardware incorporated	Courier	ApeosPort-VII C4473 CPS w/
	Ver.1.1.14	with a binary firmware		TTM
TC101326	Controller ROM	Hardware incorporated	Courier	ApeosPort-VII C5573 CPS w/
	Ver.1.1.14	with a binary firmware		TTM
TC101327	Controller ROM	Hardware incorporated	Courier	DocuCentre-VII C6673 CPS
	Ver.1.1.14	with a binary firmware		w/ TTM
TC101328	Controller ROM	Hardware incorporated	Courier	DocuCentre-VII C7773 CPS
	Ver.1.1.14	with a binary firmware		w/ TTM
TC101329	Controller ROM	Hardware incorporated	Courier	ApeosPort-VII C6673 CPS w/
	Ver.1.1.14	with a binary firmware		TTM
TC101330	Controller ROM	Hardware incorporated	Courier	ApeosPort-VII C7773 CPS w/
	Ver.1.1.14	with a binary firmware		TTM

<u>Table 3 Physical Components That Configure the TOE (the Fax Kit)</u>

Product code	Version	Format	Delivery method	Product name
QC100184	Fax ROM Ver.2.2.1	Hardware incorporated	Courier	Fax Kit 3
		with a binary firmware		

EC103747	Fax ROM Ver.2.2.1	Hardware incorporated	Courier	Fax Kit 3
		with a binary firmware		

<u>Table 4 Physical Components That Configure the TOE (guidance)</u>

Guidance code	Format	Delivery method	Guidance name
ME8355J1-2	HTML file in a DVD	Courier (included in	ApeosPort-VII
		package with MFD)	C7773/C6673/C5573/C4473/
			C3373/C2273,
			DocuCentre-VII
			C7773/C6673/C5573/C4473/
			C3373/C2273 User Guide
ME8390J1-	PDF file in a DVD	Courier (included in	ApeosPort-VII
1_20191209		package with MFD)	C7773/C6673/C5573/C4473/
			C3373/C2273,
			DocuCentre-VII
			C7773/C6673/C5573/C4473/
			C3373/C2273 Security Function
			Supplementary Guide
ME8351E2-2	PDF file in α DVD	Courier (included in	ApeosPort-VII
		package with MFD)	C7773/C6673/C5573/C4473/
			C3373/C3372/C2273,
			DocuCentre-VII
			C7773/C6673/C5573/C4473/
			C3373/C3372/C2273
			User Guide
ME8390E2-	PDF file in α DVD	Courier (included in	ApeosPort-VII
1_20191209		package with MFD)	C7773/C6673/C5573/C4473/
			C3373/C3372/C2273,
			DocuCentre-VII
			C7773/C6673/C5573/C4473/
			C3373/C3372/C2273 Security
			Function Supplementary Guide

2. CONFORMANCE CLAIM

2.1. CC Conformance Claim

This ST and TOE claim conformance to the following versions of CC:

Common Criteria for Information Technology Security Evaluation

Part 1: Introduction and general model (April 2017 Version 3.1 Revision 5)

Part 2: Security functional components (April 2017 Version 3.1 Revision 5)

Part 3: Security assurance components (April 2017 Version 3.1 Revision 5)

CC Part2 extended

CC Part3 conformant

2.2. PP claim, Package Claim

2.2.1. PP Claim

This ST claims exact conformance to the following HCD-PP.

Title: Protection Profile for Hardcopy Devices

Version: 1.0 dated September 10, 2015

Errata: Protection Profile for Hardcopy Devices – v1.0 Errata #1, June 2017

2.2.2. Package Claim

This Security Target and TOE do not claim package conformance.

2.2.3. Conformance Rationale

This ST and TOE satisfy the conditions required by the PP.

The TOE type conforms to the PP because this ST and TOE satisfy the following conditions required by the PP and claim exact conformance to the PP.

Required Uses

Printing, scanning, copying, network communications, administration

• Conditionally Mandatory Uses

PSTN faxing, storage and retrieval, field-replaceable nonvolatile storage.

Optional Uses

Image overwrite

3. SECURITY PROBLEM DEFINITION

This chapter describes the threats, organizational security policies, and the assumptions for the use of the TOE.

3.1. Threats

3.1.1. Assets Protected by TOE

The TOE protects the following assets.

Table 5 Assets for User Data

Designation	User Data type	Definition
D.USER.DOC	User Document Data	Information contained in a User's
		Document, in electronic or hardcopy form
D.USER.JOB	User Job Data	Information related to a User's Document
		or Document Processing Job

Table 6 Assets for TSF Data

Designation	TSF Data type	Definition	
D.TSF.PROT	Protected TSF Data	TSF Data for which alteration by a User	
		who is neither the data owner nor in an	
		Administrator role might affect the	
		security of the TOE, but for which	
		disclosure is acceptable	
D.TSF.CONF	Confidential TSF Data	SF Data TSF Data for which either disclosure or	
		alteration by a User who is neither the	
		data owner nor in an Administrator role	
		might affect the security of the TOE	

3.1.2. Threats

Table 7 identifies the threats addressed by the TOE.

Table 7 Threats

Designation	Definition	
T.UNAUTHORIZED_AC	An attacker may access (read, modify, or delete) User	
CESS	Document Data or change (modify or delete) User Job Data in	
	the TOE through one of the TOE's interfaces.	
T.TSF_COMPROMISE	An attacker may gain Unauthorized Access to TSF Data in the	
	TOE through one of the TOE's interfaces.	

T.TSF_FAILURE	A malfunction of the TSF may cause loss of security if the TOE	
	is permitted to operate.	
T.UNAUTHORIZED_U	An attacker may cause the installation of unauthorized	
PDATE	software on the TOE.	
T.NET_COMPROMISE	An attacker may access data in transit or otherwise	
	compromise the security of the TOE by monitoring or	
	manipulating network communication.	

3.2. Organizational Security Policies

Table 8 describes the organizational security policies the TOE must comply with.

Table 8 Organizational Security Policies

Designation	Definition	
P.AUTHORIZATION	Users must be authorized before performing Document	
	Processing and administrative functions.	
P.AUDIT	Security-relevant activities must be audited, and the log of	
	such actions must be protected and transmitted to an External	
	IT Entity.	
P.COMMS_PROTECTI	The TOE must be able to identify itself to other devices on the	
ON	LAN.	
P.STORAGE_ENCRYPT	If the TOE stores User Document Data or Confidential TSF	
ION	Data on Field-Replaceable Nonvolatile Storage Devices, it will	
(conditionally	encrypt such data on those devices.	
mandatory)		
P.KEY_MATERIAL	Cleartext keys, submasks, random numbers, or any other values	
(conditionally	that contribute to the creation of encryption keys for Field-	
mandatory)	Replaceable Nonvolatile Storage of User Document Data or	
	Confidential TSF Data must be protected from unauthorized	
	access and must not be stored on that storage device.	
P.FAX_FLOW	If the TOE provides a PSTN fax function, it will ensure	
(conditionally	separation between the PSTN fax line and the LAN.	
mandatory)		
P.IMAGE_OVERWRIT	Upon completion or cancellation of a Document Processing	
E	job, the TOE shall overwrite residual image data from its Field-	
(optional)	Replaceable Nonvolatile Storage Devices.	

3.3. Assumptions

Table 9 describes the assumptions for the performance, operation, and use of the TOE.

Table 9 Assumptions

Designation	Definition	
A.PHYSICAL	Physical security, commensurate with the value of the TOE and	
	the data it stores or processes, is assumed to be provided by	
	the environment.	
A.NETWORK	The Operational Environment is assumed to protect the TOE	
	from direct, public access to its LAN interface.	
A.TRUSTED_ADMIN	TOE Administrators are trusted to administer the TOE	
	according to site security policies.	
A.TRAINED_USERS	Authorized Users are trained to use the TOE according to site	
	security policies.	

4. Security Objectives

This chapter describes the security objectives for the TOE and for the environment and the rationale. Table 10 defines the security objectives for the TOE environment.

Table 10 Security Objectives for the TOE Environment

Designation	Definition	
OE.PHYSICAL_PROTE	The Operational Environment shall provide physical security,	
CTION	commensurate with the value of the TOE and the data it stores	
	or processes.	
OE.NETWORK_PROTE	The Operational Environment shall provide network security to	
CTION	protect the TOE from direct, public access to its LAN interface.	
OE.ADMIN_TRUST	The TOE Owner shall establish trust that Administrators will not	
	use their privileges for malicious purposes.	
OE.USER_TRAINING	The TOE Owner shall ensure that Users are aware of site	
	security policies and have the competence to follow them.	
OE.ADMIN_TRAINING	The TOE Owner shall ensure that Administrators are aware of	
	site security policies and have the competence to use	
	manufacturer's guidance to correctly configure the TOE and	
	protect passwords and keys accordingly.	

5. EXTENDED COMPONENTS DEFINITION

Extended components in this section are defined in HCD-PP.

5.1. Extended Functional Requirements Definition

5.1.1. Class FAU: Security Audit

FAU_STG_EXT Extended: External Audit Trail Storage

Family Behavior:

This family defines requirements for the TSF to ensure that secure transmission of audit data from TOE to an External IT Entity.

Component leveling:



FAU_STG_EXT.1 External Audit Trail Storage requires the TSF to use a trusted channel implementing a secure protocol.

Management:

The following actions could be considered for the management functions in FMT:

• The TSF shall have the ability to configure the cryptographic functionality.

Audit:

The following actions should be auditable if FAU_GEN Security Audit Data Generation is included in the PP/ST:

• There are no auditable events foreseen.

FAU_STG_EXT.1 Protected Audit Trail Storage

Hierarchical to: No other components.

Dependencies: FAU_GEN.1 Audit data generation,

FTP_ITC.1 Inter-TSF trusted channel

FAU_STG_EXT.1.1 The TSF shall be able to transmit the generated audit data to an External IT Entity using a trusted channel according to FTP_ITC.1.

Rationale:

The TSF is required that the transmission of generated audit data to an External IT Entity which relies on a non-TOE audit server for storage and review of audit records. The storage of these audit records and the ability to allow the administrator to review these audit records is provided by the Operational Environment in that case. The Common Criteria does not provide a suitable SFR for the transmission of audit data to an External IT Entity.

This extended component protects the audit records, and it is therefore placed in the FAU class with a single component.

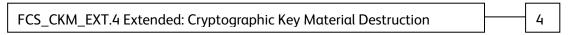
5.1.2. Class FCS: Cryptographic Support

FCS_CKM_EXT Extended: Cryptographic Key Management

Family Behavior:

This family addresses the management aspects of cryptographic keys. Especially, this extended component is intended for cryptographic key destruction.

Component leveling:



FCS_CKM_EXT.4 Cryptographic Key Material Destruction ensures not only keys but also key materials that are no longer needed are destroyed by using an approved method.

Management:

The following actions could be considered for the management functions in FMT:

• There are no management actions foreseen.

Audit:

The following actions should be auditable if FAU_GEN Security Audit Data Generation is included in the PP/ST:

• There are no auditable events foreseen.

FCS_CKM_EXT.4 Cryptographic Key Material Destruction

Hierarchical to: No other components.

Dependencies: [FCS_CKM.1(a) Cryptographic Key Generation (for

asymmetric keys), or

FCS_CKM.1(b) Cryptographic key generation

(Symmetric Keys)],

FCS_CKM.4 Cryptographic key destruction

FCS_CKM_EXT.4.1 The TSF shall destroy all plaintext secret and private cryptographic keys and cryptographic critical security parameters when no longer needed.

Rationale:

Cryptographic Key Material Destruction is to ensure the keys and key materials that are no longer needed are destroyed by using an approved method, and the Common Criteria does not provide a suitable SFR for the Cryptographic Key Material Destruction.

This extended component protects the cryptographic key and key materials against exposure, and it is therefore placed in the FCS class with a single component.

FCS_HTTPS_EXT Extended: HTTPS selected

Family Behavior:

Components in this family define requirements for protecting remote management sessions between the TOE and a Security Administrator. This family describes how HTTPS will be implemented. This is a new family defined for the FCS Class.

Component leveling:



FCS_HTTPS_EXT.1 HTTPS selected, requires that HTTPS be implemented according to RFC 2818 and supports TLS.

Management:

The following actions could be considered for the management functions in FMT:

• There are no management actions foreseen.

Audit:

The following actions should be auditable if FAU_GEN Security Audit Data Generation is included in the PP/ST:

• Failure of HTTPS session establishment

FCS_HTTPS_EXT.1 HTTPS selected

Hierarchical to:

Dependencies:

No other components.

No dependencies.

FCS_HTTPS_EXT.1.1 The TSF shall implement the HTTPS protocol that complies with RFC 2818.

FCS_HTTPS_EXT.1.2 The TSF shall implement HTTPS using TLS as specified in FCS_HTTPS_EXT.1.

Rationale:

HTTPS is one of the secure communication protocols, and the Common Criteria does not provide a suitable SFR for the communication protocols using cryptographic algorithms.

This extended component protects the communication data using cryptographic algorithms, and it is therefore placed in the FCS class with a single component.

FCS_KYC_EXT Extended: Cryptographic Operation (Key Chaining)

Family Behavior:

This family provides the specification to be used for using multiple layers of encryption keys to ultimately secure the protected data encrypted on the storage.

Component leveling:



FCS_KYC_EXT.1 Key Chaining, requires the TSF to maintain a key chain and specifies the characteristics of that chain.

Management:

The following actions could be considered for the management functions in FMT:

• There are no management actions foreseen.

Audit:

The following actions should be auditable if FAU_GEN Security Audit Data Generation is included in the PP/ST:

• There are no auditable events foreseen.

FCS_KYC_EXT.1 Key Chaining

Hierarchical to: No other components.

Dependencies: [FCS_COP.1(e) Cryptographic operation (Key

Wrapping),

FCS_SMC_EXT.1 Extended: Submask Combining,

FCS_COP.1(i) Cryptographic operation (Key Transport), FCS_KDF_EXT.1 Cryptographic Operation

(Key Derivation), and/or

FCS_COP.1(f) Cryptographic operation (Key

Encryption)].

FCS_KYC_EXT.1.1 The TSF shall maintain a key chain of: [selection: one, using a submask as the BEV or DEK; intermediate keys originating from one or more submask(s) to the BEV or DEK using the following method(s): [selection: key wrapping as specified in FCS_COP.1(e), key combining as specified in FCS_SMC_EXT.1, key encryption as specified in FCS_COP.1(f), key derivation as specified in FCS_KDF_EXT.1, key transport as specified in FCS_COP.1(i)]] while maintaining an effective strength of [selection: 128-bit and 256-bit].

Rationale:

Key Chaining ensures that the TSF maintains the key chain, and also specifies the characteristics of that chain. However, the Common Criteria does not provide a suitable SFR for the management of multiple layers of encryption key to protect encrypted data.

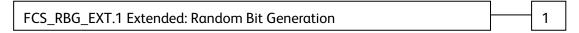
This extended component protects the TSF data using cryptographic algorithms, and it is therefore placed in the FCS class with a single component.

FCS_RBG_EXT Extended: Cryptographic Operation (Random Bit Generation)

Family Behavior:

This family defines requirements for random bit generation to ensure that it is performed in accordance with selected standards and seeded by an entropy source.

Component leveling:



FCS_RBG_EXT.1 Random Bit Generation requires random bit generation to be performed in accordance with selected standards and seeded by an entropy source.

Management:

The following actions could be considered for the management functions in FMT:

• There are no management actions foreseen.

Audit:

The following actions should be auditable if FAU_GEN Security Audit Data Generation is included in the PP/ST:

There are no auditable events foreseen.

FCS_RBG_EXT.1 Random Bit Generation

Hierarchical to:

Dependencies:

No other components.

No dependencies.

FCS_RBG_EXT.1.1 The TSF shall perform all deterministic random bit generation services in accordance with [selection: ISO/IEC 18031:2011, NIST SP 800-90A] using [selection: Hash_DRBG (any), HMAC_DRBG (any), CTR_DRBG (AES)].

FCS_RBG_EXT.1.2 The deterministic RBG shall be seeded by an entropy source that accumulates entropy from [selection: [assignment: number of software-based sources] software-based noise source(s), [assignment: number of hardware-based sources] hardware-based noise source(s)] with a minimum of [selection: 128 bits, 256 bits] of entropy at least equal to the greatest security strength, according to ISO/IEC 18031:2011 Table C.1 "Security strength table for hash functions", of the keys and hashes that it will generate.

Rationale:

Random bits/number will be used by the SFRs for key generation and destruction, and the Common Criteria does not provide a suitable SFR for the random bit generation.

This extended component ensures the strength of encryption keys, and it is therefore placed in the FCS class with a single component.

FCS_TLS_EXT Extended: TLS selected

Family Behavior:

This family addresses the ability for a server and/or a client to use TLS to protect data between a client and the server using the TLS protocol.

Component leveling:



FCS_TLS_EXT.1 TLS selected, requires the TLS protocol implemented as specified.

Management:

The following actions could be considered for the management functions in FMT:

• There are no management actions foreseen.

Audit:

The following actions should be auditable if FAU_GEN Security Audit Data Generation is included in the PP/ST:

Failure of TLS session establishment

FCS_TLS_EXT.1 Extended: TLS selected

Hierarchical to:	No other components.
Dependencies:	FCS_CKM.1(a) Cryptographic Key Generation (for
asymmetric keys)	
	FCS_COP.1(a) Cryptographic Operation (Symmetric
encryption/decryption)	
	FCS_COP.1(b) Cryptographic Operation (for signature
generation/verification)	
	FCS_COP.1(c) Cryptographic Operation (Hash
Algorithm)	
	FCS_COP.1(g) Cryptographic Operation (for keyed-
hash message authentication)	

FCS_TLS_EXT.1.1 The TSF shall implement one or more of the following protocols [selection: *TLS 1.0* (*RFC 2246*), *TLS 1.1* (*RFC 4346*), *TLS 1.2* (*RFC 5246*)] supporting the following cipher suites:

Mandatory cipher suites:

TLS_RSA_WITH_AES_128_CBC_SHA

(Random Bit Generation)

Optional cipher suites:

FCS_RBG_EXT.1 Extended: Cryptographic Operation

[selection:

None

TLS RSA WITH AES 256 CBC SHA TLS_DHE_RSA_WITH_AES_128_CBC_SHA TLS_DHE_RSA_WITH_AES_256_CBC_SHA TLS RSA WITH AES 128 CBC SHA256 TLS RSA WITH AES 256 CBC SHA256 TLS DHE RSA WITH AES 128 CBC SHA256 TLS_DHE_RSA_WITH_AES_256_CBC_ SHA256 TLS_ECDHE_RSA_WITH_AES_128_CBC_SHA TLS_ECDHE_RSA_WITH_AES_256_CBC_SHA TLS ECDHE ECDSA WITH AES 128 CBC SHA TLS_ECDHE_ECDSA_WITH_AES_256_CBC_SHA TLS_ECDHE_RSA_WITH_AES_128_CBC_SHA256 TLS_ECDHE_RSA_WITH_AES_256_CBC_SHA384 TLS_ECDHE_RSA_WITH_AES_128_GCM_SHA256 TLS_ECDHE_RSA_WITH_AES_256_GCM_SHA384 TLS_ECDHE_ECDSA_WITH_AES_128_GCM_SHA256 TLS_ECDHE_ECDSA_WITH_AES_256_GCM_SHA384 TLS_ECDHE_ECDSA_WITH_AES_128_CBC_SHA256 TLS_ECDHE_ECDSA_WITH_AES_256_CBC_SHA384

Rationale:

1.

TLS is one of the secure communication protocols, and the Common Criteria does not provide a suitable SFR for the communication protocols using cryptographic algorithms.

This extended component protects the communication data using cryptographic algorithms, and it is therefore placed in the FCS class with a single component.

5.1.3. Class FDP: User Data Protection

FDP_DSK_EXT Extended: Protection of Data on Disk

Family Behavior:

This family is to mandate the encryption of all protected data written to the storage.

Component leveling:



FDP_DSK_EXT.1 Extended: Protection of Data on Disk, requires the TSF to encrypt all the Confidential TSF and User Data stored on the Field-Replaceable Nonvolatile Storage Devices in order to avoid storing these data in plaintext on the devices.

Management:

The following actions could be considered for the management functions in FMT:

• There are no management actions foreseen.

Audit:

The following actions should be auditable if FAU_GEN Security Audit Data Generation is included in the PP/ST:

• There are no auditable events foreseen.

FDP_DSK_EXT.1 Protection of Data on Disk

Hierarchical to: No other components.

Dependencies: FCS_COP.1(d) Cryptographic operation (AES Data

Encryption/Decryption)

FDP_DSK_EXT.1.1 The TSF shall [selection: perform encryption in accordance with FCS_COP.1(d), use a self-encrypting Field-Replaceable Nonvolatile Storage Device that is separately CC certified to conform to the FDE EE cPP] such that any Field- Replaceable Nonvolatile Storage Device contains no plaintext User Document Data and no plaintext confidential TSF Data.

FDP_DSK_EXT.1.2 The TSF shall encrypt all protected data without user intervention.

Rationale:

Extended: Protection of Data on Disk is to specify that encryption of any confidential data without user intervention, and the Common Criteria does not provide a suitable SFR for the Protection of Data on Disk. This extended component protects the Data on Disk, and it is therefore placed in the FDP class with a single component.

FDP_FXS_EXT Extended: Fax Separation

Family Behavior:

This family addresses the requirements for separation between PSTN fax line and the LAN to which TOE is connected.

Component leveling:



FDP_FXS_EXT.1 Fax Separation, requires the fax interface cannot be used to create a network bridge between a PSTN and the LAN to which TOE is connected.

Management:

The following actions could be considered for the management functions in FMT:

• There are no management actions foreseen.

Audit:

The following actions should be auditable if FAU_GEN Security Audit Data Generation is included in the PP/ST:

• There are no auditable events foreseen.

FDP_FXS_EXT.1 Fax separation

Hierarchical to: No other components.

Dependencies: No dependencies.

FDP_FXS_EXT.1.1 The TSF shall prohibit communication via the fax interface, except transmitting or receiving User Data using fax protocols.

Rationale:

Fax Separation is to protect a LAN against attack from PSTN line, and the Common Criteria does not provide a suitable SFR for the Protection of TSF or User Data.

This extended component protects the TSF Data or User Data, and it is therefore placed in the FDP class with a single component.

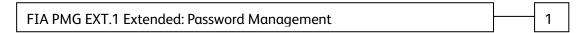
5.1.4. Class FIA: Identification and Authentication

FIA_PMG_EXT Extended: Password Management

Family Behavior:

This family defines requirements for the attributes of passwords used by administrative users to ensure that strong passwords and passphrases can be chosen and maintained.

Component leveling:



FIA_PMG_EXT.1 Password management requires the TSF to support passwords with varying composition requirements, minimum lengths, maximum lifetime, and similarity constraints.

Management:

The following actions could be considered for the management functions in FMT:

• There are no management actions foreseen.

Audit:

The following actions should be auditable if FAU_GEN Security Audit Data Generation is included in the PP/ST:

• There are no auditable events foreseen.

FIA_PMG_EXT.1 Password management

Hierarchical to:

Dependencies:

No other components.

No dependencies.

FIA_PMG _EXT.1.1 The TSF shall provide the following password management capabilities for User passwords:

Passwords shall be able to be composed of any combination of upper and lower case letters, numbers, and the following special characters: [selection: "!", "@", "#", "\$", "%", "%", "%", "%", "%", "", "(", ")", [assignment: other characters]]:

Minimum password length shall be settable by an Administrator, and have the capability to require passwords of 15 characters or greater.

Rationale:

Password Management is to ensure the strong authentication between the endpoints of communication, and the Common Criteria does not provide a suitable SFR for the Password Management.

This extended component protects the TOE by means of password management, and it is therefore placed in the FIA class with a single component.

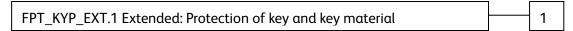
5.1.5. Class FPT: Protection of the TSF

FPT_KYP_EXT Extended: Protection of Key and Key Material

Family Behavior:

This family addresses the requirements for keys and key materials to be protected if and when written to nonvolatile storage.

Component leveling:



FPT_KYP_EXT.1 Extended: Protection of key and key material, requires the TSF to ensure that no plaintext key or key materials are written to nonvolatile storage.

Management:

The following actions could be considered for the management functions in FMT:

• There are no management actions foreseen.

Audit:

The following actions should be auditable if FAU_GEN Security Audit Data Generation is included in the PP/ST:

• There are no auditable events foreseen.

FPT_KYP_EXT.1 Protection of Key and Key Material

Hierarchical to: No other components.

Dependencies:

No dependencies.

FPT_KYP_EXT.1.1 The TSF shall not store plaintext keys that are part of the keychain specified by FCS_KYC_EXT.1 in any Field-Replaceable Nonvolatile Storage Device, and not store any such plaintext key on a device that uses the key for its encryption.

Rationale:

Protection of Key and Key Material is to ensure that no plaintext key or key material are written to nonvolatile storage, and the Common Criteria does not provide a suitable SFR for the protection of key and key material.

This extended component protects the TSF data, and it is therefore placed in the FPT class with a single component.

FPT_SKP_EXT Extended: Protection of TSF Data

Family Behavior:

This family addresses the requirements for managing and protecting the TSF data, such as cryptographic keys. This is a new family modelled as the FPT Class.

Component leveling:



FPT_SKP_EXT.1 Protection of TSF Data (for reading all symmetric keys), requires preventing symmetric keys from being read by any user or subject. It is the only component of this family.

Management:

The following actions could be considered for the management functions in FMT:

• There are no management actions foreseen.

Audit:

The following actions should be auditable if FAU_GEN Security Audit Data Generation is included in the PP/ST:

• There are no auditable events foreseen.

FPT_SKP_EXT.1 Protection of TSF Data

Hierarchical to: No other components.

Dependencies: No dependencies.

FPT SKP EXT.1.1 The TSF shall prevent reading of all pre-shared keys, symmetric keys, and private keys.

Rationale:

Protection of TSF Data is to ensure the pre-shared keys, symmetric keys and private keys are protected securely, and the Common Criteria does not provide a suitable SFR for the protection of such TSF data.

This extended component protects the TOE by means of strong authentication using Pre- shared Key, and it is therefore placed in the FPT class with a single component.

FPT_TST_EXT Extended: TSF testing

Family Behavior:

This family addresses the requirements for self-testing the TSF for selected correct operation.

Component leveling:



FPT_TST_EXT.1 TSF testing requires a suite of self-testing to be run during initial start-up in order to demonstrate correct operation of the TSF.

Management:

The following actions could be considered for the management functions in FMT:

• There are no management actions foreseen.

Audit:

The following actions should be auditable if FAU_GEN Security Audit Data Generation is included in the PP/ST:

• There are no auditable events foreseen.

FPT_TST_EXT.1 TSF testing

Hierarchical to: No other components.

Dependencies: No dependencies.

FPT_TST_EXT.1.1 The TSF shall run a suite of self-tests during initial start-up (and power on) to demonstrate the correct operation of the TSF.

Rationale:

TSF testing is to ensure the TSF can be operated correctly, and the Common Criteria does not provide a suitable SFR for the TSF testing. There is no SFR defined for TSF testing.

This extended component protects the TOE, and it is therefore placed in the FPT class with a single component.

FPT_TUD_EXT Extended: Trusted Update

Family Behavior:

This family defines requirements for the TSF to ensure that only administrators can update the TOE firmware/software, and that such firmware/software is authentic.

Component leveling:

FPT_TUD_EXT.1 Extended: Trusted Update 1

FPT_TUD_EXT.1 Trusted Update, ensures authenticity and access control for updates.

Management:

The following actions could be considered for the management functions in FMT:

There are no management actions foreseen.

Audit:

The following actions should be auditable if FAU_GEN Security Audit Data Generation is included in the PP/ST:

• There are no auditable events foreseen.

FPT_TUD_EXT.1 Trusted Update

Hierarchical to: No other components.

Dependencies: [FCS_COP.1(b) Cryptographic Operation (for signature

generation/verification), or

FCS_COP.1(c) Cryptographic operation (Hash

Algorithm)].

FPT_TUD_EXT.1.1 The TSF shall provide authorized administrators the ability to query the current version of the TOE firmware/software.

FPT_TUD_EXT.1.2 The TSF shall provide authorized administrators the ability to initiate updates to TOE firmware/software.

FPT_TUD_EXT.1.3 The TSF shall provide a means to verify firmware/software updates to the TOE using a digital signature mechanism and [selection: *published hash, no other functions*] prior to installing those updates.

Rationale:

Firmware/software is a form of TSF Data, and the Common Criteria does not provide a suitable SFR for the management of firmware/software. In particular, there is no SFR defined for importing TSF Data. This extended component protects the TOE, and it is therefore placed in the FPT class with a single component.

6. SECURITY REQUIREMENTS

This chapter describes the security functional requirements, security assurance requirements, and security requirement rational.

6.1. Notation

Bold typeface indicates the portion of an SFR that has been completed or refined in HCD-PP, relative to the original SFR definition in Common Criteria Part 2 or to its Extended Component Definition.

Bold italic typeface indicates the portion of an SFR that has been partially completed or refined in HCD-PP. It also must be selected and/or completed in this ST.

<u>Underlined bold italic</u> typeface in parentheses that follows <u>underlined bold</u> typeface indicates the portion of an SFR that has been partially completed in HCD-PP and refined in this ST.

Italic typeface indicates the text within an SFR that must be selected and/or completed in this ST.

Gray italic typeface indicates the text within an SFR that has not been selected in this ST.

Underlined italic typeface indicates the text within an SFR that has been assigned in this ST.

The definition of SFR components followed by (a), (b)... is as described in the PP. SFR components followed by (a1), (a2)... represent required iterations of iterations.

6.2. Security Functional Requirements

Security functional requirements provided by the TOE are described below.

6.2.1. Class FAU: Security Audit

FAU GEN.1	Audit data generation
TAU GEN. I	Audit data delleidtion

(for O.AUDIT)

Hierarchical to: No other components.

Dependencies: FPT_STM.1 Reliable time stamps

FAU_GEN.1.1 The TSF shall be able to generate an audit record of the

following auditable events:

a) Start-up and shutdown of the audit functions;

b) All auditable events for the **not specified** level of audit; and

c) **All auditable events specified in Table 11**, [assignment: <u>no</u>

other auditable events].

FAU_GEN.1.2 The TSF shall record within each audit record at least the

following information:

a) Date and time of the event, type of event, subject identity (if applicable), and the outcome (success or failure) of the event;

and

b) For each audit event type, based on the auditable event definitions of the functional components included in the PP/ST, additional information specified in Table 11, [assignment: <u>no</u> other relevant information].

Table 11 Auditable Events

Auditable Events	Relevant SFR	Additional Information
Job completion	FDP_ACF.1	Type of job
Unsuccessful User authentication	FIA_UAU.1	None
Unsuccessful User identification	FIA_UID.1	None
Use of management functions	FMT_SMF.1	None
Modification to the group of Users that are part of a role	FMT_SMR.1	None
Changes to the time	FPT_STM.1	None
Failure to establish session	FTP_ITC.1,	Reason for
	FTP_TRP.1(α), FTP_TRP.1(b)	failure

FAU_GEN.2 User identity association

(for O.AUDIT)

Hierarchical to: No other components.

Dependencies: FAU_GEN.1 Audit data generation

FIA_UID.1 Timing of identification

FAU_GEN.2.1 For audit events resulting from actions of identified users, the

TSF shall be able to associate each auditable event with the

identity of the user that caused the event.

FAU_STG_EXT.1 Extended: External Audit Trail Storage

(for O.AUDIT)

Hierarchical to: No other components.

Dependencies: FAU_GEN.1 Audit data generation,

FTP_ITC.1 Inter-TSF trusted channel.

FAU_STG_EXT.1.1 The TSF shall be able to transmit the generated audit data to

an External IT Entity using a trusted channel according to

FTP_ITC.1.

6.2.2. Class FCS: Cryptographic Support

FCS_CKM.1(a) Cryptographic Key Generation (for asymmetric keys)

(for O.COMMS_PROTECTION)

Hierarchical to: No other components.

Dependencies: [FCS_COP.1(b) Cryptographic Operation (for signature

generation/verification), or

FCS_COP.1(i) Cryptographic operation (Key Transport)]
FCS_CKM_EXT.4 Extended: Cryptographic Key Material

Destruction

FCS_CKM.1.1(a) Refinement: The TSF shall generate **asymmetric** cryptographic

keys used for key establishment in accordance with

[selection:

• NIST Special Publication 800-56A, "Recommendation for

Pair-Wise Key Establishment Schemes Using Discrete

Logarithm Cryptography" for finite field-based key

establishment schemes;

• NIST Special Publication 800-56A, "Recommendation for

Pair-Wise Key Establishment Schemes Using Discrete

Logarithm Cryptography" for elliptic curve-based key

256, P-384 and [selection: P-521, no other curves] (as

establishment schemes and implementing "NIST curves" P-

defined in FIPS PUB 186-4, "Digital Signature Standard")

• NIST Special Publication 800-56B, "Recommendation for

Pair-Wise Key Establishment Schemes Using Integer

Factorization Cryptography" for RSA-based key

establishment schemes

] and specified cryptographic key sizes equivalent to, or

greater than, a symmetric key strength of 112 bits.

FCS_CKM.1(b) Cryptographic key generation (Symmetric Keys)

(for O.COMMS_PROTECTION, O.STORAGE_ENCRYPTION)

Hierarchical to: No other components.

Dependencies: [FCS_COP.1(a) Cryptographic Operation (Symmetric

encryption/decryption), or

FCS_COP.1(d) Cryptographic Operation (AES Data

Encryption/Decryption), or

FCS_COP.1(e) Cryptographic Operation (Key Wrapping), or

FCS_COP.1(f) Cryptographic operation (Key Encryption), or

FCS_COP.1(g) Cryptographic Operation (for keyed-hash message authentication), or

FCS_COP.1(h) Cryptographic Operation (for keyed-hash message authentication)]

FCS_CKM_EXT.4 Extended: Cryptographic Key Material

Destruction

FCS RBG EXT.1 Extended: Cryptographic Operation (Random

Bit Generation)

FCS_CKM.1.1(b) Refinement: The TSF shall generate symmetric cryptographic

> keys using a Random Bit Generator as specified in FCS_RBG_EXT.1 and specified cryptographic key sizes [selection: 128-bit, 256-bit] that meet the following: No

Standard.

Cryptographic key destruction FCS CKM.4

(for O.COMMS_PROTECTION, O.STORAGE_ENCRYPTION,

O.PURGE_DATA)

Hierarchical to: No other components.

Dependencies: [FCS_CKM.1(a) Cryptographic Key Generation (for asymmetric

keys), or

FCS_CKM.1(b) Cryptographic key generation (Symmetric Keys)]

FCS_CKM.4.1 Refinement: The TSF shall destroy cryptographic keys in

accordance with a specified cryptographic key destruction

method [selection:

For volatile memory, the destruction shall be executed by [selection: powering off a device, [assignment: other

mechanism that ensures keys are destroyed]].

For nonvolatile storage, the destruction shall be executed by a [selection: single, three or more times] overwrite of key data storage location consisting of [selection: a pseudo random pattern using the TSF's RBG (as specified in FCS_RBG_EXT.1), a static pattern], followed by a [selection: read-verify, none]. If read-verification of the overwritten data fails, the process shall be repeated again;

] that meets the following: [selection: NIST SP800-88, no

FCS_CKM_EXT.4 Cryptographic Key Material Destruction

(for O.COMMS_PROTECTION, O.STORAGE_ENCRYPTION,

O.PURGE DATA)

Hierarchical to: No other components.

Dependencies: [FCS_CKM.1(a) Cryptographic Key Generation (for asymmetric

keys), or

FCS_CKM.1(b) Cryptographic key generation (Symmetric

Keys)],

FCS_CKM.4 Cryptographic key destruction

FCS_CKM_EXT.4.1 The TSF shall destroy all plaintext secret and private

cryptographic keys and cryptographic critical security

parameters when no longer needed.

FCS_COP.1(a) Cryptographic Operation (Symmetric encryption/decryption)

(for O.COMMS_PROTECTION)

Hierarchical to: No other components.

Dependencies: FCS_CKM.1(b) Cryptographic key generation (Symmetric Keys)

FCS_CKM_EXT.4 Extended: Cryptographic Key Material

Destruction

FCS_COP.1.1(a) Refinement: The TSF shall perform **encryption and decryption**

in accordance with a specified cryptographic algorithm **AES operating in [assignment:** <u>CBC, GCM</u>] and cryptographic key

sizes 128-bits and 256-bits that meets the following: FIPS PUB 197, "Advanced Encryption Standard (AES)"

[Selection: NIST SP 800-38A, NIST SP 800-38B, NIST SP 800-

38C, **NIST SP 800-38D**]

FCS_COP.1(b1) Cryptographic Operation (for signature

generation/verification)

(for O.UPDATE VERIFICATION)

Hierarchical to: No other components.

Dependencies: FCS_CKM.1(a) Cryptographic Key Generation (for asymmetric

keys)

FCS_CKM_EXT.4 Extended: Cryptographic Key Material

Destruction

FCS_COP.1.1(b1) Refinement: The TSF shall perform **cryptographic signature**

services in accordance with a [selection:

-Digital Signature Algorithm (DSA) with key sizes (modulus) of [assignment: 2048 bits or greater],

RSA Digital Signature Algorithm (rDSA) with key sizes (modulus) of [assignment: 2048 bits or greater], or

-Elliptic Curve Digital Signature Algorithm (ECDSA) with key sizes of [assignment: 256 bits or greater]]

that meets the following [selection:

Case: Digital Signature Algorithm FIPS PUB 186-4, "Digital Signature Standard"

Case: RSA Digital Signature Algorithm FIPS PUB 186-4, "Digital Signature Standard"

Case: Elliptic Curve Digital Signature Algorithm FIPS PUB 186-4, "Digital Signature Standard"

The TSF shall implement "NIST curves" P-256, P384 and [selection: P521, no other curves] (as defined in FIPS PUB 186-4, "Digital Signature Standard").

1.

FCS_COP.1(b2)

Cryptographic Operation (for signature generation/verification)
(for O.COMMS_PROTECTION)

Hierarchical to:

No other components.

Dependencies:

FCS_CKM.1(a) Cryptographic Key Generation (for asymmetric

kevs)

FCS_CKM_EXT.4 Extended: Cryptographic Key Material

Destruction

FCS COP.1.1(b2)

Refinement: The TSF shall perform **cryptographic signature services** in accordance with a [**selection**:

-Digital Signature Algorithm (DSA) with key sizes (modulus) of [assignment: 2048 bits or greater],

RSA Digital Signature Algorithm (rDSA) with key sizes (modulus) of [assignment: 2048 bits, 3072 bits], or -Elliptic Curve Digital Signature Algorithm (ECDSA) with key sizes of [assignment: 256 bits, 384bits, 521bits]] that meets the following [selection:

Case: Digital Signature Algorithm FIPS PUB 186-4, "Digital Signature Standard"

Case: RSA Digital Signature Algorithm FIPS PUB 186-4, "Digital Signature Standard"

Case: Elliptic Curve Digital Signature Algorithm FIPS PUB 186-4, "Digital Signature Standard" The TSF shall implement "NIST curves" P-256, P384 and [selection: P521, no other curves] (as defined in FIPS PUB 186-4, "Digital Signature Standard").

].

FCS_COP.1(c1) Cryptographic operation (Hash Algorithm)

(selected in FPT_TUD_EXT.1.3, or with FCS_SNI_EXT.1.1)

Hierarchical to: No other components.

Dependencies: No dependencies.

FCS_COP.1.1(c1) Refinement: The TSF shall perform **cryptographic hashing**

services in accordance with [selection: SHA-1, SHA-256, SHA-384, SHA-512] that meet the following: [ISO/IEC 10118-

3:2004].

FCS_COP.1(c2) Cryptographic operation (Hash Algorithm)

(for O.COMMS_PROTECTION)

Hierarchical to: No other components.

Dependencies: No dependencies.

FCS_COP.1.1(c2) Refinement: The TSF shall perform **cryptographic hashing**

services in accordance with [selection: SHA-1, SHA-256, SHA-384, SHA-512] that meet the following: [ISO/IEC 10118-

3:2004].

FCS_COP.1(d) Cryptographic operation (AES Data Encryption)

(for O. STORAGE_ENCRYPTION)

Hierarchical to: No other components.

Dependencies: FCS_CKM.1(b) Cryptographic key generation (Symmetric Keys)]

FCS_CKM_EXT.4 Extended: Cryptographic Key Material

Destruction

FCS_COP.1.1(d) The TSF shall perform data encryption and decryption in

accordance with a specified cryptographic algorithm AES used in [selection: CBC, GCM, XTS] mode and cryptographic key sizes [selection: 128 bits, 256 bits] that meet the following: AES as specified in ISO/IEC 18033-3, [selection: CBC as specified in ISO/IEC 10116, GCM as specified in ISO/IEC

19772, and XTS as specified in IEEE1619].

FCS_COP.1(f) Cryptographic operation (Key Encryption)

(selected from FCS_KYC_EXT.1.1)

Hierarchical to: No other components.

Dependencies: FCS_CKM.1(b) Cryptographic key generation (Symmetric Keys)

FCS CKM EXT.4 Extended: Cryptographic Key Material

Destruction

FCS_COP.1.1(f) Refinement: The TSF shall perform **key encryption and**

decryption in accordance with a specified cryptographic algorithm AES used in [[selection: CBC, GCM] mode] and cryptographic key sizes [selection: 128 bits, 256 bits] that meet the following: [AES as specified in ISO /IEC 18033-3, [selection: CBC as specified in ISO/IEC 10116, GCM as

specified in ISO/IEC 19772].

FCS_COP.1(g) Cryptographic Operation (for keyed-hash message

authentication)

(selected with FCS_IPSEC_EXT.1.4)

Hierarchical to: No other components.

Dependencies: FCS_CKM.1(b) Cryptographic key generation (Symmetric Keys)

FCS_CKM_EXT.4 Extended: Cryptographic Key Material

Destruction

FCS_COP.1.1(g) Refinement: The TSF shall perform **keyed-hash message**

authentication in accordance with a specified cryptographic algorithm HMAC-[selection: SHA-1, SHA-224, SHA-256, SHA-384, SHA-512], key size [assignment: 160, 256, 384], and message digest sizes [selection: 160, 224, 256, 384, 512] bits that meet the following: FIPS PUB 198-1, "The Keyed-Hash

Message Authentication Code, and FIPS PUB 180-3, "Secure

Hash Standard."

FCS_HTTPS_EXT.1 HTTPS selected

(selected in FTP_ITC.1.1, FTP_TRP.1.1)

Hierarchical to: No other components.

Dependencies: FCS_TLS_EXT.1 Extended: TLS selected

FCS_HTTPS_EXT.1.1 The TSF shall implement the HTTPS protocol that complies

with RFC 2818.

FCS_HTTPS_EXT.1.2 The TSF shall implement HTTPS using TLS as specified in

FCS TLS EXT.1.

FCS_KYC_EXT.1 Key Chaining

(for O.STORAGE_ENCRYPTION)

Hierarchical to: No other components.

Dependencies: [FCS_COP.1(e) Cryptographic operation (Key Wrapping), or

FCS_SMC_EXT.1 Extended: Submask Combining, or

FCS_COP.1(f) Cryptographic operation (Key Encryption), or FCS_KDF_EXT.1 Cryptographic Operation (Key Derivation),

and/or

FCS_COP.1(i) Cryptographic operation (Key Transport)]

FCS_KYC_EXT.1.1 The TSF shall maintain a key chain of: [selection: one, using a

submask as the BEV or DEK; intermediate keys originating from one or more submask(s) to the BEV or DEK using the following

method(s): [selection: key wrapping as specified in

FCS_COP.1(e), key combining as specified in FCS_SMC_EXT.1,

key encryption as specified in FCS_COP.1(f), key derivation as specified in FCS_KDF_EXT.1, key transport as specified in FCS_COP.1(i)]] while maintaining an effective strength of

[selection: 128 bits, 256 bits].

FCS_RBG_EXT.1 Cryptographic Operation (Random Bit Generation)

(for O.STORAGE_ENCRYPTION and O.COMMS_PROTECTION)

Hierarchical to: No other components.

Dependencies: No dependencies.

FCS_RBG_EXT.1.1 The TSF shall perform all deterministic random bit generation

services in accordance with [selection: ISO/IEC 18031:2011,

NIST SP 800-90A] using [selection: Hash_DRBG (any),

HMAC DRBG (any), CTR DRBG (AES)].

FCS_RBG_EXT.1.2 The deterministic RBG shall be seeded by at least one entropy

source that accumulates entropy from [selection:

[assignment:1] software-based noise source(s), [assignment: number of hardware-based sources] hardware-based noise

source(s)] with a minimum of [selection: 128 bits, 256 bits] of

entropy at least equal to the greatest security strength,

according to ISO/IEC18031:2011 Table C.1 "Security Strength

Table for Hash Functions", of the keys and hashes that it will generate.

FCS_TLS_EXT.1 TLS selected

(selected in FTP_ITC.1.1, FTP_TRP.1.1)

Hierarchical to: No other components.

Dependencies: FCS_CKM.1(a) Cryptographic Key Generation (for asymmetric

keys)

FCS_COP.1(a) Cryptographic Operation (Symmetric

encryption/decryption)

FCS_COP.1(b) Cryptographic Operation (for signature

generation/verification)

FCS_COP.1(c) Cryptographic Operation (Hash Algorithm) FCS_COP.1(g) Cryptographic Operation (for keyed-hash

message authentication)

FCS_RBG_EXT.1 Extended: Cryptographic Operation (Random

Bit Generation)

FCS_TLS_EXT.1.1 The TSF shall implement one or more of the following

protocols [selection: TLS 1.0 (RFC 2246), TLS 1.1 (RFC 4346),

TLS 1.2 (RFC 5246)] supporting the following cipher suites:

Mandatory Ciphersuites:

TLS_RSA_WITH_AES_128_CBC_SHA

Optional Ciphersuites:

[selection:

None

TLS_RSA_WITH_AES_256_CBC_SHA

TLS_DHE_RSA_WITH_AES_128_CBC_SHA TLS_DHE_RSA_WITH_AES_256_CBC_SHA

TLS_RSA_WITH_AES_128_CBC_SHA256

TLS_RSA_WITH_AES_256_CBC_ SHA256

TLS_DHE_RSA_WITH_AES_128_CBC_ SHA256 TLS_DHE_RSA_WITH_AES_256_CBC_ SHA256

TLS_ECDHE_RSA_WITH_AES_128_CBC_SHA

TLS_ECDHE_RSA_WITH_AES_256_CBC_SHA

TLS ECDHE ECDSA WITH AES 128 CBC SHA

TLS_ECDHE_ECDSA_WITH_AES_256_CBC_SHA

TLS_ECDHE_RSA_WITH_AES_128_CBC_SHA256

TLS_ECDHE_RSA_WITH_AES_256_CBC_SHA384

TLS_ECDHE_RSA_WITH_AES_128_GCM_SHA256

TLS_ECDHE_RSA_WITH_AES_256_GCM_SHA384
TLS_ECDHE_ECDSA_WITH_AES_128_GCM_SHA256
TLS_ECDHE_ECDSA_WITH_AES_256_GCM_SHA384
TLS_ECDHE_ECDSA_WITH_AES_128_CBC_SHA256
TLS_ECDHE_ECDSA_WITH_AES_256_CBC_SHA384
1.

6.2.3. Class FDP: User Data Protection

FDP_ACC.1 Subset access control

(for O.ACCESS_CONTROL and O.USER_AUTHORIZATION)

Hierarchical to: No other components.

Dependencies: FDP_ACF.1 Security attribute-based access control

FDP ACC.1.1 Refinement: The TSF shall enforce the **User Data Access Control**

SFP on subjects, objects, and operations among subjects and

objects specified in Table 12 and Table 13.

FDP_ACF.1 Security attribute-based access control

(for O.ACCESS_CONTROL and O.USER_AUTHORIZATION)

Hierarchical to: No other components.

Dependencies: FDP_ACC.1 Subset access control

FMT_MSA.3 Static attribute initialization

FDP ACF.1.1 Refinement: The TSF shall enforce the **User Data Access**

Control SFP to objects based on the following: subjects, objects,

and attributes specified in Table 12 and Table 13.

FDP_ACF.1.2 Refinement: The TSF shall enforce the following rules to

determine if an operation among controlled subjects and controlled objects is allowed: *rules governing access among controlled subjects and controlled objects using controlled operations on controlled objects specified in Table 12 and*

Table 13.

FDP_ACF.1.3 Refinement: The TSF shall explicitly authorize access of

subjects to objects based on the following additional rules:

[assignment: <u>none</u>].

FDP_ACF.1.4 Refinement: The TSF shall explicitly deny access of

subjects to objects based on the following additional rules: [assignment: none].

Table 12 D.USER.DOC Access Control SFP

		"Create"	"Read"	"Modify"	"Delete"
		Submit a	View image or	Modify	Delete
	Operation:	document to be	Release	stored	stored
Print		printed	printed output	document	document
	Job owner	(note 1)		denied	
	U.ADMIN			denied	
	U.NORMAL		denied	denied	denied
	Unauthenticated	denied	denied	denied	denied
Scan		Submit a	View scanned	Modify	Delete
	Operation:	document for	image	stored	stored
		scanning	mage	image	image
	Job owner	(note 2)		denied	
	U.ADMIN			denied	
	U.NORMAL		denied	denied	denied
	Unauthenticated	denied	denied	denied	denied
Сору			View scanned		
		Submit a	image or	Modify	Delete
	Operation:	document for	Release	stored	stored
		copying	printed copy	image	image
			output		
	Job owner	(note 2)		denied	
	U.ADMIN			denied	
	U.NORMAL		denied	denied	denied
	Unauthenticated	denied	denied	denied	denied
Fax send		Submit a	View scanned	Modify	Delete
	Operation:	document to	image	stored	stored
		send as a fax	ge	image	image
	Job owner	(note 2)		denied	
	U.ADMIN			denied	
	U.NORMAL		denied	denied	denied
	Unauthenticated	denied	denied	denied	denied
Fax receive			View fax		Delete
		Receive a fax	image or	Modify	image of
	Operation:	and store it	Release	image of	received
	"		printed fax	received fax	fax
			output		•
	Fax owner	(note 3)		denied	
	U.ADMIN	(note 4)		denied	
	U.NORMAL	(note 4)	denied	denied	denied
	Unauthenticated	(note 4)	denied	denied	denied

Storage / Retrieval	Operation:	Store document	Retrieve stored document	Modify stored document	Delete stored document
	Job owner	(note 1)		denied	
	U.ADMIN		(note 5)	denied	(note 5)
	U.NORMAL		denied	denied	denied
	Unauthenticated	denied	denied	denied	denied

Table 13 D.USER.JOB Access Control SFP

		"Create" *	"Read"	"Modify"	"Delete"
	Operations	Croata print ich	View print	Modify print	Cancel
	Operation:	Create print job	queue/log	job	print job
Print	Job owner	(note 1)			
	U.ADMIN				
	U.NORMAL			denied	denied
	Unauthenticated	denied	denied	denied	denied
Scan	Operations	Create scan job	View scan	Modify scan	Cancel scan
	Operation:	Create scan job	status/log	job	job
	Job owner	(note 2)		denied	
	U.ADMIN			denied	
	U.NORMAL			denied	denied
	Unauthenticated	denied	denied	denied	denied
Сору	Operations	Create convict	View copy	Modify copy	Cancel copy
	Operation:	Create copy job	status/log	job	job
	Job owner	(note 2)			
	U.ADMIN				
	U.NORMAL			denied	denied
	Unauthenticated	denied	denied	denied	denied
Fax send	Operation:	Create fax send	View fax job	Modify fax	Cancel fax
	Орегасіон.	job	status/log	send job	send job
	Job owner	(note 2)		denied	
	U.ADMIN			denied	
	U.NORMAL			denied	denied
	Unauthenticated	denied	denied	denied	denied
Fax receive		Create fax receive	View fax	Modify fax	Cancel fax
	Operation:	job	receive	receive job	receive job
		<i>J00</i>	status/log	receive job	receive job
	Fax owner	(note 3)		denied	
	U.ADMIN	(note 4)		denied	
	U.NORMAL	(note 4)		denied	denied
	Unauthenticated	(note 4)	denied	denied	denied

Storage / Retrieval	Operation:	Create storage / retrieval job	View storage / retrieval log	Modify storage / retrieval job	Cancel storage / retrieval job
	Job owner	(note 1)		denied	
	U.ADMIN			denied	
	U.NORMAL			denied	denied
	Unauthenticated	denied	denied	denied	denied

Note 1: Job Owner is identified by a credential or assigned to an authorized User as part of the process of submitting a print or storage Job.

Note 2: Job Owner is assigned to an authorized User as part of the process of initiating a scan, copy, fax send, or retrieval Job.

Note 3: Job Owner of received faxes is assigned by configuration. Ownership of received faxes is assigned to a specific user.

Note 4: PSTN faxes are received from outside of the TOE, they are not initiated by Users of the TOE.

Note 5: Key Operator can operate the DOC/JOB of all users, while SA can operate the DOC/JOB of his/her own only.

FDP_DSK_EXT.1	Protection of Data on Disk
---------------	----------------------------

(for O.STORAGE_ENCRYPTION)

Hierarchical to: No other components.

Dependencies: FCS_COP.1(d) Cryptographic operation (AES Data

Encryption/Decryption).

FDP_DSK_EXT.1.1 The TSF shall [selection: perform encryption in accordance with

FCS_COP.1(d), use a self-encrypting Field-Replaceable

Nonvolatile Storage Device that is separately CC certified to conform to the FDE EE cPP], such that any Field- Replaceable

Nonvolatile Storage Device contains no plaintext User Document Data and no plaintext Confidential TSF Data.

FDP_DSK_EXT.1.2 The TSF shall encrypt all protected data without user

intervention.

FDP_FXS_EXT.1 Fax separation

(for O.FAX_NET_SEPARATION)

Hierarchical to:

Dependencies:

No other components.

No dependencies.

FDP_FXS_EXT.1.1 The TSF shall prohibit communication via the fax interface,

except transmitting or receiving User Data using fax protocols.

FDP_RIP.1(a) Subset residual information protection

(for O.IMAGE_OVERWRITE)

Hierarchical to: No other components.

Dependencies: No dependencies.

FDP_RIP.1.1(a) Refinement: The TSF shall ensure that any previous

information content of a resource is made unavailable **by overwriting** data upon the **deallocation of the resource** from

the following objects: **D.USER.DOC**.

6.2.4. Class FIA: Identification and Authentication

FIA_AFL.1 Authentication failure handling

(for O.USER_I&A)

Hierarchical to: No other components.

Dependencies: FIA_UAU.1 Timing of authentication

FIA_AFL.1.1 The TSF shall detect when [selection: [assignment: 5], an

administrator configurable positive integer within [assignment: range of acceptable values]] unsuccessful authentication attempts occur related to [assignment: <u>User authentication</u>

(with local authentication)].

FIA_AFL.1.2 When the defined number of unsuccessful authentication

attempts has been [selection: met, surpassed], the TSF shall [assignment: <u>Identification and authentication of relevant user</u>

is inhibited until TOE is cycled.].

FIA_ATD.1 User attribute definition

(for O.USER AUTHORIZATION)

Hierarchical to: No other components.

Dependencies: No dependencies.

FIA_ATD.1.1 The TSF shall maintain the following list of security attributes

belonging to individual users: [assignment: User Identifier, User

Role].

FIA_PMG_EXT.1 Password Management

(for O.USER_I&A)

Hierarchical to: No other components.

Dependencies: No dependencies.

FIA_PMG_EXT.1.1 The TSF shall provide the following password management

capabilities for user passwords:

 Minimum password length shall be settable by an Administrator, and have the capability to require

passwords of 15 characters or greater;

FIA_UAU.1 Timing of authentication

(for O.USER_I&A)

Hierarchical to: No other components.

Dependencies: FIA_UID.1 Timing of identification

FIA_UAU.1.1 Refinement: The TSF shall allow [assignment: storing the fax

<u>data received from public telephone line</u>] on behalf of the user to be performed before the user is authenticated.

FIA_UAU.1.2 The TSF shall require each user to be successfully

authenticated before allowing any other TSF-mediated

actions on behalf of that user.

FIA_UAU.7 Protected authentication feedback

(for O.USER_I&A)

Hierarchical to: No other components.

Dependencies: FIA_UAU.1 Timing of authentication

FIA_UAU.7.1 The TSF shall provide only [assignment: <u>Web UI: ●, Local UI:</u>

<u>asterisks</u>] to the user while the authentication is in progress.

FIA_UID.1 Timing of identification

(for O.USER_I&A and O.ADMIN_ROLES)

Hierarchical to: No other components.

Dependencies: No dependencies.

FIA_UID.1.1 Refinement: The TSF shall allow [assignment: <u>storing the fax</u>

data received from public telephone line on behalf of the

user to be performed before the user is identified.

FIA_UID.1.2 The TSF shall require each user to be successfully identified

before allowing any other TSF-mediated actions on behalf

of that user.

FIA_USB.1 User-subject binding

(for O.USER_I&A)

Hierarchical to: No other components.

Dependencies: FIA_ATD.1 User attribute definition

FIA_USB.1.1 The TSF shall associate the following user security attributes

with subjects acting on the behalf of that user: [assignment:

User Identifier, User Role].

FIA_USB.1.2 The TSF shall enforce the following rules on the initial

association of user security attributes with subjects acting

on the behalf of users: [assignment: none].

FIA_USB.1.3 The TSF shall enforce the following rules governing changes

to the user security attributes associated with subjects acting on the behalf of users: [assignment: <u>none</u>].

6.2.5. Class FMT: Security Management

FMT_MOF.1 Management of security functions behavior

(for O.ADMIN_ROLES)

Hierarchical to: No other components.

Dependencies: FMT_SMR.1 Security roles

FMT_SMF.1 Specification of Management Functions

FMT_MOF.1.1 Refinement: The TSF shall restrict the ability to [selection:

determine the behavior of, disable, enable, modify the behavior of] the functions [assignment: <u>List of security</u>

functions in Table 14] to U.ADMIN.

Table 14 List of Security Functions

Function	Operation
<u>User Authentication</u>	<u>enable, disable</u>
Auditing	<u>enable, disable</u>
<u>Trusted communications</u>	enable, disable, modify
	<u>the behavior</u>
Storage Data Encryption	<u>enable, disable</u>
Hard Disk Data cleaning	enable, disable, modify
	<u>the behavior</u>
<u>Firmware update</u>	enable, disable
<u>Self Test</u>	enable, disable

FMT_MSA.1 Management of security attributes

(for O.ACCESS_CONTROL and O.USER_AUTHORIZATION)

Hierarchical to: No other components.

Dependencies: FDP_ACC.1 Subset access control

FMT_SMR.1 Security roles

FMT_SMF.1 Specification of Management Functions

FMT MSA.1.1 Refinement:The TSF shall enforce the **User Data Access**

Control SFP to restrict the ability to [selection:

change_default, query, modify, delete, [assignment:

<u>creation</u>]] the security attributes [assignment: <u>the security</u> <u>attributes listed in Table 15</u>] to [assignment: <u>the roles listed</u>

in Table 15].

Table 15 Security Attributes and Authorized Roles

Security attributes	Operation	Role
<u>User identifier (Key Operator case)</u>	<u>modify</u>	<u>Key Operator</u>
User identifier (General case)	modify,	<u>U.ADMIN</u>
	<u>delete, creation</u>	
<u>User Role (Key Operator case)</u>	query	Key Operator
User Role (General case)	query, modify	<u>U.ADMIN</u>

FMT_MSA.3 Static attribute initialization

(for O.ACCESS_CONTROL and O.USER_AUTHORIZATION)

Hierarchical to: No other components.

Dependencies: FMT_MSA.1 Management of security attributes

FMT_SMR.1 Security roles

FMT_MSA.3.1 Refinement:The TSF shall enforce the **User Data Access**

Control SFP to provide [selection, choose one of: *restrictive*, *permissive*, [assignment: none]] default values for security

attributes that are used to enforce the SFP.

FMT_MSA.3.2 Refinement:The TSF shall allow the [selection: *U.ADMIN*, **no**

role] to specify alternative initial values to override the default values when an object or information is created.

FMT_MTD.1 Management of TSF data

(for O.ACCESS CONTROL)

Hierarchical to: No other components.

Dependencies: FMT_SMR.1 Security roles

FMT_SMF.1 Specification of Management Functions

FMT_MTD.1.1 Refinement: The TSF shall restrict the ability to **perform the**

specified operations on the specified TSF Data to the

roles specified in Table 16.

Table 16 Management of TSF Data

Data	Operation	Authorized Role(s)		
TSF Data owned by U.NORMAL or associated with documents or jobs owned by				
U.NORMAL.				
U.NORMAL <u>password</u>	<u>modify</u>	U.ADMIN, the		
		owning		
		U.NORMAL.		
TSF Data not owned by a U.NORMAL				
Key Operator password	<u>modify</u>	<u>U.Admin</u> (Key		
		Operator)		
SA password	<u>modify</u>	U.ADMIN		
Data on use of password entered from	<u>query, modify</u>	U.ADMIN		
MFD control panel in user				
<u>authentication</u>				
Data on minimum user password	query, modify	U.ADMIN		
<u>length</u>				
<u>Data on Store Print</u>	query, modify	U.ADMIN		
Data on access denial due to	query, modify	U.ADMIN		
<u>authentication failure</u>				
Data on Customer Engineer operation	query, modify	U.ADMIN		
<u>restriction</u>				
Data on date and time	query, modify	U.ADMIN		
<u>Data on Auto Clear</u>	query, modify	U.ADMIN		

<u>Data on Report Print</u>	query, modify	U.ADMIN
Software, firmware, and related config	uration data	
Controller ROM,	<u>modify</u>	U.ADMIN
<u>Fax ROM</u>		

FMT_SMF.1 Specification of Management Functions

(for O.USER_AUTHORIZATION, O.ACCESS_CONTROL, and

O.ADMIN_ROLES)

Hierarchical to: No other components.

Dependencies: No dependencies.

FMT_SMF.1.1 The TSF shall be capable of performing the following

management functions: [assignment: Security Management

Functions listed in Table 17].

Table 17 Security Management Functions

Management Functions	Operation
Registration of U.NORMAL/SA	query, modify, delete
	<u>creation</u>
<u>Data on user authentication</u>	query, modify
Key Operator identifier	<u>modify</u>
Key Operator password	<u>modify</u>
Data on use of password entered from MFD	query, modify
control panel in user authentication	
<u>Data on Store Print</u>	query, modify
Data on trusted communications	query, modify
Data on date and time	query, modify
Data on auditing	query, modify
Data on storage data encryption	query, modify
Data on hard disk data cleaning	query, modify
Data on Customer Engineer operation	query, modify
<u>restriction</u>	
<u>Data on Self Test</u>	query, modify
Data on access denial due to authentication	query, modify
<u>failure</u>	
Data on minimum user password length	query, modify
<u>Data on Auto Clear</u>	query, modify
<u>Data on firmware update</u>	query, modify
<u>Data on Report Print</u>	query, modify

FMT_SMR.1 Security roles

(for O.ACCESS_CONTROL, O.USER_AUTHORIZATION, and

O.ADMIN_ROLES)

Hierarchical to: No other components.

Dependencies: FIA_UID.1 Timing of identification

FMT_SMR.1.1 Refinement: The TSF shall maintain the roles **U.ADMIN**

(*U.ADMIN*, *SA*, *Key Operator*), U.NORMAL.

FMT_SMR.1.2 The TSF shall be able to associate users with roles.

6.2.6. Class FPT: Protection of the TSF

FPT_KYP_EXT.1 Protection of Key and Key Material

(for O.KEY_MATERIAL)

Hierarchical to: No other components.

Dependencies: No dependencies.

FPT_KYP_EXT.1.1 Refinement: The TSF shall not store plaintext keys that are part

of the keychain specified by FCS_KYC_EXT.1 in any Field-

Replaceable Nonvolatile Storage Device.

FPT_SKP_EXT.1 Protection of TSF Data

(for O.COMMS PROTECTION)

Hierarchical to: No other components.

Dependencies: No dependencies.

FPT_SKP_EXT.1.1 The TSF shall prevent reading of all pre-shared keys, symmetric

keys, and private keys.

FPT_STM.1 Reliable time stamps

(for O.AUDIT)

Hierarchical to: No other components.

Dependencies: No dependencies.

FPT_STM.1.1 The TSF shall be able to provide reliable time stamps.

FPT_TST_EXT.1 TSF testing

(for O.TSF_SELF_TEST)

Hierarchical to: No other components.

Dependencies: No dependencies.

FPT_TST_EXT.1.1 The TSF shall run a suite of self-tests during initial start-up (and

power on) to demonstrate the correct operation of the TSF.

FPT_TUD_EXT.1 Trusted Update

(for O.UPDATE_VERIFICATION)

Hierarchical to: No other components.

Dependencies: FCS_COP.1(b) Cryptographic Operation (for signature

generation/verification),

FCS_COP.1(c) Cryptographic operation (Hash Algorithm).

FPT_TUD_EXT.1.1 The TSF shall provide authorized administrators the ability to

query the current version of the TOE firmware/software.

FPT_TUD_EXT.1.2 The TSF shall provide authorized administrators the ability to

initiate updates to TOE firmware/software.

FPT_TUD_EXT.1.3 The TSF shall provide a means to verify firmware/software

updates to the TOE using a digital signature mechanism and

[selection: published hash, no other functions] prior to

installing those updates.

6.2.7. Class FTA: TOE Access

FTA_SSL.3 TSF-initiated termination

(for O.USER_I&A)

Hierarchical to: No other components.

Dependencies: No dependencies.

FTA SSL.3.1 The TSF shall terminate an interactive session after a

[assignment:

Auto Clear time for the control panel: 10 to 900 seconds

<u>Login timeout for the Web UI: 6 to 240 minutes</u> <u>There is no inactive time with printer driver</u>

].

6.2.8. Class FTP: Trusted Paths/Channels

FTP_ITC.1 Inter-TSF trusted channel

(for O.COMMS_PROTECTION, O.AUDIT)

Hierarchical to: No other components.

Dependencies: [FCS_IPSEC_EXT.1 Extended: IPsec selected, or FCS_TLS_EXT.1

Extended: TLS selected, or FCS_SSH_EXT.1 Extended: SSH selected, or FCS_HTTPS_EXT.1 Extended: HTTPS selected].

FTP_ITC.1.1 Refinement: The TSF shall use [selection: IPsec, SSH, TLS,

TLS/HTTPS] to provide a trusted communication channel between itself and authorized IT entities supporting the following capabilities: [selection: authentication server, [assignment: Audit Log Server, Mail Server]] that is logically distinct from other communication channels and provides assured identification of its end points and protection of the channel data from disclosure and detection of modification of

the channel data.

FTP ITC.1.2 Refinement: The TSF shall permit **the TSF**, **or the authorized IT**

entities, to initiate communication via the trusted channel

FTP_ITC.1.3 Refinement: The TSF shall initiate communication via the

trusted channel for [assignment: mail service, and audit

transmission service].

FTP_TRP.1(a) Trusted path (for Administrators)

(for O.COMMS_PROTECTION)

Hierarchical to: No other components.

Dependencies: [FCS_IPSEC_EXT.1 Extended: IPsec selected, or

FCS_TLS_EXT.1 Extended: TLS selected, or FCS_SSH_EXT.1 Extended: SSH selected, or FCS_HTTPS_EXT.1 Extended: HTTPS selected].

FTP_TRP.1.1(a) Refinement: The TSF shall **use [selection, choose at least one**

of: IPsec, SSH, TLS, TLS/HTTPS] to provide a trusted

communication path between itself and **remote administrators** that is logically distinct from other communication paths and provides assured identification of its end points and protection of the communicated data from **disclosure and detection of**

modification of the communicated data.

FTP_TRP.1.2(a) Refinement: The TSF shall permit **remote administrators** to

initiate communication via the trusted path

FTP_TRP.1.3(a) Refinement: The TSF shall require the use of the trusted path for

initial administrator authentication and all remote

administration actions.

FTP_TRP.1(b) Trusted path (for Non-administrators)

(for O.COMMS_PROTECTION)

Hierarchical to: No other components.

Dependencies: [FCS_IPSEC_EXT.1 Extended: IPsec selected, or

FCS_TLS_EXT.1 Extended: TLS selected, or FCS_SSH_EXT.1 Extended: SSH selected, or FCS_HTTPS_EXT.1 Extended: HTTPS selected].

FTP_TRP.1.1(b) Refinement: The TSF shall **use [selection, choose at least one**

of: IPsec, SSH, TLS, TLS/HTTPS] to provide a trusted

communication path between itself and **remote** users that is logically distinct from other communication paths and provides assured identification of its end points and protection of the communicated data from **disclosure and detection of**

modification of the communicated data.

FTP_TRP.1.2(b) Refinement: The TSF shall permit [selection: *the TSF*, *remote*

users] to initiate communication via the trusted path

FTP_TRP.1.3(b) Refinement: The TSF shall require the use of the trusted path for

initial user authentication and all remote user actions.

6.3. Security Assurance Requirements

The requirements for the TOE security assurance are described in Table 18.

Table 18 Security Assurance Requirements

Assurance Class	Assurance	Assurance Components	
	Components	Description	
	ASE_CCL.1	Conformance claims	
	ASE_ECD.1	Extended components	
		definition	
Socurity Target	ASE_INT.1	ST introduction	
Security Target Evaluation	ASE_OBJ.1	Security objectives for the	
Evaluation		operational environment	
	ASE_REQ.1	Stated security requirements	
	ASE_SPD.1	Security Problem Definition	
	ASE_TSS.1	TOE Summary Specification	
Development	ADV_FSP.1	Basic functional specification	
Guidance Documents	AGD_OPE.1	Operational user guidance	
	AGD_PRE.1	Preparative procedures	
Life-cycle support	ALC_CMC.1	Labelling of the TOE	
	ALC_CMS.1	TOE CM coverage	
Tests	ATE IND 1	Independent testing –	
	ATE_IND.1	Conformance	
Vulnerability	AVA_VAN.1	Vulnerability survey	
assessment			

The rationale for choosing these security assurance requirements is that they define a minimum security baseline that is based on the anticipated threat level of the attacker, the security of the Operational Environment in which the TOE is deployed, and the relative value of the TOE itself.

6.4. Security Requirement Rationale

6.4.1. Dependencies of Security Functional Requirements

Table 19 describes the functional requirements that security functional requirements depend on and those that do not and the reason why it is not problematic even if dependencies are not satisfied.

Table 19 Dependencies of Functional Security Requirements

Functional Requirements	Dependencies of Fu	nctional Requirem	ents
Requirement and its	Requirement specified	Un-fulfilled	Fulfilm
name	in PP	requirement and its rationale	ent
FAU_GEN.1	FPT_STM.1	-	ОК
Audit data generation			
FAU_GEN.2	FAU_GEN.1	-	OK
User identity association	FIA_UID.1		
FAU_STG_EXT.1	FAU_GEN.1	-	ОК
Extended: External audit trail	FTP_ITC.1		
storage			
FCS_CKM.1(a)	[FCS_COP.1(b), or	-	OK
Cryptographic key generation	FCS_COP.1(i)]		
(asymmetric keys)	FCS_CKM_EXT.4		
FCS_CKM.1(b)	[FCS_COP.1(a), or	-	ОК
Cryptographic key generation	FCS_COP.1(d), or		
(symmetric keys)	FCS_COP.1(e), or		
	FCS_COP.1(f), or		
	FCS_COP.1(g), or		
	FCS_COP.1(h)]		
	FCS_CKM_EXT.4		
	FCS_RBG_EXT.1		
FCS_CKM.4	[FCS_CKM.1(a), or	-	OK
Cryptographic key destruction	FCS_CKM.1(b)]		
FCS_CKM_EXT.4	[FCS_CKM.1(a), or	-	ОК
Extended: Cryptographic key	FCS_CKM.1(b)]		
material destruction	FCS_CKM.4		
FCS_COP.1(a)	FCS_CKM.1(b)	-	ОК
Cryptographic operation	FCS_CKM_EXT.4		
(symmetric			
encryption/decryption)			
FCS_COP.1(b)	FCS_CKM.1(a)	-	ОК
Cryptographic operation	FCS_CKM_EXT.4		
(signature			
generation/verification)			

Functional Requirements	Dependencies of Fu	nctional Requirem	ents
Requirement and its name	Requirement specified in PP	Un-fulfilled requirement and its rationale	Fulfilm ent
FCS_COP.1(c) Cryptographic operation (hash	None	-	OK
algorithm)	CC CVA 1/L\		OV
FCS_COP.1(d)	CS_CKM.1(b)	-	ОК
Cryptographic operation (AES data encryption/decryption)	FCS_CKM_EXT.4		
FCS_COP.1(f)	CS_CKM.1(b)	_	OK
Cryptographic operation (key	FCS_CKM_EXT.4		OK
encryption)	T CJ_CKWI_LXT.4		
FCS_COP.1(g)	CS_CKM.1(b)	-	OK
Cryptographic operation (for	FCS_CKM_EXT.4		
keyed-hash message			
authentication)			
FCS_HTTPS_EXT.1	FCS_TLS_EXT.1	-	OK
Extended: HTTPS selected			
FCS_KYC_EXT.1	[FCS_COP.1(e), or	-	OK
Extended: Key chaining	FCS_SMC_EXT.1, or		
	FCS_COP.1(i), or		
	FCS_KDF_EXT.1, and/or		
	FCS_COP.1(f)]		
FCS_RBG_EXT.1	None		-
Extended: Cryptographic			
operation (random bit			
generation)		T	
FCS_TLS_EXT.1	FCS_CKM.1(a)	-	OK
Extended: TLS selected	FCS_COP.1(a)		
	FCS_COP.1(b) FCS_COP.1(c)		
	FCS_COP.1(c)		
	FCS_RBG_EXT.1		
FDP_ACC.1	FDP_ACF.1		OK
Subset access control	I DF_ACL.I	-	UK
FDP_ACF.1	FDP_ACC.1	_	ОК
Security attribute-based access	FMT_MSA.3		
control	1 1011_1010/10		
FDP_DSK_EXT.1	FCS_COP.1(d)	-	ОК
Extended: Protection of data on			
disk			
FDP_FXS_EXT.1	None		-

Functional Requirements	Dependencies of Fu	nctional Requirem	ents
Requirement and its name	Requirement specified in PP	Un-fulfilled requirement and its rationale	Fulfilm ent
Extended: Fax separation			
FDP_RIP.1(α)	None		-
Subset residual information			
protection		T	
FIA_AFL.1	FIA_UAU.1	-	OK
Authentication failure handling			
FIA_ATD.1	None		-
User attribute definition			
FIA_PMG_EXT.1	None		-
Extended: Password			
management			
FIA_UAU.1	FIA_UID.1	-	OK
Timing of authentication			
FIA_UAU.7	FIA_UAU.1	-	OK
Protected authentication			
feedback			
FIA_UID.1	None		-
Timing of authentication			
FIA_USB.1	FIA_ATD.1	-	ОК
User-subject binding			
FMT_MOF.1	FMT_SMF.1	-	OK
Management of security	FMT_SMR.1		
functions behavior			
FMT_MSA.1	FDP_ACC.1	-	OK
Management of security	FMT_SMF.1		
attributes	FMT_SMR.1		
FMT_MSA.3	FMT_MSA.1	-	OK
Static attribute initialization	FMT_SMR.1		
FMT_MTD.1	FMT_SMF.1	-	OK
Management of TSF data	FMT_SMR.1		
FMT_SMF.1	None		-
Specification of management			
functions			
FMT_SMR.1	FIA_UID.1	-	ОК
Security roles			
FPT_KYP_EXT.1	None		-
Extended: Protection of key and			
key material			
FPT_SKP_EXT.1	None		-

Functional Requirements	Dependencies of Functional Requirements				
Requirement and its name	Requirement specified in PP	Un-fulfilled requirement and its rationale	Fulfilm ent		
Extended: Protection of TSF		racionale			
data					
FPT_STM.1	None		-		
Reliable time stamps					
FPT_TST_EXT.1	None		-		
Extended: TSF testing					
FPT_TUD_EXT.1	FCS_COP.1(b)	-	OK		
Extended: Trusted update	FCS_COP.1(c)				
FTA_SSL.3	None		-		
TSF-initiated termination					
FTP_ITC.1	[FCS_IPSEC_EXT.1, or	-	OK		
Inter-TSF trusted channel	FCS_TLS_EXT.1, or				
	FCS_SSH_EXT.1, or				
	FCS_HTTPS_EXT.1]				
FTP_TRP.1(a)	[FCS_IPSEC_EXT.1, or	-	OK		
Trusted path (for	FCS_TLS_EXT.1, or				
administrators)	FCS_SSH_EXT.1, or				
	FCS_HTTPS_EXT.1]				
FTP_TRP.1(b)	[FCS_IPSEC_EXT.1, or	-	OK		
Trusted path (for non-	FCS_TLS_EXT.1, or				
administrators)	FCS_SSH_EXT.1, or				
	FCS_HTTPS_EXT.1]				

6.4.2. Security Assurance Requirements Rationale

The rationale for choosing these security assurance requirements is that they define a minimum security baseline that is based on the anticipated threat level of the attacker, the security of the Operational Environment in which the TOE is deployed, and the relative value of the TOE itself. The assurance activities throughout the ST are used to provide tailored guidance on the specific expectations for completing the security assurance requirements.

7. TOE Summary Specification

This chapter describes the summary specifications of the security functions provided by the TOE.

7.1. Security Functions

Table 20 shows security functional requirements and the corresponding TOE security functions. The security functions described in this section satisfy the TOE security functional requirements specified in section 6.1 of this ST.

Table 20 Security Functional Requirements and the Corresponding TOE Security Functions

	Security functions								
	Identification and authentication	✓ Security audit	Access control	Security management	Trusted operation	Data encryption	frusted communications	PSTN fax-network separation	Data clearing
SFRs	Iden	Secu	Acce	Secu	Trus	Datc	Trus	PSTN	Dato
FAU_GEN.1		✓							
FAU_GEN.2		✓							
FAU_STG_EXT.1		✓							
FCS_CKM.1(α)						✓			
FCS_CKM.1(b)						✓			
FCS_CKM.4						✓			
FCS_CKM_EXT.4						✓			
FCS_COP.1(a)						✓			
FCS_COP.1(b1)						✓			
FCS_COP.1(b2)						✓			
FCS_COP.1(c1)						✓			
FCS_COP.1(c2)						✓			
FCS_COP.1(d)						✓			
FCS_COP.1(f)						✓			
FCS_COP.1(g)						✓			
FCS_HTTPS_EXT.1							✓		
FCS_KYC_EXT.1						✓			
FCS_RBG_EXT.1						✓	✓		

FDP_ACC.1 ✓ —		Security functions								
FCS_TLS_EXT.1 FDP_ACC.1 FDP_ACC.1 FDP_ACF.1 FDP_DSK_EXT.1 FDP_FXS_EXT.1 FDP_FXS_EXT.1 FDP_RIP.1(a) FIA_AFL.1 FIA_ATD.1 FIA_DMG_EXT.1 FIA_UAU.7 FIA_UB.1 FMT_MOF.1 FMT_MSA.3 FMT_MSA.3 FMT_MTD.1 FMT_SMR.1 FMT_SMR.1 FPT_KYP_EXT.1 FPT_SKP_EXT.1 FPT_TST_EXT.1 FPT_TUD_EXT.1 FTA_SSL.3 FTP_ITC.1 FTA_USSL.3 FTP_TRP_1(a) FTP_TRP_1(a) FTP_TRP_1(a) FTP_TRP_1(a) FTP_TRP_1(a) FTP_CAC.1 FV		entification and authentication	curity audit	cess control	curity management	usted operation	ita encryption	ısted communications	TN fax-network separation	ita clearing
FDP_ACC.1 FDP_ACF.1 FDP_DSK_EXT.1 FDP_FXS_EXT.1 FDP_RIP.1(a) FIA_AFL.1 FIA_ATD.1 FIA_PMG_EXT.1 FIA_UU.1 FIA_UU.1 FIA_USB.1 FMT_MOF.1 FMT_MSA.3 FMT_MSA.3 FMT_MTD.1 FMT_SMR.1 FMT_SMR.1 FPT_KYP_EXT.1 FPT_SKP_EXT.1 FPT_TST_EXT.1 FPT_TUD_EXT.1 FTA_SSL.3 FTP_TTC.1 FTA_SSL.3 FTP_TTC.1 FTP_TRP_1(a) FTP_TRP_1(a)		Ide	Se	Ac	Se	Trı	Do		PS	ρο
FDP_ACF.1 FDP_DSK_EXT.1 FDP_FXS_EXT.1 FDP_RIP.1(a) FIA_AFL.1 FIA_ATD.1 FIA_UAU.1 FIA_UBB.1 FMT_MSA.1 FMT_MSA.3 FMT_MTD.1 FMT_SMF.1 FMT_SMR.1 FPT_SKP_EXT.1 FPT_TST_EXT.1 FPT_TUD_EXT.1 FTA_SSL.3 FTP_ITC.1 FTP_TRP.1(a) FTD_SK_EXT.1 FV	FCS_TLS_EXT.1							✓		
FDP_DSK_EXT.1 FDP_RSS_EXT.1 FDP_RIP.1(a) FIA_AFL.1 FIA_ATD.1 FIA_DMG_EXT.1 FIA_UAU.1 FIA_UB.1 FMT_MOF.1 FMT_MSA.3 FMT_MTD.1 FMT_SMF.1 FMT_SMR.1 FPT_SKP_EXT.1 FPT_STM.1 FPT_TUD_EXT.1 FTA_SSL.3 FTP_ITC.1 FTP_TRP.1(a) FTA_SSL.3 FTP_TRP.1(a)										
FDP_FXS_EXT.1				✓						
FDP_RIP.1(a) FIA_AFL1 FIA_ATD.1 FIA_PMG_EXT.1 FIA_UAU.1 FIA_UBL.1 FIA_UBL.1 FMT_MOF.1 FMT_MSA.3 FMT_MTD.1 FMT_SMF.1 FFT_SKP_EXT.1 FFT_SKP_EXT.1 FFT_STM.1 FFT_TST_EXT.1 FFT_TCD_EXT.1 FTA_SSL.3 FTP_ITC.1 FTIA_ATD.1 FTA_SSL.3 FTP_TRP.1(a) FTT_STP_L(a) FTT_L(a) FTT_L(a)							✓			
FIA_AFL1									✓	
FIA_ATD.1 FIA_PMG_EXT.1 FIA_UAU.1 FIA_UAU.7 FIA_UID.1 FIA_USB.1 FMT_MOF.1 FMT_MSA.3 FMT_MTD.1 FMT_SMF.1 FMT_SMR.1 FFT_SWP_EXT.1 FPT_SKP_EXT.1 FPT_STM.1 FFT_TST_EXT.1 FTA_SSL.3 FTP_TRP.1(a)										√
FIA_PMG_EXT.1 FIA_UAU.1 FIA_UAU.7 FIA_UID.1 FIA_USB.1 FMT_MOF.1 FMT_MSA.1 FMT_MSA.3 FMT_MTD.1 FMT_SMF.1 FFT_SMF.1 FPT_SKP_EXT.1 FPT_SKP_EXT.1 FPT_TST_EXT.1 FFT_TUD_EXT.1 FTA_SSL.3 FTP_ITC.1 FTP_TRP.1(a)										
FIA_UAU.1 FIA_UAU.7 FIA_UID.1 FIA_USB.1 FMT_MOF.1 FMT_MSA.1 FMT_MSA.3 FMT_MTD.1 FMT_SMF.1 FMT_SMF.1 FFT_SMF.1 FPT_SKP_EXT.1 FPT_SKP_EXT.1 FPT_TST_EXT.1 FPT_TUD_EXT.1 FTP_TRP_ITC.1 FTP_TRP_ITC.1 FTP_TRP_ITC.1 FTP_TRP_ITC.1										
FIA_UAU.7 FIA_UID.1 FIA_USB.1 FMT_MOF.1 FMT_MSA.1 FMT_MSA.3 FMT_MTD.1 FMT_SMF.1 FMT_SMF.1 FPT_STM.1 FPT_SKP_EXT.1 FPT_TST_EXT.1 FPT_TUD_EXT.1 FTP_TRP_I(a)	FIA_PMG_EXT.1	✓								
FIA_UID.1 FIA_USB.1 FMT_MOF.1 FMT_MSA.1 FMT_MSA.3 FMT_MTD.1 FMT_SMF.1 FMT_SMF.1 FPT_KYP_EXT.1 FPT_STM.1 FPT_TST_EXT.1 FPT_TUD_EXT.1 FTP_TRP.1(a)	FIA_UAU.1	✓								
FIA_USB.1	FIA_UAU.7	✓								
FMT_MOF.1 ✓ ✓ FMT_MSA.1 ✓ ✓ FMT_MSA.3 ✓ ✓ FMT_MTD.1 ✓ ✓ FMT_SMF.1 ✓ ✓ FMT_SMR.1 ✓ ✓ FPT_KYP_EXT.1 ✓ ✓ FPT_SKP_EXT.1 ✓ ✓ FPT_STM.1 ✓ ✓ FPT_TST_EXT.1 ✓ ✓ FPT_TUD_EXT.1 ✓ ✓ FTA_SSL.3 ✓ ✓ FTP_ITC.1 ✓ ✓ FTP_TRP.1(a) ✓ ✓	FIA_UID.1	✓								
FMT_MSA.1 ✓ ✓ FMT_MSA.3 ✓ ✓ FMT_MTD.1 ✓ ✓ FMT_SMF.1 ✓ ✓ FMT_SMR.1 ✓ ✓ FPT_KYP_EXT.1 ✓ ✓ FPT_SKP_EXT.1 ✓ ✓ FPT_STM.1 ✓ ✓ FPT_TST_EXT.1 ✓ ✓ FPT_TUD_EXT.1 ✓ ✓ FTA_SSL.3 ✓ ✓ FTP_ITC.1 ✓ ✓ FTP_TRP.1(a) ✓ ✓	FIA_USB.1	✓								
FMT_MSA.3 Image: Control of the con	FMT_MOF.1				✓					
FMT_MTD.1 ✓ ✓ ✓ FMT_SMF.1 ✓ ✓ ✓ FMT_SMR.1 ✓ ✓ ✓ FPT_KYP_EXT.1 ✓ ✓ ✓ FPT_SKP_EXT.1 ✓ ✓ ✓ FPT_STM.1 ✓ ✓ ✓ FPT_TST_EXT.1 ✓ ✓ ✓ FPT_TUD_EXT.1 ✓ ✓ ✓ FTA_SSL.3 ✓ ✓ ✓ FTP_ITC.1 ✓ ✓ ✓ FTP_TRP.1(a) ✓ ✓ ✓	FMT_MSA.1				✓					
FMT_SMF.1 ✓ ✓ ✓ FMT_SMR.1 ✓ ✓ ✓ FPT_KYP_EXT.1 ✓ ✓ ✓ FPT_SKP_EXT.1 ✓ ✓ ✓ FPT_TST_EXT.1 ✓ ✓ ✓ FPT_TUD_EXT.1 ✓ ✓ ✓ FTA_SSL.3 ✓ ✓ ✓ FTP_ITC.1 ✓ ✓ ✓ FTP_TRP.1(a) ✓ ✓ ✓	FMT_MSA.3				✓					
FMT_SMR.1 ✓ ✓ FPT_KYP_EXT.1 ✓ ✓ FPT_SKP_EXT.1 ✓ ✓ FPT_STM.1 ✓ ✓ FPT_TST_EXT.1 ✓ ✓ FPT_TUD_EXT.1 ✓ ✓ FTA_SSL.3 ✓ ✓ FTP_ITC.1 ✓ ✓ FTP_TRP.1(a) ✓ ✓	FMT_MTD.1				✓	✓				
FPT_KYP_EXT.1 ✓ ✓ FPT_SKP_EXT.1 ✓ ✓ FPT_STM.1 ✓ ✓ FPT_TST_EXT.1 ✓ ✓ FPT_TUD_EXT.1 ✓ ✓ FTA_SSL.3 ✓ ✓ FTP_ITC.1 ✓ ✓ FTP_TRP.1(a) ✓ ✓	FMT_SMF.1				✓	✓				
FPT_KYP_EXT.1 ✓ ✓ FPT_SKP_EXT.1 ✓ ✓ FPT_STM.1 ✓ ✓ FPT_TST_EXT.1 ✓ ✓ FPT_TUD_EXT.1 ✓ ✓ FTA_SSL.3 ✓ ✓ FTP_ITC.1 ✓ ✓ FTP_TRP.1(a) ✓ ✓	FMT_SMR.1				✓					
FPT_SKP_EXT.1 ✓ ✓ FPT_STM.1 ✓ ✓ FPT_TST_EXT.1 ✓ ✓ FPT_TUD_EXT.1 ✓ ✓ FTA_SSL.3 ✓ ✓ FTP_ITC.1 ✓ ✓ FTP_TRP.1(a) ✓ ✓	FPT_KYP_EXT.1						✓			
FPT_STM.1 ✓	FPT_SKP_EXT.1				✓					
FPT_TUD_EXT.1 ✓ ✓ FTA_SSL.3 ✓ ✓ FTP_ITC.1 ✓ ✓ FTP_TRP.1(a) ✓ ✓	FPT_STM.1		✓							
FPT_TUD_EXT.1 ✓ ✓ FTA_SSL.3 ✓ ✓ FTP_ITC.1 ✓ ✓ FTP_TRP.1(α) ✓ ✓	FPT_TST_EXT.1					✓				
FTP_ITC.1 ✓ FTP_TRP.1(α) ✓	FPT_TUD_EXT.1					✓				
FTP_ITC.1	FTA_SSL.3	✓								
FTP_TRP.1(α) ✓	FTP_ITC.1							✓		
	FTP_TRP.1(a)							✓		
, , , , , , , , , , , , , , , , , , , ,	FTP_TRP.1(b)							✓		

7.1.1. Identification and Authentication

Identification and authentication ensure that functions of the MFD are accessible only to users who have permissions. A user needs to enter his/her ID and password from the MFD control panel or CWIS/Printer Driver of the user client.

User information registered in the MFD is used for identification and authentication.

(1) FIA_AFL.1 Authentication failure handling

The TOE provides a function to handle the authentication failures for the user authentication performed before the user accesses the TOE. This function detects the failure of local authentication performed by the user. When the number of unsuccessful authentication attempts of the user reaches 5 times, which is set as the allowable number of failures, the TOE does not accept authentication operation of the user until the TOE is powered off/on.

(2) FIA_ATD.1 User attribute definition

FIA_USB.1 User-subject binding

The TOE defines a user ID and a role as an attribute for each user and assign the attributes to authenticated users.

(3) FIA_PMG_EXT.1 Password Management

A system administrator can set the minimum length of the password between 0 to 63. Because of this, the TOE can require passwords of 15 characters or greater.

(4) FIA_UAU.1 Timing of authentication

FIA_UID.1 Timing of identification

The TOE supports local authentication as the user identification and authentication method.

There are four types of interfaces that require user identification and authentication: the control panel, web browser of the user client, printer driver, and audit server.

The TOE requests a user to enter his/her ID and password via web browser of a user client or the control panel before permitting him/her to operate the MFD function. The entered user ID and password are verified against the data registered in the TOE.

The audit server prepares a PowerShell script in which system administrators' IDs and passwords are written, and the script is executed on the audit server. Then the audit

server sends the IDs and passwords to the TOE via https, and the TOE performs identification and authentication according to the IDs and passwords.

When Store Print is performed, identification and authentication are performed based on the ID and password assigned to the print data from the client computer.

The identification (FIA_UID.1) and authentication (FIA_UAU.1) are simultaneously performed, and the operation on the TOE is allowed only when both of the identification and authentication succeed.

When receiving fax data via the public telephone line, the TOE receives the fax data without user identification and authentication.

(5) FIA_UAU.7 Protected authentication feedback

The TOE provides a function to display the same number of symbols* as the password characters entered on the control panel or web browser in order to hide the password at the time of user authentication.

* Asterisks (*) on the control panel and bullets (•) on the web browser.

(6) FTA SSL.3 TSF-initiated termination

The TOE clears the login (authentication session) and requests re-authentication if there is no access to CWIS from web browser for a specified period of time (settable from 6 to 240 mins).

In addition, when there is no operation from the control panel for a specified period of time (settable from 10 to 900 seconds), the setting on the control panel is cleared and the screen returns to the authentication screen.

The session with the printer driver is not retained. The session ends immediately after a print request is processed.

7.1.2. Security Audit

Auditable events including important events of the TOE, such as device failure, configuration change, and user operation, are traced and recorded based on when and who operated what function in accordance with the Security Audit Log setting, which is configured by a system administrator in the system administrator mode. All the TOE users are the targets of this audit log.

(1) FAU_GEN.1 Audit data generation

FAU GEN.2 User identity association

The TOE records auditable events shown in Table 21, such as job completion, user identification and authentication failure, and use of security management functions by identified and authenticated users, in the audit log. The date and time when the event occurred, the type of the event, the user who caused the event (if known), and the result of the event are recorded in the audit data of each event.

When the TOE records a defined auditable event in the audit log file, the TOE correlates the event with the identification information of the user who caused the event.

Table 21 Details of Security Audit Log

Auditable Events	Logged Events	Description	Result
Start-up and	System Status	Started normally	-
shutdown of the audit		(cold boot)	
functions		Started normally	
		(warm boot)	
		Shutdown requested	
Job completion	Job Status	Print	Completed,
		Сору	Canceled by User
		Scan	
		Fax	
		Mailbox*1	
Unsuccessful User	Login/Logout	Login	Failed
authentication			(Invalid UserID),
Unsuccessful User			Failed
identification			(Invalid Password)
(control panel)			
Unsuccessful User	Login/Logout	Login	Failed Web User
authentication			Interface
Unsuccessful User			
identification			
(CWIS and audit			
server)			
Unsuccessful User	Job Status	Print	Aborted
authentication			
Unsuccessful User			
identification			
(printer driver)			
Use of management	Device Settings	View Security Setting	Successful
functions		Change Security Setting	
(When the user		Switch Authentication Mode	
queries or modifies		Edit User*2	Successful
the security		Add User	
management		Delete User	
functions in Table 17)	Audit Policy	Audit Log	Enable/Disable
Modification to the	Device Settings	Edit User*3	Successful
group of Users that			
are part of a role			
Changes to the time	Device Settings	Adjust Time	Successful

Failure to establish	Communication	Trusted Communications	Failed
session (TLS)			(Protocol,
			communication
			destination, and the
			reason of failure are
			stored)

^{*1) &}quot;Mailbox" means operation on documents stored in Mailbox.

(2) FAU_STG_EXT.1 Extended: External Audit Trail Storage

The TOE records the defined auditable event in the internal storage of the TOE. Up to 15,049 events can be stored. When the number of recorded events exceeds 15,049, the audit log file with the oldest time stamp is deleted, and a new auditable event is stored. When an external audit server requests the TOE to send the security audit log data, the TOE sends all stored data to the server as a tab-separated text file. The data is encrypted with TLS/HTTPS.

Only authenticated system administrators can retrieve security audit log data.

(3) FPT_STM.1 Reliable time stamps

The TOE provides a function to issue the time stamp of TOE's clock function when the defined auditable event is recorded in the audit log file.

As specified in FMT_MTD.1, only system administrators can change the clock setting.

7.1.3. Access Control

Only the authenticated and identified user can use the following functions. Available functions depend on the interface that accesses the TSF.

- a) Functions controlled by the MFD control panel
 Copy, fax (send), scan, document storage and retrieval, print (This print function requires
 the Accounting System preset on printer driver. A user must be authenticated on the
 control panel.), device condition display, job status and log display, and referring to /
 changing the TOE setting data (system administrators only)
- Functions controlled by CWIS
 Device condition display, job status and log display, function to retrieve document data from Mailbox, print function by file designation, and referring to / changing the TOE setting data (system administrators only)
- c)Functions that use the printer driver of the user client

When a user sends a print request from the printer driver of the user's client in which the Accounting System is preset, the MFD decomposes the received data into bitmap data and stores the data in the internal HDD as private print according to the user ID if the identification and authentication are successful.

^{*2)} When "ID", "Password", and "Name" attributes are modified, the modification is recorded.

^{*3)} When "Role" attribute is modified, the modification is recorded.

(1) FDP_ACC.1 Subset access control

FDP_ACF.1 Security attribute based access control

The TOE controls access to the jobs and document data of each basic function in accordance with Tables 12 and 13. For the notes in brackets at the ends of the following sentences, refer to the notes of Tables 12 and 13.

The user who started each function is assigned as the owner of the job and document data of the function and only the owner or system administrators can access the job and document data. However, only system administrators can access the data of a fax that is being received and the data that is being transmitted from the client computer.

Regarding print jobs, a user ID is included in the print data sent by the client computer.

The owner of the print job is identified with the user ID (note 1).

Regarding scan, copy, and fax send jobs, the user associated with the user ID that is logged in on the control panel is assigned as the job owner (note 2).

Regarding fax jobs that are in progress, system administrators are assigned as the job owners because the user who started the fax send feature cannot be identified. (note 3) Regarding the stored data of a received fax, the user ID associated with the Mailbox that stores the data is assigned as the owner (note 3).

Because Jobs and data of received faxes are sent from outside of the TOE, no TOE user can create jobs or data of received faxes. (note 4)

In the TOE, the document storage and retrieval functions specified in the PP is the function to store/retrieve scanned documents to/from the Mailbox. When a user stores/retrieves data to/from a Mailbox, the user has to be logged in beforehand. When a user stores scanned documents in a Mailbox, the Key Operator can select the Mailbox from all Mailboxes, while a general user can only select the user's own Mailbox. After selecting the Mailbox to store scanned documents, the user scans the documents. The user who owns the selected Mailbox becomes the owner of the scanned documents (note 1). Only the owner of the data stored in the Mailbox or the Key Operator can retrieve, print (and select the number of copies and the paper size), and delete the stored data. Although SAs are included in system administrators, they cannot access the data in the Mailboxes of other users (note 5).

None of print, scan, copy, fax send, fax receive, and document storage and retrieval functions has a feature to edit document data.

Functions to modify the jobs of scan, fax send, and fax receive are not provided.

7.1.4. Security management

(1) FMT MOF.1 Management of security functions behavior

FMT_MTD.1 Management of TSF data

FMT_SMF.1 Specification of Management Functions

FMT_MSA.1 Management of security attributes

FMT MSA.3 Static attribute initialization

FMT_SMR.1 Security roles

The TOE provides identified and authenticated system administrators with user interfaces to refer to and change settings of security management functions shown in Table 22 that are related to the TOE security functions and to customize detailed settings of each function.

Identified and authenticated general users can only change their own passwords. As shown above, the required security management functions are satisfied. As in Table 12 and Table 13, the TOE sets the ID of the user who started each basic function as the default value of the ID of the owner of the job and document data of each function. For details, refer to "7.1.3. Access Control (1) FDP_ACC.1 Subset access control FDP_ACF.1 Security attribute based access control."

The TOE associates the roles of the Key Operator, SA, system administrator, and general user to the legitimate users and maintains the association.

In the TOE, the default value of the user role, which is a security attribute, is the general user.

Table 22 Security management functions and their operationable UIs

Security management item	Control panel	CWIS
Refer to the setting of Hard Disk Data Overwrite, enable/disable	✓	✓
it, and set the number of pass (overwrite procedure)		
Refer to the setting of Storage Data Encryption and	✓	-
enable/disable it		
Refer to the setting of the use of password entered from MFD	✓	-
control panel in user authentication and enable/disable it		
Refer to the setting of access denial due to authentication failure	✓	✓
of the user, enable/disable it, and set the allowable number of		
failures		
Set the ID and the password of the Key Operator (only the Key	✓	✓
Operator is privileged)		
Refer to the setting of the ID of a user and change the ID and	✓	✓
password		
Refer to the assigned role of the user and set SA or general user		
as the role		
Refer to and set the minimum password length	✓	✓
Refer to the setting of communication data encryption,	✓	✓
enable/disable it, and configured the detailed settings.		
Refer to the setting of TLS certificate and create/update the	-	✓
certificate		
Refer to the setting of User Authentication and enable/disable	✓	✓
Local Authentication		
Refer to the setting of Store Print and set store/print	✓	-
Refer to and set date and time	✓	-
Refer to the setting of Self Test and enable/disable it	✓	-
Refer to the setting of firmware update and enable/disable it	✓	-

Refer to and set Auto Clear of Control Panel and CWIS	✓	-
Refer to the setting of Report Print and select whether to allow	✓	-
only the system administrators / all users to use the function		
Refer to and set Customer Engineer Operation Restriction	✓	✓
(enable/disable the function and set password for maintenance)		
Refer to the setting of the security audit function and	-	
enable/disable it (When enabled, the security audit log data can		
be sent to the audit server as a tab-separated text file.)		

(2) FPT_SKP_EXT.1 Protection of TSF Data

The TOE stores a KEK (Key Encryption Key) in plaintext in NVRAM2, but the TOE does not provide an interface to read the KEK to any users. The circuit board which NVRAM2 is soldered to is not for storage.

A DEK (Data Encryption Key) is encrypted with KEK in AES-CBC and is stored in NVRAM1 and HDD. The one in HDD is a backup.

When the TOE is turned on, the encrypted DEK stored in NVRAM1 is decrypted with a KEK stored in NVRAM2. While the TOE is in operation, the DEK is stored in DRAM in plaintext. The TOE does not provide an interface to read the plaintext DEK stored in DRAM to any users. The plaintext DEK is destroyed when the TOE is turned off.

Certificates with secret keys used for TLS communications, etc. are encrypted with the mechanism described in 7.1.6 (15) and stored in the HDD. The interface to read the secret key is not provided to any users.

The TLS session key and TLS EC Diffie-Hellman secret key used for communication are stored in the DRAM in plaintext, but the interface to read the plaintext session key stored in the DRAM is not provided to any users. The plaintext session key is destroyed when the TOE is turned off.

7.1.5. Trusted Operation

(1) FPT_TST_EXT.1 TSF testing

The TSF consists of two firmware: Controller ROM and Fax ROM. Verification of the integrity of these two firmware guarantees the operation of the TSF.

When the TOE is turned on, Controller ROM and Fax ROM respectively calculate 4 bytes and 2 bytes checksums to verify whether the checksums match the specified value. When an error occurs, an error message is displayed on the control panel, and the TOE cancels the startup. The TOE operates health tests described in [1]11.3 on the DRBG. When the test is failed, the TOE displays an error message on the control panel and cancels the startup. The specifications of the DRBG is described in 7.1.6.

(2) FPT_TUD_EXT.1 Trusted Update

FMT_MTD.1 Management of TSF data

FMT_SMF.1 Specification of Management Functions

The system administrators can see the current version of the TOE firmware on the control panel by operating it or on paper by printing the configuration report.

The system administrators can update the TOE firmware by using a firmware update tool. The tool includes a binary file that contains Controller ROM and Fax ROM.

When the TOE receives a binary file that contains firmware sent from the firmware update tool executed by the permission of a system administrator, the TOE verifies the digital signature attached to the binary file. When the verification fails, the update is cancelled, an error notification appears on the control panel, and the TOE stops. The digital signature attached to the binary file is a RSASSA-PKCS1-v1.5 digital signature that is made by hashing the binary file with SHA-256 and encrypting the hash value with a 2048-bit secret key. Therefore, in order to verify the digital signature, 1) decrypt the digital signature attached to the binary file with the RSA public key for firmware signature verification, 2) hash the binary file with SHA-256, and 3) compare the decrypted value and the hash value. When the two values are the same, verification is successful and if not, verification is failed.

7.1.6. Data Encryption

(1) FCS_CKM.1(a) Cryptographic Key Generation (for asymmetric keys)

Elliptic curve cryptography described in [2] is applied to generate the asymmetric key used for the key establishment (EC Diffie-Hellman) for TLS cryptographic protocol.

Methods to generate an elliptic curve-based key shall follow [3] 5.6.1.2.2 and [2]

Appendix B.4.2. TLS EC Diffie-Hellman secret key is a random number generated by AES-256 CTR DRBG described in (14) seeded with values generated by Linux /dev/random.

Supported elliptic curves are P-256, P-384, and P-521 as described in [2] Appendix D, and the elliptic curve to be used is decided in TLS negotiation.

The TOE uses elliptic curve cryptography described in [2] or RSA described in [4] to generate an asymmetric key for the TLS server certificate. The asymmetric key is generated on the user request from CWIS. Methods to generate an elliptic curve-based key shall follow [3] 5.6.1.2.2 and [2] Appendix B.4.2. Methods to generate an RSA-based key shall follow [4] 6.3.1.3. The prime number used in the procedure shall be created following [2] B.3.3. Supported elliptic curves are P-256, P-384, and P-521 as described in [2] Appendix D, and supported RSA key sizes are 2048-bit and 3072-bit. The user selects one and requests to generate a key on CWIS. AES-256 CTR DRBG described in (14) is used to generate random probable primes.

The TOE does not make any changes to the above key generation methods and does not use any other methods.

(2) FCS_CKM.1(b) Cryptographic Key Generation (symmetric keys)

The TOE uses random numbers that consist of arbitrary number of bits for the DEK and the session keys for trusted communications. Specifically, a 256-bit number for the DEK, a 256-bit number for the KEK to encrypt the DEK, a 128 to 256-bit number (depends on the

encryption method decided in the negotiation) for the master key of TLS session keys are generated. For random number generation, AES-256 CTR DRBG described in (14) is used. The DRGB is called when the key chain described in (12) is generated and when the TLS communication session starts.

(3) FCS_CKM.4 Cryptographic key destruction

FCS_CKM_EXT.4 Cryptographic Key Material Destruction

The TOE destroys plaintext keys and key materials when they are no longer needed (*). Table 23 shows keys and key materials that are stored in the TOE in plaintext and how to destroy them. These keys and materials are copied to the working memory of RAM when an encryption is performed. The copied data on RAM is deleted when the TOE is turned off because it is no longer needed.

(*) The DEK is stored in NVRAM1 and HDD, but it is not destroyed because it is encrypted as described in (10). The asymmetric key for TLS server certificate described in (1) is stored in the HDD, but it is not destroyed because it is encrypted with the mechanism described in (15). The public key used for the verification of firmware signature is not destroyed because it is not classified as either of secret key, private cryptographic key, or cryptographic critical security parameter.

Table 23 Methods to destroy keys	and key material stored in plaintext
Table 25 Medious to destroy keys	and key material stored in plantext

Key type	Storage	Destruction method	
KEK (Key Encryption	NVRAM2	Overwritten once with the random value	
Key)		generated using DRBG described in (14) when	
		the user requests mass delete from the	
		administrator menu on the control panel.	
TLS session key	RAM	Destroyed when the TOE is turned off.	
TLS EC Diffie-Hellman	(volatile)		
secret key			

- (4) FCS_COP.1(a) Cryptographic Operation (Symmetric encryption/decryption)

 The TOE supports AES-CBC described in [5] and AES-GCM (128-bit and 256-bit) described in [6] for the symmetric encryption/decryption of TLS. AES follows [7].
- (5) FCS_COP.1(b1) Cryptographic Operation (for signature generation/verification)

 The TOE supports RSA digital signature described in [2] for the verification of the authenticity of the firmware update. The key size is 2048-bit. The format of the signature follows RSASSA-PKCS1-v1.5 described in [2] 5.5 (f).
- (6) FCS_COP.1(b2) Cryptographic Operation (for signature generation/verification)
 When verifying the target of TLS communication, the TOE generates RSA digital signatures and elliptic curve digital signatures described in [2] and verifies with them.
 Supported RSA key sizes are 2048-bit and 3072-bit. Supported NIST elliptic curves are

P256, P384, and P521. The format of the RSA digital signature follows RSASSA-PKCS1-v1.5 described in [2] 5.5 (f). The methods of generation and verification of the elliptic curve digital signature follows [2] 6.4.

(7) FCS_COP.1(c1) Cryptographic operation (Hash Algorithm)

The TOE uses SHA256 when hashing a firmware image file for the verification of the authenticity of the firmware update. The TOE compares the SHA256 hash value and the value of the signature decrypted with RSA to verify the signature. The hash algorithm follows [8].

- (8) FCS_COP.1(c2) Cryptographic operation (Hash Algorithm)
 - The TOE supports SHA1, SHA256, and SHA384 for the hash calculation in TLS. The hash algorithms follow [8]. They are used for the calculation for the digest authentication of keyed-hash message authentication described in (11) and digital signature generation/verification.
- (9) FCS_COP.1(d) Cryptographic operation (AES Data Encryption/Decryption)
 The TOE supports AES described in [9] as the encryption method of DEK and supports
 CBC described in [10] as the block cipher mode. The key size is 256-bit. The sector number of the storage and the DEK are used to calculate the IV.
- (10) FCS_COP.1(f) Cryptographic operation (Key Encryption)

 As described in (12), the TOE encrypts DEK (256-bit) using AES described in [9]. The key size is 256-bit. Supported block cipher mode is CBC described in [10]. IV is a random number generated by AES-256 CTR DRBG described in (14).
- (11) FCS_COP.1(g) Cryptographic Operation (for keyed-hash message authentication) The TOE supports the following for the keyed-hash message authentication of TLS.
 - Key size (bit): 160, 256, and 384
 - Hash: SHA-1, SHA-256, and SHA-384
 - Hash value length (bit): 160, 256, and 384

The hash algorithm follows [11], and the keyed-hash message authentication algorithm (HMAC) follows [12].

(12) FCS_KYC_EXT.1 Key Chaining

In the TOE, the DEK and the KEK, which encrypts the DEK, are in a keychain. When the TOE is turned on without DEK chain (more specifically, when the TOE is turned on for the first time in the factory and when the TOE is turned on for the first time after mass delete is performed on the system administrator menu on the control panel), the TOE generates the DEK and KEK using DRBG described in (14). The DEK is encrypted with KEK as described in (10) and stored in NVRAM1 and HDD, and the KEK is stored in NVRAM2 in plaintext. When the TOE is turned on on other occasions, the TOE decrypts the encrypted DEK stored in NVRAM1 with the KEK retrieved from NVRAM2 as described in (10). The

length of both DEK and KEK are 256-bit. As described in (14), DRBG has sufficient amount of entropy, so the strength of both DEK and KEK is 256-bit, which means that the 256-bit strength is maintained in the key chain.

(13) FPT_KYP_EXT.1 Protection of Key and Key Material

As described in (12), when the TOE is turned on for the first time without DEK chain, the TOE generates a DEK and a KEK using DRBG described later, stores the DEK encrypted with KEK in NVRAM1 and HDD, and stores the KEK in NVRAM2 in plaintext. The DEK and KEK are not stored in other storage. NVRAM2 is not a Field-Replaceable Nonvolatile Storage Device, so plaintext keys that are part of the keychain specified by (12) is not stored in any Field-Replaceable Nonvolatile Storage Device.

(14) FCS_RBG_EXT.1 Cryptographic Operation (Random Bit Generation)

For random number generation, the TOE uses AES-256 CTR DRBG that follows [1]10.2.1. This DRBG has derivation function and reseed function, but does not have prediction resistance function. It uses a random number generated by Linux kernel /dev/random as the seed. Linux Random Number Generator (LRNG), which provides /dev/random, and the read noise of the clock counter, which is input in LRNG, are included in the entropy pool of DRBG. The noise is created by a software so that the clock counter reads at random timings. DRBG uses the seed provided by /dev/random as the entropy input and nonce, but the amount of entropy is more than 256-bit × 1.5, which is sufficient according to [1] 8.6.7.

The TOE generates the DEK and the master key of TLS session keys using the DRBG.

(15) FDP_DSK_EXT.1 Protection of Data on Disk

The TOE encrypts/decrypts each data block in the storage device. For example, when a file or metadata is written in the storage device, the data blocks that constitute the file or metadata are written and encrypted. After that, the data blocks are written in the storage device. Encryption method follows FCS_COP.1(d). The storage devices to be encrypted are field-replaceable HDD and NVRAM1. There are no field-replaceable devices except for the HDD and NVRAM1.

The encryption/decryption described above starts to be performed when the TOE is turned on. As described in (12), the DEK to be used for encryption/decryption is generated when the TOE is turned on without an encryption key chain.

All plaintext user data and plaintext secret TSF data are encrypted because they are written in the partitions to be encrypted on the HDD and NVRAM1. The partitions not to be encrypted on the HDD and NVRAM1 store only program images, control parameters, and the DEK encrypted with KEK in the method specified in (10). Plaintext user data and plaintext secret TSF data is not stored in those partitions. As described in (12), the DEK is encrypted when the TOE is turned on without an encryption key chain. NVRAM2, which stores the plaintext KEK, is not a field-replaceable storage device.

7.1.7. Trusted Communications

(1) FCS HTTPS EXT.1 HTTPS selected

There is a setting that turns all communication traffic between the TOE and the web browser and audit server into secure channels using HTTPS. Only system administrators can change this setting, and it is performed on CWIS. HTTPS follows [13]. When the TOE receives a request to connect to CWIS from the web browser of a client computer, the TOE and the client computer establish the TLS negotiation and start HTTPS communication. Identification, authentication, and all remote operation on the TOE through CWIS of the client computer are performed via HTTPS communication. When the audit server the security audit log data, the TOE sends the data to the audit server via HTTPS communication.

(2) FCS_TLS_EXT.1 TLS selected

The supported TLS communication is TLS 1.2 described in [14].

The cipher suite to be used in the TLS communication is negotiated while the client and server are connected with TLS. In TLS communication, the TOE can be a client or a server depending on the function in operation. For example, the TOE acts as a server when accessing CWIS. The TOE acts as a client when sending scanned documents via email. The TOE selects an appropriate cipher suite that the TOE supports from the cipher suites suggested by the client. Cipher suites supported by the TOE are as follows:

- TLS RSA WITH AES 128 CBC SHA
- TLS_RSA_WITH_AES_256_CBC_SHA
- TLS_RSA_WITH_AES_128_CBC_SHA256
- TLS_RSA_WITH_AES_256_CBC_SHA256
- TLS ECDHE RSA WITH AES 128 CBC SHA
- TLS ECDHE RSA WITH AES 256 CBC SHA
- TLS_ECDHE_RSA_WITH_AES_128_CBC_SHA256
- TLS_ECDHE_RSA_WITH_AES_256_CBC_SHA384
- TLS_ECDHE_RSA_WITH_AES_128_GCM_SHA256
- TLS_ECDHE_RSA_WITH_AES_256_GCM_SHA384
- TLS_ECDHE_ECDSA_WITH_AES_128_CBC_SHA
- TLS_ECDHE_ECDSA_WITH_AES_256_CBC_SHA
- TLS_ECDHE_ECDSA_WITH_AES_128_GCM_SHA256
- TLS_ECDHE_ECDSA_WITH_AES_256_GCM_SHA384
- TLS ECDHE ECDSA WITH AES 128 CBC SHA256
- TLS_ECDHE_ECDSA_WITH_AES_256_CBC_SHA384

(3) FTP_ITC.1 Inter-TSF trusted channel

The TOE supports the following trusted communication protocols for the communication between the TOE and the audit server and the mail server. This ensures identification of the TOE's end points and protection of the channel data from disclosure and modification.

Audit server: TLS/HTTPS

Mail server: TLS

(4) FTP_TRP.1(a) Trusted path (for Administrators)

The TOE supports the following trusted communication protocols for each interface between the TOE and the remote computers of system administrators. This ensures identification of the TOE's end points and protection of the channel data from disclosure and modification.

CWIS: TLS/HTTPS

(5) FTP_TRP.1(b) Trusted path (for Non-administrators)

The TOE supports the following trusted communication protocols for each interface to access the TOE from the remote computers of general users. This ensures identification of the TOE's end points and protection of the channel data from disclosure and modification.

CWIS: TLS/HTTPS

Printing with the printer driver: TLS

7.1.8. PSTN Fax-Network Separation

(1) FDP_FXS_EXT.1 Fax separation

The TOE is equipped with a fax modem function, which enables the TOE to send/receive fax data through the public phone line.

The only supported protocol is ITU-T G3 mode.

Only the fax documents of the user are allowed to be sent/received with the fax interface. The TOE is not equipped with a data modem function, so external data communication commands cannot be received, which means the TOE cannot be accessed by unauthorized means from the fax line. Also, the TOE does not offer the function to deliver data between the public phone line and the internal network, so the data received through the public phone line is not sent to the internal network.

7.1.9. Data Clearing

(1) FDP_RIP.1(a) Subset residual information protection

When the Hard Disk Data Overwrite is enabled to be conducted after each job by a system administrator, the TOE overwrites the used document data stored in the internal HDD after each job of copy, print, scan, fax, document storage functions is finished. To control Hard Disk Data Overwrite conducted after each job, two options are available: one pass (overwriting with zero) overwrite procedure and three pass (overwriting and verification with zero / one / random number) overwrite procedure. However, when the storage encryption function is enabled, the data for overwriting (zero / one / random number) is encrypted before overwriting. A list of the used document data to be overwritten and deleted is on the internal HDD, and the TOE checks the list when it is

turned on. If used document data that has not been deleted is found on the list, Hard Disk Data Overwrite is performed.

8. ACRONYMS AND TERMINOLOGY

8.1. Acronyms

The following acronyms are used in this ST:

Acronym	Definition
CC	Common Criteria
CWIS	Centre Ware Internet Services
DRAM	Dynamic Random Access Memory
FIPS PUB	Federal Information Processing Standard publication
IIT	Image Input Terminal
IOT	Image Output Terminal
MFD	Multi Function Device
NVRAM	Non Volatile Random Access Memory
PDL	Page Description Language
PP	Protection Profile
SEEPROM	Serial Electronically Erasable and Programmable Read Only Memory
SFP	Security Function Policy
SFR	Security Functional Requirement
SMTP	Simple Mail Transfer Protocol
ST	Security Target
TOE	Target of Evaluation
TSF	TOE Security Function

8.2. Terminology

The following terms are used in this ST:

Term	Definition	
Destruction	Destruction is to delete the target so that the location of the target cannot be	
	traced from the file system and volatile memory. Overwriting of the storage of	
	the target is not included in destruction.	
KEK	Abbreviation of Key Encryption Key. In this ST, KEK is a cryptographic key to	
	encrypt the DEK.	
DEK	Abbreviation of Data Encryption Key. In this ST, DEK is a cryptographic key for	
	storage.	
Flash memory	SD or eMMC.	
Storage	Non-volatile flash memory or HDD.	
SEEP	Abbreviation of Serial Electrically Erasable PROM. A non-volatile flash memory	
	that is connected to the CPU on the controller board.	

Web UI	A service that allows users to control the TOE through the web browser of the user client.		
Mailbox	A location to store scanned documents and received fax documents.		
Wansox	Computers on the network can retrieve the stored documents from the Mailbox.		
Store Print	A print function that temporarily stores bitmap data (decomposed print data) in		
Store Time	the internal HDD of the MFD and then print out in accordance with the		
	authenticated user's instruction from the control panel.		
	The remaining data in the internal HDD of the MFD after deletion. After a		
Used document	document stored in the internal HDD is used, only its file is deleted, and the data		
data	inside remains.		
Document data	A collective term for all the data, including image data, transmitted across the		
Document data	MFD when any of copy, print, scan, fax, or document storage functions is used by		
	a general user (U.NORMAL) or an SA.		
Security audit log	The chronologically recorded data of auditable events including important events		
data	of the TOE, such as device failure, configuration change, and user operation.		
dutu	These events are traced and recorded based on when and who operated what		
	function.		
User role	A role assigned to an identified and authenticated user. The TOE defines the Key		
Oser role	Operator role, SA role, and general user role.		
Key Operator role	The authority required for the Key Operator to use the TOE.		
SA role	The authority required for an SA to use the TOE.		
U.NORMAL role	The authority required for a general user (U.NORMAL) to use the TOE.		
User identifier	Information to identify users. User ID.		
	A user ID with the Key Operator role.		
Key Operator identifier	A user 1D with the key Operator role.		
Key Operator	An authorized user who maintains the MFD and performs settings of the security		
key Operator	functions of the TOE.		
SA	An authorized user who maintains the MFD and performs settings of the security		
37	functions of the TOE. An SA account is created by the Key Operator or an SA who		
	is already registered.		
U.ADMIN	A collective term for Key Operator and SA.		
O.J. DIVILITY	CWIS is a service that allows the user to access the TOE via the web browser of		
CentreWare	the client computer. The user can confirm the status of the TOE, change settings		
Internet Services	of the TOE, and request retrieval and printing of documents.		
(CWIS)	CWIS operates on a standard web browser of Windows.		
	A function to identify the user before he/she uses each TOE function so that the		
User	TOE can limit the access to the TOE functions.		
authentication	User authentication has two modes (local authentication and remote		
agaicilication	authentication). The TOE uses local authentication.		
Local	A mode to perform user authentication of the TOE using the user information		
Authentication	registered in the MFD.		
Remote	A mode to perform user authentication of the TOE using the user information		
Authentication	registered in the external authentication server.		
Authenticution	registered in the external addictitication server.		

Hard Disk Data	A function to delete document data stored in the HDD by writing over the area of		
Overwrite	the data with certain data.		
Storage data			
encryption	A function to encrypt the storage that stores some of the assets under protection.		
Decompose	A function to analyze the data written in PDL and convert the data into bitmap		
function	data.		
December	The action of analyzing the data written in PDL and converting the data into		
Decompose	bitmap data by using the decompose function.		
	An operation mode that enables a system administrator to refer to and rewrite		
System	TOE device operation settings and security function settings in order to adjust		
administrator	those settings in accordance with the operational environment. System		
mode	administrator mode is distinguished from the operation mode that enables a		
	general user to use the MFD functions.		
A	A function to automatically log out after a specified period of time passes		
Auto Clear	without any operations performed on the control panel or CWIS.		
Customer Engineer	Customer service engineer, an engineer who maintains and repairs the MFD.		
	A person who accesses the TOE or protected property by unauthorized means.		
Attacker	Includes users who attempt access by disguising themselves as authenticated		
	users.		
	A panel on which buttons, lamps, and a touch-screen display, which are necessary		
Control panel	for MFD operations, are arranged.		
General user client	t A client for a general user.		
System	A disease Communication and a significant control of the significant contro		
administrator	A client for a system administrator. A system administrator can refer to and		
client	change the TOE setting data of the MFD via web browser.		
	A software to convert the data on a general user client into print data written in		
Printer driver	page description language (PDL), a readable format for MFD. Used on the user		
	client.		
Print data	The data written in PDL, a readable format for MFD. Print data is converted into		
Print data	bitmap data by the decompose function of the TOE.		
	The decomposed data of the data read by the copy function and the print data		
Bitmap data	transmitted sent by the print function from a user client to MFD. Bitmap data is		
	stored to the internal HDD after being compressed in a unique process.		
Original document	Texts, images and photos to be read on IIT by the copy function.		
TOE cotting date	The data created by the TOE or for the TOE and may affect the TOE security		
TOE setting data	functions. Included in the TSF data.		
Cruntographic kov	256-bit data which is automatically generated. When document data is stored to		
Cryptographic key	the storage device, it is encrypted with the cryptographic key.		
Network	A general term to indicate both external and internal networks.		
External met	The network which cannot be managed by the organization that manages the		
External network	TOE. This does not include the internal network.		
Turkeyand make	Channels between the MFD and the trusted remote servers and client computers.		
Internal network	The channels are located in the network of the organization that owns the TOE.		
1			

	The network is protected from the security risks coming from the external network.
Public telephone line/network	Line/network for sending/receiving fax data.
Fax data	Sent/received data in the public telephone line for faxes.
Certificate	Defined in ITU-T recommendation X.509. A certificate includes the data for user
	authentication (name, distinguished name, organization which the user belongs
	to, etc.), public key, expiry date, serial number, signature, etc.
Data on minimum	Minimum user password length to set the user password on the MFD control
user password	panel.
length	Included in the TOE setting data.
Key Operator	Password data for Key Operator authentication. Included in the TOE setting data.
password	
SA password	Password data for SA authentication. Included in the TOE setting data.
U.Normal	Password data for general user (U.NORMAL) authentication. Included in the TOE
password	setting data.
Data on access	The data on whether to enable/disable access denial due to authentication
denial due to	failure. They also incorporate the data on the allowable number of the failures
authentication	before access denial. Included in the TOE setting data.
failures	
Data on auditing	The data on whether to enable/disable the function to trace/record auditable
	events including important events of the TOE, such as device failure,
	configuration change, and user operation based on when and who operated
	what function. Included in the TOE setting data.
Data on user	The data on whether to enable/disable the authentication function. The
authentication	authentication function is performed using the user authentication information
	when copy, scan, fax, and print functions of MFD are performed. It also
	incorporates the data on the authentication method. Included in the TOE setting data.
Data on use of	The data on whether to enable/disable the use of password when the user
password	authentication is performed on the control panel. Included in the TOE setting
entered from MFD	data.
control panel in	dutu.
user	
authentication	
Data on Store Print	The setting data on whether to store the received print data to Private Print area
	or print it out. Included in the TOE setting data.
Data on trusted	Data on whether the general encrypted communication protocols (TLS/HTTPS
communications	and TLS) are enabled/disabled and their detailed settings and certificate,
	authentication passwords, encryption keys, and shared keys to protect
	communication data in the internal network such as document data, job
	information, security audit log data, and TOE setting data. Included in the TOE
	setting data.

Data on Customer	The data on whether to enable/disable the Customer Engineer Operation	
Engineer operation	Restriction function and the data on the maintenance password. Included in the	
restriction	TOE setting data.	
Data on Hard Disk	The data on whether to enable/disable the functions related to Hard Disk Data	
Data Cleaning	Overwrite. Included in the TOE setting data.	
Data on storage	The data on whether to enable/disable the functions related to storage data	
data encryption	encryption. Included in the TOE setting data.	
Data on date and	The time zone / summer time information and the present time data. Included in	
time	the TOE setting data.	
Data on Auto Clear	The data on whether to enable/disable the functions of Auto Clear and the	
	timing to clear on the control panel / Embedded Web Server. Included in the TOE	
	timing to clear on the control panel / Embedded Web Server. Included in the TOE setting data.	
Data on Self Test	·	
Data on Self Test	setting data.	
Data on Self Test Data on Report	setting data. The data on whether to enable/disable the Self Test function. Included in the TOE	
	setting data. The data on whether to enable/disable the Self Test function. Included in the TOE setting data.	
Data on Report	setting data. The data on whether to enable/disable the Self Test function. Included in the TOE setting data. The data on whether to enable/disable the Report Print function. Included in the	
Data on Report Print	setting data. The data on whether to enable/disable the Self Test function. Included in the TOE setting data. The data on whether to enable/disable the Report Print function. Included in the TOE setting data.	

9. REFERENCES

- [1] E. Barker , J. Kelsey, "SP 800-90A Rev.1 Recommendation for Random Number Generation UsingDeterministic Random Bit Generators," June 2015.
- [2] National Institute of Standards and Technology, "FIPS 186-4 Digital Signature Standard (DSS)," July 2013.
- [3] E. Barker, L. Chen, A. Roginsky, A. Vassilev , R. Davis, "SP 800-56A Rev. 3 Recommendation for Pair-Wise Key-Establishment Schemes Using Discrete Logarithm Cryptography," April 2018.
- [4] E. Barker, L. Chen, A. Roginsky, A. Vassilev, R. Davis , S. Simon, "SP 800-56B Rev. 2 Recommendation for Pair-Wise Key-Establishment Using Integer Factorization Cryptography," March 2019.
- [5] M. Dworkin, "SP 800-38A Recommendation for Block Cipher Modes of Operation: Methods and Techniques," December 2001.
- [6] M. Dworkin, "SP 800-38D Recommendation for Block Cipher Modes of Operation: Galois/Counter Mode (GCM) and GMAC," November 2007.
- [7] National Institute of Standards and Technology, "FIPS 197 Announcing the ADVANCED ENCRYPTION STANDARD (AES)," November 2001.
- [8] "ISO/IEC 10118-3:2004," March 2004.
- [9] "ISO/IEC 18033-3:2010," December 2010.
- [10] "ISO/IEC 10116:2017," July 2017.
- [11] National Institute of Standards and Technology, "FIPS 180-3 Secure Hash Standard (SHS)," March 2012.
- [12] National Institute of Standards and Technology, "FIPS 198-1 The Keyed-Hash Message Authentication Code (HMAC)," July 2008.
- [13] "RFC2818 HTTP Over TLS," May 2000.
- [14] "RFC5246 The Transport Layer Security (TLS) Protocol Version 1.2," August 2008.

10. Appendix 1. Target models configuration table

There are two configurations according to the combinations of the MFD options.

- A) Configuration with Scan as standard features
- B) Configuration with Scan as optional features

A) Configuration with Scan as standard features

The table below shows the combinations of the MFD, fax option, and guidance that configure the TOE.

Table A

Destination	MFD	Fax Kit	Guidance	Product
Japan	NC100559	-	ME8355J1-2	DocuCentre-VII C2273 PFS
			ME8390J1-1_20191209	with Data Security
Japan	NC100559	-	ME8355J1-2	DocuCentre-VII C3373 PFS
			ME8390J1-1_20191209	with Data Security
Japan	NC100559	-	ME8355J1-2	ApeosPort-VII C2273 PFS
			ME8390J1-1_20191209	with Data Security
Japan	NC100559	-	ME8355J1-2	ApeosPort -VII C3373 PFS
			ME8390J1-1_20191209	with Data Security
Japan	NC100560	-	ME8355J1-2	DocuCentre-VII C4473 PFS
			ME8390J1-1_20191209	with Data Security
Japan	NC100560	-	ME8355J1-2	DocuCentre-VII C5573 PFS
			ME8390J1-1_20191209	with Data Security
Japan	NC100560	-	ME8355J1-2	ApeosPort-VII C4473 PFS
			ME8390J1-1_20191209	with Data Security
Japan	NC100560	-	ME8355J1-2	ApeosPort -VII C5573 PFS
			ME8390J1-1_20191209	with Data Security
Japan	NC100561	-	ME8355J1-2	DocuCentre-VII C6673 PFS
			ME8390J1-1_20191209	with Data Security
Japan	NC100561	-	ME8355J1-2	DocuCentre-VII C7773 PFS
			ME8390J1-1_20191209	with Data Security
Japan	NC100561	-	ME8355J1-2	ApeosPort-VII C6673 PFS
			ME8390J1-1_20191209	with Data Security
Japan	NC100561	-	ME8355J1-2	ApeosPort -VII C7773 PFS
			ME8390J1-1_20191209	with Data Security
Japan	NC100562	-	ME8355J1-2	ApeosPort-VII C3373 PFS-
			ME8390J1-1_20191209	2TS with Data Security
Japan	NC100563	-	ME8355J1-2	ApeosPort -VII C5573 PFS-2TS
			ME8390J1-1_20191209	with Data Security
Overseas	TC101310	EC103747	ME8351E2-2	ApeosPort-VII C2273 CPS w/
			ME8390E2-1_20191209	4TM with Fax

Overseas	TC101311	EC103747	ME8351E2-2	ApeosPort-VII C3372 CPS w/
			ME8390E2-1_20191209	4TM with Fax
Overseas	TC101312	EC103747	ME8351E2-2	ApeosPort-VII C3373 CPS w/
			ME8390E2-1_20191209	4TM with Fax
Overseas	TC101313	EC103747	ME8351E2-2	DocuCentre-VII C4473 CPS w/
			ME8390E2-1_20191209	4TM with Fax
Overseas	TC101314	EC103747	ME8351E2-2	DocuCentre-VII C5573 CPS w/
			ME8390E2-1_20191209	4TM with Fax
Overseas	TC101315	EC103747	ME8351E2-2	ApeosPort-VII C4473 CPS w/
			ME8390E2-1_20191209	4TM with Fax
Overseas	TC101316	EC103747	ME8351E2-2	ApeosPort-VII C5573 CPS w/
			ME8390E2-1_20191209	4TM with Fax
Overseas	TC101320	EC103747	ME8351E2-2	ApeosPort-VII C2273 CPS w/
			ME8390E2-1_20191209	TTM with Fax
Overseas	TC101321	EC103747	ME8351E2-2	ApeosPort-VII C3372 CPS w/
			ME8390E2-1_20191209	TTM with Fax
Overseas	TC101322	EC103747	ME8351E2-2	ApeosPort-VII C3373 CPS w/
			ME8390E2-1_20191209	TTM with Fax
Overseas	TC101323	EC103747	ME8351E2-2	DocuCentre-VII C4473 CPS w/
			ME8390E2-1_20191209	TTM with Fax
Overseas	TC101324	EC103747	ME8351E2-2	DocuCentre-VII C5573 CPS w/
			ME8390E2-1_20191209	TTM with Fax
Overseas	TC101325	EC103747	ME8351E2-2	ApeosPort-VII C4473 CPS w/
			ME8390E2-1_20191209	TTM with Fax
Overseas	TC101326	EC103747	ME8351E2-2	ApeosPort-VII C5573 CPS w/
			ME8390E2-1_20191209	TTM with Fax
Overseas	TC101327	EC103747	ME8351E2-2	DocuCentre-VII C6673 CPS w/
			ME8390E2-1_20191209	TTM with Fax
Overseas	TC101328	EC103747	ME8351E2-2	DocuCentre-VII C7773 CPS w/
			ME8390E2-1_20191209	TTM with Fax
Overseas	TC101329	EC103747	ME8351E2-2	ApeosPort-VII C6673 CPS w/
			ME8390E2-1_20191209	TTM with Fax
Overseas	TC101330	EC103747	ME8351E2-2	ApeosPort-VII C7773 CPS w/
			ME8390E2-1_20191209	TTM with Fax

B) Configuration with Scan as optional features

The table below shows the combinations of the MFD, fax option, and guidance that configure the TOE.

Table B

Destination	MFD	Fax Kit	Guidance	Product
Japan	NC100558	QC100184	ME8355J1-2	DocuCentre-VII C2273 P
			ME8390J1-1_20191209	with Data Security, Scan, Fax
Japan	NC100558	QC100184	ME8355J1-2	DocuCentre-VII C3373 P

Fuji Xerox VII C7773/C6673/C5573/C4473/C3373/C3372/C2273 Security Target

			ME8390J1-1_20191209	with Data Security, Scan, Fax
Overseas	TC101307	EC103747	ME8351E2-2	DocuCentre-VII C2273 CP w/
			ME8390E2-1_20191209	4TM
				with Scan, Fax
Overseas	TC101308	EC103747	ME8351E2-2	DocuCentre-VII C3372 CP w/
			ME8390E2-1_20191209	4TM
				with Scan, Fax
Overseas	TC101309	EC103747	ME8351E2-2	DocuCentre-VII C3373 CP w/
			ME8390E2-1_20191209	4TM
				with Scan, Fax
Overseas	TC101317	EC103747	ME8351E2-2	DocuCentre-VII C2273 CP w/
			ME8390E2-1_20191209	TTM
				with Scan, Fax
Overseas	TC101318	EC103747	ME8351E2-2	DocuCentre-VII C3372 CP w/
			ME8390E2-1_20191209	TTM
				with Scan, Fax
Overseas	TC101319	EC103747	ME8351E2-2	DocuCentre-VII C3373 CP w/
			ME8390E2-1_20191209	TTM
				with Scan, Fax