



# Certification Report

Kazumasa Fujie, Chairman Information-technology Promotion Agency, Japan

Target of Evaluation (TOE)

range of invariant (101)		
Application Date/ID	2012-10-19 (ITC-2427)	
Certification No.	C0404	
Sponsor	RICOH COMPANY, LTD.	
TOE Name	MP C3003/C3503(Ricoh/Savin/Lanier/nashuatec/	
	Rex-Rotary/Gestetner/infotec),	
	MP C3003G/C3503G(Ricoh/Savin/Lanier)	
TOE Version	E-1.00	
PP Conformance	IEEE Std 2600.1-2009	
Assurance Package	EAL3 Augmented with ALC_FLR.2	
Developer	RICOH COMPANY, LTD.	
Evaluation Facility	ECSEC Laboratory Inc. Evaluation Center	

This is to report that the evaluation result for the above TOE is certified as follows.

2013-08-28

Takumi Yamasato, Technical Manager Information Security Certification Office IT Security Center, Technology Headquarters

**Evaluation Criteria, etc.:** This TOE is evaluated in accordance with the following standards prescribed in the "IT Security Evaluation and Certification Scheme."

- Common Criteria for Information Technology Security Evaluation Version 3.1 Release 3
- Common Methodology for Information Technology Security Evaluation Version 3.1 Release 3

#### Evaluation Result: Pass

"MP C3003/C3503(Ricoh/Savin/Lanier/nashuatec/Rex-Rotary/Gestetner/infotec), MP C3003G/C3503G(Ricoh/Savin/Lanier)" has been evaluated based on the standards required, in accordance with the provisions of the "Requirements for IT Security Certification" by Information-technology Promotion Agency, Japan, and has met the specified assurance requirements.

## Notice:

This document is the English translation version of the Certification Report published by the Certification Body of Japan Information Technology Security Evaluation and Certification Scheme.

## Table of Contents

1. E	xecutive Summary	1
1.1	Product Overview	1
1	.1.1 Assurance Package	1
1	.1.2 TOE and Security Functionality	1
1	.1.2.1 Threats and Security Objectives	2
1	.1.2.2 Configuration and Assumptions	2
1	.1.3 Disclaimers	2
1.2	Conduct of Evaluation	2
1.3	Certification	3
2. Id	dentification	4
3. Se	ecurity Policy	5
3.1	Security Function Policies	6
3	3.1.1 Threats and Security Function Policies	6
3	3.1.1.1 Threats	6
3	3.1.1.2 Security Function Policies against Threats	7
3	3.1.2 Organisational Security Policies and Security Function Policies	9
3	3.1.2.1 Organisational Security Policies	9
3	3.1.2.2 Security Function Policies to Organisational Security Policies	9
4. As	ssumptions and Clarification of Scope	12
4.1	Usage Assumptions	12
4.2	Environmental Assumptions	12
4.3	Clarification of Scope	14
5. A	rchitectural Information	15
5.1	TOE Boundary and Components	15
5.2	IT Environment	17
6. D	ocumentation	18
7. E	valuation conducted by Evaluation Facility and Results	21
7.1	Evaluation Approach	21
7.2	Overview of Evaluation Activity	21
7.3	IT Product Testing	22
7	7.3.1 Developer Testing	22
7	7.3.2 Evaluator Independent Testing	24
7	7.3.3 Evaluator Penetration Testing	27
7.4	Evaluated Configuration	28
7.5	Evaluation Results	29
7.6	Evaluator Comments/Recommendations	29
8. C	ertification	30
8.1	Certification Result	30

8	3.2 Recomm	endations	30
9.	Annexes		31
10.	Security T	Carget	31
11.	Glossary.		32
12.	Bibliograp	ohy	34

#### 1. Executive Summary

This Certification Report describes the content of the certification result in relation to IT Security Evaluation of "MP C3003/C3503(Ricoh/Savin/Lanier/nashuatec/Rex-Rotary/Gestetner/infotec), MP C3003G/C3503G(Ricoh/Savin/Lanier)" (hereinafter referred to as "this TOE") developed by RICOH COMPANY, LTD., and the evaluation of the TOE was finished on 2013-08 by ECSEC Laboratory Inc. Evaluation Center (hereinafter referred to as the "Evaluation Facility"). It is intended to report to the sponsor, RICOH COMPANY, LTD., and provide security information to consumers and procurement personnel who are interested in this TOE.

Readers of the Certification Report are advised to read the Security Target (hereinafter referred to as the "ST") that is the appendix of this report together. Especially, details of security functional requirements, assurance requirements and rationale for sufficiency of these requirements of this TOE are described in the ST.

This Certification Report assumes "general consumers and procurement personnel who purchase this TOE that is commercially available" to be readers. Note that the Certification Report presents the certification result based on assurance requirements to which this TOE conforms, and does not guarantee an individual IT product itself.

#### 1.1 Product Overview

An overview of the TOE functions and operational conditions is described as follows. Refer to Chapter 2 and subsequent chapters for details.

#### 1.1.1 Assurance Package

Assurance Package of this TOE is EAL3 augmented with ALC FLR.2.

#### 1.1.2 TOE and Security Functionality

This TOE is a digital Multi Function Product (hereafter "MFP") made by RICOH COMPANY, LTD., which provides the functions of copy, scanner, printer, and fax (option) for digitising paper-based documents, document management, and printing.

This MFP is an IT product which incorporates each function of scanner, printer, and fax with Copy Function, and is generally connected to an office LAN and used for inputting, storing, and outputting documents.

This TOE provides Security Functions required for IEEE Std 2600.1-2009 [14], which is a Protection Profile (hereafter, "conformance PP") for digital MFPs, and also provides the Security Functions to accomplish the necessary security policy for an organisation which manages the TOE.

For these security functionalities, the evaluation for the validity of the design policy and the correctness of the implementation is conducted in the scope of the assurance package. The next clause describes the assumed threats and assumptions in this TOE.

#### 1.1.2.1 Threats and Security Objectives

This TOE assumes the following threats and provides the Security Functions to counter them.

For protected assets such as the documents that the TOE handles and the setting information relevant to the Security Functions, there are threats of disclosure and tampering caused by unauthorised access to both the TOE and the communication data on the network.

This TOE provides the Security Functions to prevent those protected assets from unauthorised disclosure and tampering.

#### 1.1.2.2 Configuration and Assumptions

The evaluated product is assumed to be operated under the following configuration and assumptions.

This TOE is equipped with Fax Controller Unit (hereafter, "FCU"), which provides Fax Function for the MFP.

It is assumed that this TOE is located in an environment where physical components and interfaces of the TOE are protected from the unauthorised access. For the operation, the TOE shall be properly configured, maintained, and managed according to the guidance documents.

#### 1.1.3 Disclaimers

This TOE is assumed to be operated while the following functions are deactivated. The case that the TOE is operated with these settings changed is not included in the assurance provided by this evaluation:

- Maintenance Function
- IP-Fax and Internet Fax Function
- Authentication methods except for Basic Authentication (when Basic Authentication is applied) and Windows Authentication using Kerberos Authentication method (when External Authentication is applied)

#### 1.2 Conduct of Evaluation

Under the IT Security Evaluation and Certification Scheme that the Certification Body operates, the Evaluation Facility conducted IT security evaluation, and completed on 2013-08 based on functional requirements and assurance requirements of this TOE according to the publicised documents "IT Security Evaluation and Certification Scheme"[1], "Requirements for IT Security Certification"[2], and "Requirements for Approval of IT Security Evaluation Facility"[3] provided by the Certification Body.

#### 1.3 Certification

The Certification Body verified the Evaluation Technical Report [13] prepared by the Evaluation Facility and evaluation evidence materials, and confirmed that the TOE evaluation was conducted in accordance with the prescribed procedure. The Certification Body confirmed that the TOE evaluation had been appropriately conducted in accordance with the CC ([4][5][6] or [7][8][9]) and the CEM (either of [10][11]). The Certification Body prepared this Certification Report based on the Evaluation Technical Report submitted by the Evaluation Facility and fully concluded certification activities.

#### 2. Identification

This TOE is identified as follows:

TOE Name: MP C3003/C3503(Ricoh/Savin/Lanier/nashuatec/Rex-Rotary/

Gestetner/infotec), MP C3003G/C3503G(Ricoh/Savin/Lanier)

TOE Version: E-1.00

Developer: RICOH COMPANY, LTD.

Users can verify that a product is this TOE, which is evaluated and certified, by the following means.

According to the procedures described in the guidance documents, users can confirm that the installed product is this evaluated TOE by comparing the names that are displayed on the MFP exterior and the versions of each component, which constitutes the TOE, displayed on the Operation Panel of the TOE with the applicable descriptions in the list of the TOE configuration items described in the guidance documents.

## 3. Security Policy

This chapter describes security function policies and organisational security policies.

The TOE provides the Security Functions to counter the unauthorised access to the stored documents in the MFP, and to protect the communication data on the network.

For meeting the organisational security policies, the TOE provides the functions to overwrite the internal stored data, to encrypt the stored data in an HDD, and to prevent the unauthorised access through telephone lines via fax I/F.

For each setting that is relevant to the above mentioned Security Functions, only administrators are permitted to set configurations in order to prevent the deactivation and unauthorised use of the Security Functions.

Tables 3-1 and 3-2 show the protected assets for the Security Functions of this TOE.

Table 3-1 TOE Protected Assets (user data)

Туре	Asset
Document information	Digitised documents, deleted documents, temporary documents and their fragments under the TOE control.
Function information	Active Job executed by users. (Hereafter, referred to as "user job".)

Table 3-2 TOE Protected Assets (TSF data)

Туре	Asset
Protected data	The information that shall be protected from changes by users without edit permission; it includes Login user name, Number of Attempts before Lockout, year/month/day setting, time setting, Minimum Character No. of password, etc. (Hereafter, referred to as "TSF protected data".)
Confidential data	The information that shall be protected from changes by users without edit permission, and also shall be protected from reading by users without viewing permission; it includes Login password, audit log, and HDD cryptographic key.  (Hereafter, referred to as "TSF confidential data".)

#### 3.1 Security Function Policies

The TOE possesses the security functions to counter the threats shown in Chapter 3.1.1 and to meet the organisational security policies shown in Chapter 3.1.2.

## 3.1.1 Threats and Security Function Policies

#### 3.1.1.1 Threats

This TOE assumes the threats shown in Table 3-3 and provides the functions as countermeasures against them. Although threats are expressed differently from the conformance PP, the evaluation process confirmed the equivalence of both threats.

Table 3-3 Assumed Threats

Identifier	Threat	
T.DOC.DIS	Documents under the TOE management may be	
(Document disclosure)	disclosed to persons without a login user name, or to	
	persons with a login user name but without an access	
	permission to the document.	
T.DOC.ALT	Documents under the TOE management may be altered	
(Document alteration)	by persons without a login user name, or by persons	
	with a login user name but without an access	
	permission to the document.	
T.FUNC.ALT	User jobs under the TOE management may be altered	
(User job alteration)	by persons without a login user name, or by persons	
	with a login user name but without an access	
	permission to the user job.	
T.PROT.ALT	TSF Protected Data under the TOE management may	
(Alteration of TSF	be altered by persons without a login user name, or by	
protected data)	persons with a login user name but without an access	
	permission to the TSF Protected Data.	
T.CONF.DIS	TSF Confidential Data under the TOE management	
(Disclosure of TSF	may be disclosed to persons without a login user name,	
confidential data)	or to persons with a login user name but without an	
	access permission to the TSF Confidential Data.	
T.CONF.ALT	TSF Confidential Data under the TOE management	
(Alteration of TSF	may be altered by persons without a login user name, or	
confidential data)	by persons with a login user name but without an access	
	permission to the TSF Confidential Data.	

<sup>\* &</sup>quot;Persons with a login user name" mean persons who are permitted to use the TOE.

#### 3.1.1.2 Security Function Policies against Threats

All threats shown in Table 3-3 describe breaches (viewing or alteration) of user data and TSF data caused by persons who are not permitted users for the TOE, or by persons who do not have any valid authorities.

These threats are countered by the following Security Functions:

#### (1) User identification and authentication

The TOE verifies that a person who attempts to use the TOE is an authorised TOE user. For this, the TOE refers to the user identification and authentication information that is obtained from that person. If the person is confirmed as an authorised TOE user, the user receives the user privileges that are set in advance in accordance with the role assigned to the user. Accordingly, this user is allowed to use the TOE. As shown in "Table 4-2 TOE Users", the roles specified by the TOE are those of normal user, MFP administrator, supervisor, and RC Gate. The entry means are the input from Operation Panel of the TOE itself, the input on a Web browser of client computers, the input via drivers when using Printer Function and LAN-Fax Transmission, and the input from RC Gate.

User identification and authentication methods for normal users are Basic Authentication and External Authentication, and either of the methods is selected when the TOE is installed. Below are the explanations of both methods for user identification and authentication. (Note that user identification and authentication for an MFP administrator and supervisor is performed on the TOE.)

#### (Basic Authentication)

A user is required to enter his or her login user name and password, and the TOE confirms that the entered data are identical to the user authentication data managed internally by the TOE. In addition, as a means to ensure the necessary functional strength, the following functions are provided:

- If users fail to be authenticated consecutively until reaching the specified number of times set by the MFP administrator, the user accounts are forced to be locked out. (The user accounts cannot be used until the lockout time elapses or the lockout is released.)
- The login passwords are required, when they are set, to be composed of more than the level of quality that has been established in terms of the length (number of characters) and the character types.

#### (External Authentication)

A user is required to enter his or her login user name and password. The entered login user name and password are sent to the authentication server that is connected to the TOE. The server checks if the entered data match the user authentication data that the server manages. The result of the check is sent to the TOE.

There are several user identification and authentication methods using an external authentication server, but only Windows authentication that uses Kerberos authentication is subject to the evaluation of this TOE.

A certificate is used as the method for RC Gate identification and authentication. When the TOE receives a certificate from an IT device to access the TOE via RC Gate communication interface, the TOE checks if the certificate matches another certificate installed in the TOE. Only if the certificate sent from the IT device matches the one installed in the TOE so that the IT device is identified as RC Gate, the IT device whose user role is RC Gate is allowed to use the TOE.

As a means to support the Identification and Authentication Function, the following functions are provided:

- Display dummy characters in place of the entered login password on the input screen.
- After once logged in, if at any time the TOE is not operated by the user or anyone in a certain period of time, the user account will be automatically logged out.

#### (2) Access control (Access control against the user data)

For processing request by users, access control to the document information and the user jobs is performed, based on the login user names and permissions of each user role of the users. Stored documents are associated with specific information (a document user list) that stipulates which user is allowed to perform the operation (deletion, printing, and downloading, etc.). Access control to allow or deny the operation request by normal user is performed, according to the login user names and the information in the document user list. The MFP administrator is permitted to delete any stored documents, but is not permitted to perform any other operation on stored documents.

User jobs are associated with the login user names of the users that create the jobs, and the normal user who is associated with the login user name is allowed to delete the applicable job. The MFP administrator is allowed to delete all the user jobs. The supervisor and RC Gate are forbidden to perform any operations on the user data.

#### (3) Overwrite residual data

In order to protect from unauthorised access to documents that have been deleted but remain residually stored in the HDD, temporary documents and their fragments in the HDD, the residual data shall be overwritten by specified data when deleting the documents.

#### (4) Network protection

In order to prevent information leakage by being monitored via communication paths, SSL encrypted communication is used between the TOE and client computers for the operations via a Web browser, communications using Printer Function and LAN-Fax communication, and communication with RC Gate. IPsec communication and S/MIME communication are also used for the communications between the TOE and the clients.

#### (5) Security management

In order to protect the TSF data from unauthorised access beyond the user permissions, access control is performed on actions, such as viewing or altering TOE setting information, and newly creating or altering user data in accordance with the TOE user roles. As a permission policy of information alteration (modification), normal users are only authorised to alter their login passwords, and supervisor is only authorised to alter the login passwords of the supervisor and the MFP administrators. Only MFP administrators are allowed to alter the TSF data, except for the above mentioned permissions.

#### 3.1.2 Organisational Security Policies and Security Function Policies

#### 3.1.2.1 Organisational Security Policies

Organisational security policies required in use of this TOE are shown in Table 3-4. The evaluation process has confirmed that the security policies except for P.STORAGE.ENCRYPTION and P.RCGATE.COMM.PROTECT are identical to the security policies in the conformance PP.

P.STORAGE.ENCRYPTION is the security policy that assumes writing data into the HDD not in a directly readable format, and P.RCGATE.COMM.PROTECT is the security policy that assumes protecting the communication between the TOE and RC Gate.

Table 3-4 Organisational Security Policies

Identifier	Organisational Security Policy
P.USER.AUTHORIZATION	Only users with operation permission of the TOE shall
(User identification and	be authorised to use the TOE.
authentication)	
P.SOFTWARE.VERIFICATION	Procedures shall exist to self-verify executable code in
(Software verification)	the TSF.
P.AUDIT.LOGGING	The TOE shall create and maintain a log of TOE use
(Management of audit log	and security-relevant events. The audit log shall be
records)	protected from unauthorised disclosure or alteration,
	and shall be reviewed by authorised persons.
P.INTERFACE.MANAGEMENT	To prevent unauthorised use of the external interfaces of
(Management of external	the TOE, operation of those interfaces shall be
interfaces)	controlled by the TOE and its IT environment.
P.STORAGE.ENCRYPTION	The data stored on the HDD inside the TOE shall be
(Encryption of storage devices)	encrypted.
P.RCGATE.COMM.PROTECT	As for communication with RC Gate, the TOE shall
(Protection of communication	protect the communication data between itself and RC
with RC Gate)	Gate.

#### 3.1.2.2 Security Function Policies to Organisational Security Policies

The TOE provides the security functions to meet the Organisational Security Policies shown in Table 3-4.

(1) Means to support Organisational Security Policy, "P.USER.AUTHORIZATION"

This security policy requires that only officially registered TOE users be allowed to use the TOE.

The TOE implements this policy by the following Security Functions:

#### (a) User identification and authentication

Based on the user identification and authentication described in 3.1.1.2, whether a person who attempts to use the TOE is an authorised user will be verified with reference to the identification and authentication information obtained from the user. A person is provided with the user privileges that are set in advance in accordance with the role assigned to the user, so that the authorised person is allowed to use the TOE only if the person is confirmed as an authorised user.

#### (2) Means to support Organisational Security Policy, "P.SOFTWARE.VERIFICATION"

This security policy requires the validity of the TOE executable code to be self-verified. The TOE implements this policy by the following Security Functions:

#### (a) Self test

The TOE (component items except for FCU) runs a self test during the initialisation start-up after turning on the power, and it checks the integrity and the validity of executable code in the MFP control software. The self test verifies the hash values of firmware and confirms the completeness of the executable code. The test verifies each application on the basis of a signature key and confirms the validity of the executable code.

If something abnormal is recognised during the self test, an error message is displayed on the Operation Panel and the TOE stops the operations, so normal users cannot use the TOE. If no abnormal operations are recognised, the TOE continues the start-up processing and makes itself usable for the users.

As for the FCU, the TOE provides the verification information that allows the users to confirm the integrity. To use the TOE, the users need to verify the FCU based on this information.

#### (3) Means to support Organisational Security Policy, "P.AUDIT.LOGGING"

This security policy requires audit logs for the security events of the TOE to be acquired, and the audit logs to be appropriately managed.

The TOE implements this policy by the following Security Functions:

#### (a) Security audit

When auditable security events occur, the TOE generates the audit logs that consist of such items as event type, user identification, occurrence date and time, and outcome, etc. to add and save to the audit logging file. Only successfully authenticated MFP administrators are allowed to read and delete the generated audit logging file. Reading the audit logging file is executed by text format through a Web browser of client computers.

In addition, in order to record the occurrence date and time of the audit event log, the date and time information are acquired from the system clock of the TOE.

#### (4) Means to support Organisational Security Policy, "P.INTERFACE.MANAGEMENT"

This security policy requires that external interfaces (Operation Panel, LAN interface, USB interface, and telephone lines) of the TOE be appropriately managed without being used by unauthorised persons.

The TOE implements this policy by the following Security Functions:

#### (a) User identification and authentication

Based on the user identification and authentication described in 3.1.1.2, whether a person who attempts to use the TOE is an authorised user will be verified with reference to the identification and authentication information obtained from the user. A person is provided with the user privileges that are set in advance in accordance with the role assigned to the user, so that the authorised person is allowed to use the TOE only if the person is confirmed as an authorised user.

#### (b) Restricted forwarding of data to external interfaces

This function is not an implementation for active mechanism, but is addressed as architectural design of external interfaces. By its architecture, any information received from an external interface is processed by the TSF, and any information sent to an external interface is controlled by the TSF. Thus, unauthorised forwarding of data between the different external interfaces is prevented.

As for USB interfaces, unauthorised forwarding of data by using this interface is prevented by deactivating the use of USB interfaces.

#### (5) Means to support Organisational Security Policy, "P.STORAGE.ENCRYPTION"

This security policy requires that the TOE encrypt the stored contents on the HDD inside the TOE.

The TOE implements this policy by the following Security Functions:

#### (a) Stored data protection function

The encryption and decryption by AES are performed for all data written into or reading out to the HDD. When encrypting and decrypting the data, the key of 256-bits length is used. The key is created from the administrator setting an initial value and stored in the TOE.

#### (6) Means to support Organisational Security Policy, "P.RCGATE.COMM.PROTECT"

This security policy requires that any communication between the TOE and the RC Gate be protected.

The TOE implements this policy by the following Security Functions:

#### (a) Network protection

Based on the network protection functions described in 3.1.1.2, SSL encryption is applied to communications between the TOE and the RC Gate.

## 4. Assumptions and Clarification of Scope

This chapter describes the assumptions and the operational environment to operate this TOE as useful information for the assumed readers to determine the use of this TOE.

#### 4.1 Usage Assumptions

Table 4-1 shows assumptions to operate this TOE. Although assumptions are expressed differently from the conformance PP, the evaluation process confirmed the equivalence of both assumptions.

The effective performances of the TOE security functions are not assured unless these assumptions are upheld.

Table 4-1 Assumptions in Use of the TOE

Table 4-1 Assumptions in Use of the 10E		
Identifier	Assumptions	
A.ACCESS.MANAGED	According to the guidance document, the TOE is placed	
(Access management)	in a restricted or monitored area that provides	
	protection from physical access by unauthorised	
	persons.	
A.USER.TRAINING	The responsible manager of MFP trains users according	
(User training)	to the guidance document and users are aware of the	
	security policies and procedures of their organisation	
	and are competent to follow those policies and	
	procedures.	
A.ADMIN.TRAINING	Administrators are aware of the security policies and	
(Administrator	procedures of their organisation, are competent to	
training)	correctly configure and operate the TOE in accordance	
	with the guidance document following those policies and	
	procedures.	
A.ADMIN.TRUST	The responsible manager of MFP selects administrators	
(Trusted administrator)	who do not use their privileged access rights for	
	malicious purposes according to the guidance document.	

#### 4.2 Environmental Assumptions

This TOE is installed in general offices and connected to the local area networks (hereafter, "LAN"), and it is used by client computers connected to the Operation Panel of the TOE itself as well as the LAN. Figure 4-1 shows the general operational environment as assumptions of this TOE.

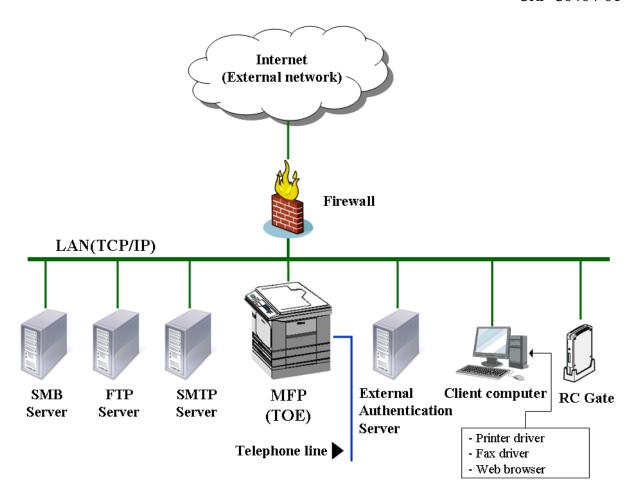


Figure 4-1 Operational Environment and Configuration

Figure 4-1 gives an example environment to handle office documents in general offices where this TOE is assumed to be used. The TOE is connected to the LAN and telephone lines.

When the TOE is connected to the LAN that is connected to an external network such as the Internet, firewalls are installed at the boundaries between the external network and the LAN to protect the LAN and the TOE from attacks that originate from the external network. The LAN is connected to server computers such as an FTP server, an SMB server, an SMTP server, and an external authentication server, and is connected to client computers and RC Gate. The LAN performs the communication for the TOE to gather data such as documents and a variety of information.

The operation of the TOE includes both cases of using the Operation Panel of the TOE and using client computers. Installing printer drivers or fax drivers in client computers enables to process printing via the local area network from the client computers.

Although the reliability of hardware and software shown in this configuration is outside the scope of this evaluation, it is assumed to be trustworthy.

Table 4-2 shows the associated users to use of the TOE in this environment.

Table 4-2 TOE Users

User Definition		Explanation
Normal user		A user who is allowed to use the TOE. A
		normal user is provided with a login user
		name and can use normal functions of MFP.
Administrator	Supervisor	A user who is authorised to modify the login
		password of the MFP administrator.
	MFP	A user who is allowed to manage the TOE
	administrator	and performs the management operations
		such as user data management of normal
		user, device management, file management,
		and network management.
RC Gate		An IT device connected to networks. This
		device is for operations such as collecting
		data via the RC Gate communication
		interface, so that @Remote can be
		performed, which is a set of remote diagnosis
		maintenance services for the TOE.

As shown in Table 4-2, the TOE users are classified into normal user, administrator, and RC Gate. According to the roles, administrators shall be identified as supervisor and MFP administrator. The users shown in Table 4-2 are direct users of the TOE. There is also a responsible manager of the MFP who, as an indirect TOE user, is authorised to select the MFP administrator and supervisor. The responsible manager of MFP is assumed to be an organisational manager in the operational environment.

### 4.3 Clarification of Scope

The scope of this TOE covers the entire products as sold to users that are equipped with the FCU, which provides Fax Function to the MFP. The FCU is included as an optional feature, and the developer installs it on the MFP in the user's environment. Following performance check(s), the MFP as the TOE is delivered to the user.

#### Architectural Information

This chapter explains the scope of this TOE and the main components (subsystems).

#### 5.1 TOE Boundary and Components

Figure 5-1 shows the composition of the TOE. The TOE is the entire MFP product.

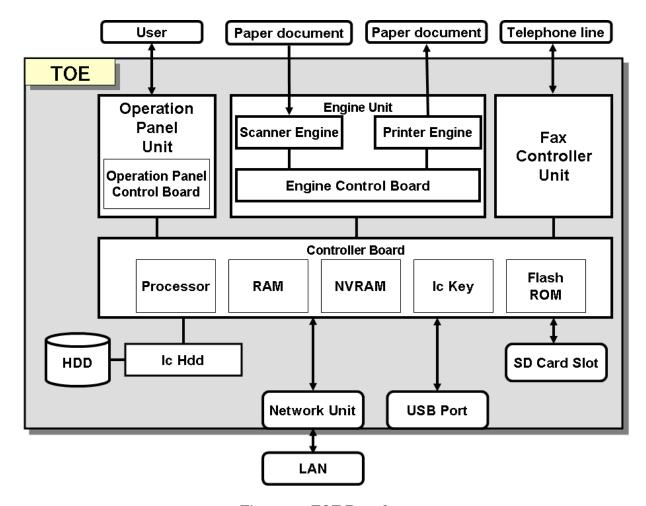


Figure 5-1 TOE Boundary

As shown in Figure 5-1, the TOE consists of the following hardware: Operation Panel Unit, Engine Unit, Fax Controller Unit, Controller Board, HDD, Ic Hdd, Network Unit, USB Port, and SD Card Slot. The general description of each configuration item is described as follows:

#### [Operation Panel Unit (hereafter, referred to as "Operation Panel")]

The Operation Panel is an interface device that the TOE users use for the TOE operation. It features the following devices: key switches, LED indicators, an LCD touch screen, and Operation Control Board.

#### [Engine Unit]

The Engine Unit contains a Scanner Engine that is an input device to read paper documents, Printer Engine that is an output device to print and eject paper documents, and Engine Control Board that controls each engine.

#### [Fax Controller Unit]

The Fax Controller Unit is a unit that has a modem function and sends or receives fax data to and from other fax devices with G3 standard when connected to a telephone line. FCU is the identifier of the Fax Unit among the components that constitute the TOE.

#### [Controller Board]

The Controller Board is a device that contains Processors, RAM, NVRAM, Ic Key and FlashROM. The following describes the components of the Controller Board:

- Processor
  - A semiconductor chip which carries out the basic arithmetic processing of MFP operations.
- RAM
  - A volatile memory medium which is used as the image data.
- NVRAM
  - A non-volatile memory medium which stores the MFP control data to configure the MFP operation.
- Ic Key
  - A security chip which has the function of a random number generation and cryptographic key generation. It is used to detect alteration of the MFP Control Software.
- FlashROM
  - A non-volatile memory medium in which the MFP Control Software is installed.

#### [HDD]

The HDD is a hard disk drive which image data and user data to be used for identification and authentication are written into.

#### [Ic Hdd]

The Ic Hdd is a security chip that has the functions to encrypt the information stored into the HDD and decrypt the information read from the HDD.

#### [Network Unit]

The Network Unit is an external interface to an Ethernet (100BASE-TX/10BASE-T) LAN.

#### [USB Port]

The USB Port is an external interface to connect a client computer to the TOE for printing directly from client computers. This interface is disabled at the time of installation.

#### [SD Card Slot]

The SD Card Slot is used for inserting an SD Card. The SD Card Slots are inside and on the front of the MFP. The SD Card Slot on the front of the device is disabled at the time of operation, and the SD Card is not operated by hand in normal operation.

#### 5.2 IT Environment

The TOE is connected to the LAN and communicates with server computers, such as an FTP server, an SMB server, an SMTP server, and an external authentication server, as well as with RC Gate and client computers. The TOE communicates with fax devices via the telephone line.

The client computer belonging to LAN uses the TOE through the printer driver, the fax driver, and the Web browser. The client computer performs not only communication of document data to the TOE, but also an operation of some management functions and status checking of the TOE via the Web browser.

#### 6. Documentation

The identification of documents attached to this TOE is listed below. There are four sets of the guidance documents of this TOE. Each of them is used in accordance with the sales area and/or sales company in which the TOE is sold. There are differences between the document sets in English, organisation of the documents, regulation depending on a country or area, etc. However, the equivalency of the security-relevant contents between them is confirmed by the evaluation process.

TOE users are required to fully understand and comply with the following documents in order to uphold the assumptions.

[English version-1] (Product attached documents for North America)

Document Name	Version
MP C3003/C3503/C4503/C5503/C6003 series	D146-7502
User Guide	
MP C3003/C3503/C4503/C5503/C6003 series	D146-7512
Read This First	
Notes for Users	D146-7581
SOFTWARE LICENSE AGREEMENT	D645-7901
Notes for Security Guide	D143-7348
Notes for Administrators: Using this Machine in a Network	D146-7577
Environment Compliant with IEEE Std. 2600.1 <sup>TM</sup> -2009	
Notes on Security Functions	D146-7587
Manuals	D146-7880
MP C3003/C3503/C4503/C5503/C6003 series	
Printer/Scanner Drivers and Utilities	D146-7852
RICOH MP C3003/C3503 series LANIER MP C3003/C3503 series	
SAVIN MP C3003/C3503 series	
Help	83NHCMEN
	Z1.20 v140

## [English version-2] (Product attached documents for U.S. Government)

Document Name	Version
MP C3003/C3503/C4503/C5503/C6003 series	D146-7502
User Guide	
MP C3003/C3503/C4503/C5503/C6003 series	D146-7512
Read This First	
Notes for Users	D146-7581
SOFTWARE LICENSE AGREEMENT	D645-7901
Notes for Security Guide	D143-7348
Notes for Administrators: Using this Machine in a Network	D146-7577
Environment Compliant with IEEE Std. 2600.1 <sup>TM</sup> -2009	
Notes on Security Functions	D146-7587
Manuals	D146-7880
MP C3003/C3503/C4503/C5503/C6003 series	
Printer/Scanner Drivers and Utilities	D146-7852
RICOH MP C3003/C3503 series LANIER MP C3003/C3503 series	
SAVIN MP C3003/C3503 series	
Help	83NHCMEN
	Z1.20 v140

## [English version-3] (Product attached documents for Europe)

Document Name	Version
MP C3003/C3503/C4503/C5503/C6003 series	D146-7511
Read This First	
Notes for Users	D146-7582
SOFTWARE LICENSE AGREEMENT	D645-7901
Notes for Security Guide	D143-7347
Notes for Administrators: Using this Machine in a Network	D146-7577
Environment Compliant with IEEE Std. 2600.1 <sup>TM</sup> -2009	
Notes on Security Functions	D146-7587
Manuals	D146-7883
MP C3003/C3503/C4503/C5503/C6003 series	
A	
Printer/Scanner Drivers and Utilities	D146-7854
RICOH MP C3003/C3503 series MP C3003/C3503 series	
infotec MP C3003/C3503 series	
Help	83NHCMEN
	Z1.20 v140

## [English version-4] (Product attached documents for Asia Pacific)

Document Name	Version
MP C3003/C3503/C4503/C5503/C6003 series	D146-7502
User Guide	
MP C3003/C3503/C4503/C5503/C6003 series	D146-7515
Read This First	
Notes for Users	D146-7581
SOFTWARE LICENSE AGREEMENT	D645-7901
Notes for Security Guide	D143-7348
Notes for Administrators: Using this Machine in a Network	D146-7577
Environment Compliant with IEEE Std. 2600.1 <sup>TM</sup> -2009	
Notes on Security Functions	D146-7587
Manuals	D146-7880
MP C3003/C3503/C4503/C5503/C6003 series	
Printer/Scanner Drivers and Utilities	D146-7856
RICOH MP C3003/C3503 series Gestetner MP C3003/C3503 series	
LANIER MP C3003/C3503 series	
Help	83NHCMEN
	Z1.20 v140

#### 7. Evaluation conducted by Evaluation Facility and Results

#### 7.1 Evaluation Approach

Evaluation was conducted by using the evaluation methods prescribed in the CEM in accordance with the assurance components in the CC Part 3. Details for evaluation activities were reported in the Evaluation Technical Report. The Evaluation Technical Report explains the summary of this TOE as well as the content of the evaluation and the verdict of each work unit in the CEM.

#### 7.2 Overview of Evaluation Activity

The history of the evaluation conducted is described in the Evaluation Technical Report as follows.

The evaluation has started on 2012-10 and concluded upon completion of the Evaluation Technical Report dated 2013-08. The Evaluation Facility received a full set of evaluation deliverables necessary for evaluation provided by the developer, and examined the evidence in relation to a series of evaluation conducted. Additionally, the evaluator directly visited the development sites on 2013-02, 2013-04, 2013-05 and 2013-06, and examined procedural status conducted in relation to each work unit for the operation in life-cycle support, such as configuration management and development security by investigating records and interviewing staff. For the other development sites, the site visits have been omitted and the Evaluation Facility determined that the examination details on those of the past CC-certified products could be reused.

Further, the evaluator conducted the sampling check of the developer testing and the evaluator testing by using the developer testing environment at the developer site on 2013-04 and 2013-05.

#### 7.3 IT Product Testing

The evaluator confirmed the validity of the testing that the developer had performed. As a result of the evidence shown in the process of the evaluation and the verification results of the testing performed by the developer, the evaluator performed the reproducibility testing, additional testing, and penetration testing based on vulnerability assessments judged to be necessary.

#### 7.3.1 Developer Testing

The evaluator evaluated the integrity of the developer testing that the developer performed and the documentation of actual testing results. The content of the developer testing evaluated by the evaluator is explained as follows.

#### (1) Developer Testing Environment

Figure 7-1 shows the testing configuration performed by the developer, and Table 7-1 shows the main configuration items.

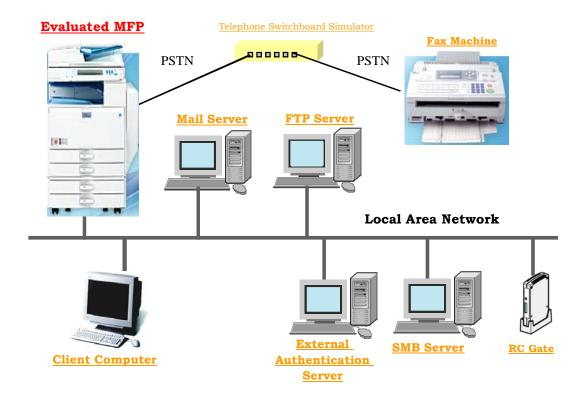


Figure 7-1 Configuration of the Developer Testing

Table 7-1 Test Configurations

Detail
- Ricoh MP C3003
Version E-1.00
OS: Windows XP Pro SP3 /
Windows 7 Ultimate/Professional
Windows Vista Business SP2
Web browser: Internet Explorer 6/7/8/9
Printer driver: PCL6 Driver Ver.1.0.0.0
LAN-Fax driver: LAN-FAX Driver Ver.1.0.0.0
SMTP Server Function of Windows Server 2003 SP2
FTP Server Function of Windows Server 2003 SP2
FTP Server Function of Linux(Fedora8)
SMB Server Function of Windows Server 2003 SP2
Windows Server 2008 SP2
VE-A150 (Damagania Companytion)
XF-A150 (Panasonic Corporation)

Although the TOE used in the developer testing is a model of several MFPs that are identified in the ST, other models are OEM products of the MFP used in the testing. They are the same models but have different product names, or they only have a difference in printing speed; their Security Functions are identical.

As mentioned above, the evaluator judged that the model of "Ricoh MP C3003" selected as the target for the developer testing is consistent with the descriptions in the ST and covers the TOE configurations identified in the ST. The evaluator also judged that the developer testing was performed in the same TOE testing environment as the TOE configuration identified in this ST.

#### (2) Summary of the Developer Testing

A summary of the developer testing is as follows.

#### (a) Developer Testing Outline

An outline of the developer testing is as follows.

#### <Developer Testing Approach>

The testing approaches consisted of:

- stimulating the assumed external interfaces (Operation Panel, Web browser, and so on) in normal use of the TOE, and visually observing the results
- analysing the generated audit log and the logging data for debug
- checking the communication protocols between client computers/each server and the TOE with packet capture
- executing anomaly simulation tests to generate abnormal events by altering a part of the TSF implementation, and so on

#### <Content of the Performed Developer Testing>

The expected values of testing results described in testing specifications which are provided in advance by the developer were compared to the values of the actual developer testing results described in the testing result reports which are also provided by the developer. As a result, it was found that the values of the actual testing results are in conformity to those of the expected testing results.

#### (b) Scope of the Performed Developer Testing

The developer testing was performed on approximately 750 items by the developer.

By the coverage analysis, it was verified that all security functions and external interfaces described in the functional specification had been tested. By the depth analysis, it was verified that all the subsystems and subsystem interfaces described in the TOE design had been sufficiently tested.

#### (c) Result

The evaluator confirmed an approach of the performed developer testing and the legitimacy of tested items, and confirmed consistencies between the testing approach described in the testing plan and the actual testing approach.

The evaluator confirmed consistencies between the testing results expected by the developer and the actual testing results performed by the developer.

#### 7.3.2 Evaluator Independent Testing

The evaluator performed the sample testing to reconfirm the execution of the security functions by the testing items extracted from the developer tests, and the evaluator performed the evaluator independent testing (hereinafter referred to as the "independent testing") to gain further assurance that security functions are certainly implemented, based on the evidence shown in the process of the evaluation.

The independent testing performed by the evaluator is explained below.

#### (1) Independent Testing Environment

The configuration of the testing performed by the evaluator was the same as the configuration of the developer testing as shown in Figure 7-1.

#### (2) Summary of Independent Testing

A summary of the Independent testing is as follows.

#### (a) Independent Testing Viewpoints

The viewpoints for the independent testing that the evaluator designed from the developer testing and the provided evaluation evidential materials are shown below.

#### <Independent Testing Viewpoints>

- 1. For TSFI that has many types of input parameters and to which the developer testing is insufficient in terms of completeness, the testing items such as parameter scheme, boundary values, and abnormal values are added.
- 2. For execution timing of several TSFs and combination of execution, the testing items to which conditions are added are performed.
- 3. The testing items to which the different variation from the developer testing is added are performed in regard to procedures of exception and cancellation.
- 4. The testing items are selected in the sampling testing from the following viewpoints:

- The testing items are selected to include all of TSFs and TSFIs in terms of completeness.
- The testing items are selected to cover the different testing approaches and testing environments.
- The testing items involving TSFI that meet many of the SFRs are mainly selected in order to conduct tests efficiently.
- Considering the functionality difference from the similar products that have been CC-certified, the testing items for TSFs which are newly added in this TOE are preferably selected.

#### (b) Independent Testing Outline

An outline of the independent testing that the evaluator performed is as follows.

#### <Independent Testing Approach>

In setting the different initialisation and the different parameters from the developer testing, the independent testing approaches consisted of:

- stimulating the assumed external interfaces (Operation Panel, Web browser, and so on) in normal use of the TOE, and visually observing the results
- analysing the generated audit log
- checking the communication protocols between client computers/each server and the TOE with packet capture, and so on

#### <Content of the Performed Independent Testing >

Based on the viewpoints of the independent testing, 15 items for the independent testing and 26 items for the sampling testing were performed.

The outline of the main independent testing performed and corresponding viewpoints are shown in Table 7-2.

Table 7-2 Viewpoints for the Independent Testing

Viewpoints for the Independent Testing	Outline of the Independent Testing
1	- By changing the authentication method and
	conditions, confirmed that the behaviours concerning
	the user account lock were as specified.
	- Confirmed that the access control was performed as
	specified when operating the internally stored
	documents from several interfaces.
2	- Confirmed that the lockout process of accounts was
	performed as specified while normal users and
	administrators simultaneously log on.
	- Confirmed that the behaviours were as specified when
	user accounts were deleted while login status was
	maintained or when user privileges were changed.
3	- Confirmed that the exception procedures were
	performed as specified if the TOE's boot sequence
	started while the HDD data had been corrupted.
	- Confirmed that the variously assumed exception
	procedures were performed as specified when an
	external authentication server was used.
	- Confirmed that the S/MIME and IPsec procedures
	were performed as specified when using the expired certificates.
	- Confirmed that the TOE's exception procedures were
	performed as specified when an unexpected access from
	the RC Gate was executed.
	- Confirmed, by the behaviours, whether any security
	problems existed in, when turning off the TOE during
	the job process, and then turning it on.
	- Confirmed that the exception procedures were
	performed as specified when entering unauthorised
	inputs from the printer driver.

## (c) Result

All the independent testing performed by the evaluator was correctly completed, and the evaluator confirmed the behaviour of the TOE. The evaluator confirmed consistencies between the expected behaviour and all the testing results.

#### 7.3.3 Evaluator Penetration Testing

The evaluator devised and performed the necessary evaluator penetration testing (hereinafter referred to as the "penetration testing") on the potentially exploitable vulnerabilities of concern under the assumed environment of use and attack level from the evidence shown in the process of the evaluation. The penetration testing performed by the evaluator is explained below.

#### (1) Summary of the Penetration Testing

A summary of the penetration testing performed by the evaluator is as follows.

#### (a) Vulnerability of Concern

The evaluator searched into the provided evidence and the publicly available information for the potential vulnerabilities, and then identified the following vulnerabilities which require the penetration testing.

- 1. Unauthorised access to the TOE may be caused by unintentional network port interfaces.
- 2. Security Functions may be bypassed in case of entering data, for interfaces, which have the values and formats that are unintended by the TOE.
- 3. There may be some vulnerabilities when implementing secure channels, and consequently the Security Functions of the TOE may be bypassed.
- 4. Security Functions may be bypassed by maintaining the TOE overloaded.
- 5. Security Functions may be bypassed if operation conflicts by multiple interfaces occur.

#### (b) Penetration Testing Outline

The evaluator performed the following penetration testing to identify potentially exploitable vulnerabilities.

#### < Penetration Testing Environment>

The penetration testing configuration is identical with those of the developer testing shown in Figure 7-1, and evaluator independent testing.

Table 7-3 shows tools used in the penetration testing.

Table 7-3 Penetration Testing Tools

1			
Name(Version)	Outline		
Paros (3.2.13)	Inspection tool of Web vulnerabilities with Proxy traffic		
nmap (6.25)	Port Scanning Tool		
Nessus (5.2.0)	Vulnerability Scanning Tool		
Burp Suite (1.5.11)	Inspection tool of Web vulnerabilities with Proxy traffic		
Wireshark (1.6.6)	Packet Capture Tool		

#### <List of the Performed Penetration Testing>

Table 7-4 shows vulnerabilities concerned and the content of related penetration testing. The evaluator performed 16 test cases in the following penetration testing to identify possibly exploitable vulnerabilities:

Table 7-4 Outline of the Performed Penetration Testing

Vulnerability	Outline of the Penetration Testing  Outline of the Penetration Testing
1	Confirmed that the unnecessary network ports were not
	opened using the port scanning tool and the
	vulnerability scanning tool. Also checked no
	vulnerabilities to unauthorised inputs for available
	ports.
2	Checked no publicly-known vulnerabilities on Web
	interfaces to access the TOE.
	Confirmed that the Security Functions may not be
	bypassed by the specified URL at the time of connecting
	to the TOE via a Web browser.
3	Checked no implementation-specific vulnerabilities
	regarding the encryption communication with SSL and
	IPsec.
	Confirmed that parameters were not easily predicted by
	verifying the randomness of numbers as parameters
	used in Web interfaces.
	Confirmed that no implementation-specific
	vulnerabilities were identified when Windows
	authentication using Kerberos authentication was
	performed.
4	Confirmed that the TOE was not unsecured due to the
	overloaded CPU and insufficient resources.
5	Confirmed that Security Functions were not bypassed
	when user login was performed using multiple
	interfaces and user privileges were changed on various
	occasions.

#### (c) Result

In the penetration testing performed by the evaluator, the evaluator did not find any exploitable vulnerabilities that attackers who have the assumed attack potential could exploit.

#### 7.4 Evaluated Configuration

In this evaluation, the configurations shown in Figure 7-1 were evaluated. IPv4 was used in the network. This TOE will not be used in the configuration which is significantly different from the above configuration components. Therefore, the evaluator determined the configuration of the above evaluation is appropriate.

#### 7.5 Evaluation Results

The evaluator had concluded that this TOE satisfies all work units prescribed in the CEM by submitting the Evaluation Technical Report.

In the evaluation, the following were confirmed.

#### - PP Conformance:

2600.1, Protection Profile for Hardcopy Devices, Operational Environment A (IEEE Std 2600.1-2009)

The TOE also conforms to the following SFR packages defined in above PP.

- 2600.1-PRT, SFR Package for Hardcopy Device Print Functions, Operational Environment A
- 2600.1-SCN, SFR Package for Hardcopy Device Scan Functions, Operational Environment A
- 2600.1-CPY, SFR Package for Hardcopy Device Fax Functions, Operational Environment A
- 2600.1-FAX, SFR Package for Hardcopy Device Copy Functions, Operational Environment A
- 2600.1-DSR, SFR Package for Hardcopy Document Storage and Retrieval Functions, Operational Environment A
- 2600.1-SMI, SFR Package for Hardcopy Device Shared-medium Interface Functions, Operational Environment A
- Security functional requirements: Common Criteria Part 2 extended
- Security assurance requirements: Common Criteria Part 3 conformant

As a result of the evaluation, the verdict "PASS" was confirmed for the following assurance components.

- All assurance components of EAL3 package
- Additional assurance component ALC\_FLR.2

The result of the evaluation is only applied to those which are composed by the TOE corresponding to the identification described in Chapter 2.

#### 7.6 Evaluator Comments/Recommendations

There is no evaluator recommendation to be addressed to consumers.

#### 8. Certification

The Certification Body conducted the following certification based on the materials submitted by the Evaluation Facility during the evaluation process.

- 1. The submitted evidential materials were sampled, the contents were examined, and the related work units shall be evaluated as presented in the Evaluation Technical Report.
- 2. Rationale of the evaluation verdict by the evaluator presented in the Evaluation Technical Report shall be adequate.
- 3. The evaluator's evaluation methodology presented in the Evaluation Technical Report shall conform to the CEM.

#### 8.1 Certification Result

As a result of verification of the submitted Evaluation Technical Report, Observation Report, and related evaluation deliverables, the Certification Body determined that this TOE satisfies all assurance requirements for EAL3 augmented with ALC\_FLR.2 in the CC Part 3.

#### 8.2 Recommendations

Any influences on the security functions of this TOE in the operation, in the case the Maintenance Functions are activated, are out of the scope of the assurance provided by this evaluation. Therefore, it is advised to make a judgment at the administrator's responsibility about the acceptance of maintenance.

It should be noted that the TOE users need to refer to the descriptions of "4.3 Clarification of Scope" and "7.6 Evaluator Comments/Recommendations" and to see whether or not the evaluated scope of this TOE and the operational requirement items can be handled in the actual operating environment of the TOE.

#### 9. Annexes

There is no annex.

## 10. Security Target

Security Target [12] of this TOE is provided as a separate document along with this Certification Report.

MP C3003/C3503(Ricoh/Savin/Lanier/nashuatec/Rex-Rotary/Gestetner/infotec), MP C3003G/C3503G(Ricoh/Savin/Lanier) (English version) Security Target Version 1.00 (July 31, 2013), RICOH COMPANY, LTD.

## 11. Glossary

The abbreviations relating to the CC used in this report are listed below.

CC	Common Criteria for Information Technology Security Evaluation
CEM	Common Methodology for Information Technology Security Evaluation
EAL	Evaluation Assurance Level
PP	Protection Profile
ST	Security Target
TOE	Target of Evaluation
TSF	TOE Security Functionality

The abbreviations relating to the TOE used in this report are listed below.

HDD	An abbreviation of Hard Disk Drive; in this document, it indicates the HDD installed in the TOE if simply described as "HDD".
IPsec	Secure Architecture for Internet Protocol; a protocol that provides the functions of data tampering prevention and data confidentiality with IP packets traffic using cryptographic technology.
MFP	An abbreviation of a digital multifunctional product.

PSTN An abbreviation of Public Switched Telephone Networks.

S/MIME Secure / Multipurpose Internet Mail Extensions; a standard for e-mail encryption and digital signatures with a public key system.

The definitions of terms used in this report are listed below.

## Administrative role Pre-defined roles that enable administrators to be given.

Although the following four types of administrative roles are defined and can be assigned to respective administrators, this TOE assumes the MFP administrator who is assigned to all the roles.

(The access control for each subcategorised administrative role is excluded from this evaluation.)

- Device administrator (executes device administration and audit)
- User administrator (executes the management of normal user)
- Network administrator (executes the network connection management of the TOE)
- File administrator (executes the management of stored documents and document user list)

Documents General term for paper documents and electronic documents

operated by the TOE.

Internet Fax A function to perform the fax communications with the

system of sending or receiving e-mails.

It also uses the Internet lines.

IP-Fax A generic term of Realtime-Internet Fax of RICOH,

conformant with the International Standard ITU-T T.38. Assigns IP address to a fax that is connected to a telephone

line.

Kerberos One of the network authentication methods. Although there

are several network authentication methods using external authentication servers, only Windows authentication using

Kerberos authentication is covered by this evaluation.

LAN-Fax Transmission One of Fax Functions. A function that transmits fax data and

stores the documents using the fax driver on client

computers.

Lockout The state of making the user accounts unavailable.

Lockout time The time from being locked out to automatically releasing the

user accounts.

Login password A password corresponding to each login user name.

Login user name An identifier assigned to normal users, an MFP

administrator, and a supervisor. The TOE identifies users by

this identifier.

Maintenance Function A function to perform maintenance service for machine

malfunctions. In the operation of this TOE, the Service Mode

Lock Function is set to "ON" for deactivating this function.

Number of Attempts

before Lockout

Authentication

The number of failed consecutive attempts to identify and authenticate users that is allowable until locking out the

users.

The MFP administrator can assign 1 to 5 as a setting value.

@Remote General term for remote diagnosis maintenance services for

the TOE via the Internet. The purpose of the remote operation includes the functions such as remote failure diagnosis, counter information collection, and toner

information collection.

Stored Documents Documents stored in the TOE so that they can be used with

Document Server Function, Printer Function, Scanner

Function, and Fax Function.

User job A work, from beginning to end, for each of the following TOE

functions: Copy, Document Server, Scanner, Printer, and Fax. A user job may be paused or cancelled during the process by a

user. If a user job is cancelled, the user job will end.

## 12. Bibliography

- [1] IT Security Evaluation and Certification Scheme, March 2012, Information-technology Promotion Agency, Japan, CCS-01
- [2] Requirements for IT Security Certification, April 2013, Information-technology Promotion Agency, Japan, CCM-02
- [3] Requirements for Approval of IT Security Evaluation Facility, April 2013, Information-technology Promotion Agency, Japan, CCM-03
- [4] Common Criteria for Information Technology Security Evaluation Part 1: Introduction and general model, Version 3.1 Revision 3, July 2009, CCMB-2009-07-001
- [5] Common Criteria for Information Technology Security Evaluation Part 2: Security functional components, Version 3.1 Revision 3, July 2009, CCMB-2009-07-002
- [6] Common Criteria for Information Technology Security Evaluation Part 3: Security assurance components, Version 3.1 Revision 3, July 2009, CCMB-2009-07-003
- [7] Common Criteria for Information Technology Security Evaluation Part 1: Introduction and general model, Version 3.1 Revision 3, July 2009, CCMB-2009-07-001, (Japanese Version 1.0, December 2009)
- [8] Common Criteria for Information Technology Security Evaluation Part 2: Security functional components, Version 3.1 Revision 3, July 2009, CCMB-2009-07-002, (Japanese Version 1.0, December 2009)
- [9] Common Criteria for Information Technology Security Evaluation Part 3: Security assurance components, Version 3.1 Revision 3, July 2009, CCMB-2009-07-003, (Japanese Version 1.0, December 2009)
- [10] Common Methodology for Information Technology Security Evaluation: Evaluation methodology, Version 3.1 Revision 3, July 2009, CCMB-2009-07-004
- [11] Common Methodology for Information Technology Security Evaluation: Evaluation methodology, Version 3.1 Revision 3, July 2009, CCMB-2009-07-004, (Japanese Version 1.0, December 2009)
- [12] MP C3003/C3503(Ricoh/Savin/Lanier/nashuatec/Rex-Rotary/Gestetner/infotec), MP C3003G/C3503G(Ricoh/Savin/Lanier) (English version) Security Target Version 1.00, (July 31, 2013), RICOH COMPANY, LTD.
- [13] MP C3003/C3503(Ricoh/Savin/Lanier/nashuatec/Rex-Rotary/Gestetner/infotec), MP C3003G/C3503G(Ricoh/Savin/Lanier) Evaluation Technical Report, Version 2.0, August 15, 2013, ECSEC Laboratory Inc. Evaluation Center
- [14] IEEE Std 2600.1-2009, IEEE Standard for a Protection Profile in Operational Environment A, Version 1.0, June 2009