# **TOSHIBA**

# ©-STUDIO 206L / 256 / 306 / 356 / 456 / 506 | / 256 SE / 306 SE / 356 SE / 456 SE / 506 SE

# MULTIFUNCTIONAL DIGITAL SYSTEMS Security Target

Version 1.0



TOSHIBA e-STUDIO206L/256/306/356/456/506/256SE/306SE/356SE/456SE/506SE MULTIFUCTINAL DIGITAL SYSTEMS security target reprinted with permission from IEEE, 445 Hoes Lane, Piscataway, New Jersey 08855, from IEEE 2600.1, Protection Profile for Hardcopy Devices, Operational Environment A, and Copyright© 2009 IEEE. All rights reserved.



# Table of Contents —

	1 111	FRODUCTION1	L
1.1.	Secu	rity Target Reference	1
1.2.	TOE	Reference	1
1.3.	TOE	Overview	1
1.3	3.1.	Usage and Major Security Features of the TOE	1
1.3	3.2.	TOE Type	2
1.3	3.3.	Environment Assumptions	2
1.3	3.4.	Required Non-TOE Hardware and Software	2
1.4.	TOE	Description	4
1.	4.1.	Physical Boundary	4
1.	4.2.	Guidance	5
1.	4.3.	Logical Boundary	3
1.5.	Entit	y Definitions	3
1.	5.1.	Users	3
1.	5.2.	Objects (Assets)	3
1.	5.3.	Operations	9
1.	5.4.	Channels	9
1.	5.5.	Terminology10	)
1.6.	Trad	emarks	1
2. (	CONF	ORMANCE CLAIM12	2
2. ( 2.1.		ORMANCE CLAIM	
2.1.	CC C		2
2.1. 2.2.	CC C	onformance Claim	2
2.1. 2.2. 2.3	CC C	onformance Claim	2 2 2
2.1. 2.2. 2.3. 2.5	CC C PP co 2.1. 2.2.	Ponformance Claim	2 2 2 2
2.1. 2.2. 2.3 2.3 2.3.	CC C PP co 2.1. 2.2.	Ponformance Claim	2 2 2 2 2
2.1. 2.2. 2.3 2.3 2.3	CC C PP co 2.1. 2.2. Confe	Ponformance Claim	2 2 2 2 2 2
2.1. 2.2. 2.3. 2.3. 2.3.	CC C PP cc 2.1. 2.2. Confe 3.1. 3.2.	Ponformance Claim	2 2 2 2 2 2
2.1. 2.2. 2.3. 2.3. 2.3.	CC C PP cc 2.1. 2.2. Confe 3.1. 3.2.	Conformance Claim	2 2 2 2 2 2 4
2.1. 2.2. 2.3. 2.3. 2.3. 3. §	CC C PP cc 2.1. 2.2. Confe 3.1. 3.2. Thre	Ponformance Claim	2 2 2 2 2 2 2 4
2.1. 2.2. 2.3. 2.3. 2.3. 3. \$3.1.	CC C PP cc 2.1. 2.2. Confe 3.1. 3.2. Thre	Fonformance Claim	2 2 2 2 2 2 2 4 4
2.1. 2.2. 2.3. 2.3. 2.3. 3. S 3.1. 3.2.	CC C PP cc 2.1. 2.2. Confe 3.1. 3.2. Thre Thre Orga	Conformance Claim	2 2 2 2 2 2 4 4 4
2.1. 2.2. 2.3. 2.3. 2.3. 3. S 3.1. 3.2. 3.3. 3.4.	CC C PP cc 2.1. 2.2. Confe 3.1. 3.2. Thre Thre Orga Assu	Conformance Claim	2 2 2 2 2 2 2 4 4 4 5
2.1. 2.2. 2.3. 2.3. 2.3. 3. \$3.1. 3.2. 3.3. 4. \$5.	CC C PP cc 2.1. 2.2. Confe 3.1. 3.2. Thre Thre Orga Assu SECU	conformance Claim       12         onformance Claim, Package conformance Claim       12         PP conformance Claim       12         Package conformance Claim       15         ormance Rationale       15         TOE type       15         ST Conformance       15         RITY PROBLEM DEFINITION       14         ats agents       14         ats to TOE Assets       14         nizational Security Policies for the TOE       14         mptions       16         RITY OBJECTIVE       16	2 2 2 2 2 2 2 4 4 4 5 5
2.1. 2.2. 2.3. 2.3. 2.3. 3.1. 3.2. 3.3. 4. \$ 4.1.	CC C PP cc 2.1. 2.2. Confe 3.1. 3.2.  SECU: Thre Orga Assu SECU: Secu:	Conformance Claim       12         onformance Claim, Package conformance Claim       12         PP conformance Claim       12         Package conformance Claim       15         ormance Rationale       15         TOE type       12         ST Conformance       12         RITY PROBLEM DEFINITION       14         ats agents       14         ats to TOE Assets       14         nizational Security Policies for the TOE       14         mptions       15         RITY OBJECTIVE       16         rity Objectives for the TOE       16	2 2 2 2 2 2 2 2 4 4 4 5 3
2.1. 2.2. 2.3. 2.3. 2.3. 3. \$3.1. 3.2. 3.3. 4. \$4. \$5.	CC C PP cc 2.1. 2.2. Confe 3.1. 3.2. Thre Thre Orga Assu SECU Secur	conformance Claim       12         onformance Claim, Package conformance Claim       12         PP conformance Claim       12         Package conformance Claim       15         ormance Rationale       15         TOE type       15         ST Conformance       15         RITY PROBLEM DEFINITION       14         ats agents       14         ats to TOE Assets       14         nizational Security Policies for the TOE       14         mptions       16         RITY OBJECTIVE       16	22 22 22 22 22 24 44 44 45 56 36 36



<b>5.</b> ]	EXTE	NDED COMPONENTS DEFINITION2	20
6.	SECU	RITY REQUIREMENTS	22
6.1.	Secu	rity Functional Requirements	22
6.	1.1.	Class FAU: Security audit	22
6.	1.2.	Class FDP: User data protection	25
6.	1.3.	Class FIA: Identification and authentication	29
6.	1.4.	Class FMT: Security management	32
6.	1.5.	Class FPT: Protection of the TSF	40
6.	1.6.	Class FTA: TOE access	40
6.	1.7.	Class FCS: Cryptographic support	41
6.2.	SFR	Package functions	41
6.3.	SFR	Package attributes	42
6.4.	2600	.1-PRT SFR Package for Hardcopy Device Print Functions, Operational Environment A	42
6.5.	2600	.1-SCN SFR Package for Hardcopy Device Scan Functions, Operational Environment A.	42
6.6.	2600	.1-CPY SFR Package for Hardcopy Device Copy Functions, Operational Environment A	42
6.7.	2600	.1-DSR SFR Package for Hardcopy Device Document Storage and Retrieval Functions,	
	Oper	ational Environment A	42
6.8.	2600	.1-SMI SFR Package for Hardcopy Device Shared-medium Interface Functions, Operatio	nal
	Envi	ronment A	42
6.	8.1.	Class FTP: Trusted paths/channels	42
6.	.8.2.	Class FPT: Protection of the TSF	43
6.9.	Secu	rity assurance requirements	43
6.10	). Secu	rity requirements rationale	44
6.	10.1.	Common security requirements rationale	44
6.	10.2.	PRT security requirements rationale	47
6.	10.3.	SCN security requirements rationale	
6.	10.4.	CPY security requirements rationale	
6.	10.5.	DSR security requirements rationale	49
6.	10.7.	Dependencies of Security Functional Requirements	
6.	10.8.	Security Assurance Requirements Rationale	51
7. '	гое ѕ	SUMMARY SPECIFICATION	52
Anı	nex - A	cronyms	59



# List of Tables —

English Guidance	5
Japanese Guidance	6
Users	8
User Data	9
TSF Data	9
Terminology	10
Definition of the SFR Package	13
Threat to User Data for the TOE	14
Threats to TSF Data for the TOE	14
Organizational Security Policies for the TOE	14
Assumptions for the TOE	15
Security Objectives for the TOE	16
Security Objectives for Operational environment	16
Completeness of Security Objectives	17
Sufficiency of Security Objectives	18
Audit Data Requirements	22
List of Audit Information.	25
Common Access Control SFP	26
CPY Access Control SFP	26
PRT Access Control SFP	26
SCN Access Control SFP	27
DSR Access Control SFP	27
The TOE Function Access Control SFP	27
Protected Authentication Feedback	30
User Password Policy	31
Management of Object Security Attributes	32
Management of Subject Security Attributes	32
Management of Subject Attributes	33
Management of Object Attributes.	33
Characteristics Static Attribute Initialisation	34
Static Attribute Initialisation	34
Operation of TSF Data	35
TSF Data	36
Management Functions	36
Administrative Functions	40
Cryptographic Operations	41
SFR Package Functions	41
	English Guidance.  Japanese Guidance.  Users



# Leading Innovation >>>>

Table 38	SFR Package Attributes	42
Table 39	IEEE Std 2600.1 Security Assurance Requirements	43
Table 40	Completeness of Common Security Requirements	44
Table 41	Sufficiency of Common Security Requirements	45
Table 42	Completeness of PRT security requirements	47
Table 43	Sufficiency of PRT security requirements	47
Table 44	Completeness of SCN security requirements	48
Table 45	Sufficiency of SCN security requirements	48
Table 46	Completeness of CPY security requirements	48
Table 47	Sufficiency of CPY security requirements	48
Table 48	Completeness of DSR security requirements	49
Table 49	Sufficiency of DSR security requirements	49
Table 50	Completeness of SMI security requirements	49
Table 51	Sufficiency of SMI security requirements	49
Table 52	Dependencies of Security Functional Requirements	50
Table 53	Correspondences between SFRs and TOE Security Functions	52
Table 54	Logged Event and Audit Log	53
Table 55	List of Acronyms	59
	<ul><li>List of Figures —</li></ul>	
Figure 1	Environment for the usage of the MFP	2
Figure 2	Physical Boundary	4
Figure 3	Logical Boundary	6



#### 1. ST INTRODUCTION

The Security Target (ST) applies to complete Multifunction Peripheral (MFP) that includes the entire hardware and software components that provide the functionality for printing and scanning documents over the network, through email and on the MFP; and document storage and retrieval. The ST complies with IEEE Std 2600.1 Protection Profile for Operation Environment A which is in compliance with the *Common Criteria for Information Technology Security Evaluation, Version 3.1 release 3* 

#### 1.1. Security Target Reference

The details are as follows:

Title TOSHIBA e-STUDIO206L/256/306/356/456/506/256SE/306SE/356SE/456SE/506SE

MULTIFUNCTIONAL DIGITAL SYSTEMS Security Target

Version 1.0

Author TOSHIBA TEC CORPORATION

Publication Date February 3, 2012

#### 1.2. TOE Reference

Following are the details of the TOE Reference:

TOE Name TOSHIBA e-STUDIO206L/256/306/356/456/506/256SE/306SE/356SE/456SE/506SE

MULTIFUNCTIONAL DIGITAL SYSTEMS

TOE Version Number SYS V1.0

Developer Name TOSHIBA TEC CORPORATION

#### 1.3. TOE Overview

The **Target** provides for the **TOSHIBA** Security the requirements e-STUDIO206L/256/306/356/456/506/256SE/306SE/356SE/456SE/506SE **MULTIFUCTINAL** DIGITAL SYSTEMS Target of Evaluation (TOE) for IEEE Std 2600.1 Protection Profile for Operational Environment A. Operational Environment A is generally characterized as a restrictive commercial information processing environment in which a relatively high level of document security, operational accountability, and information assurance, are required. Typical information processed in this environment is trade secret, mission-critical, or subject to legal and regulatory considerations such as for privacy or governance. This environment is not intended to support life-critical or national security applications.

The Security Target provides the requirements for the Toshiba MFP Target of Evaluation (TOE) for IEEE Std2600.1 Protection Profile for Operational Environment A.

#### 1.3.1. Usage and Major Security Features of the TOE

The TOE is mainly used to perform the following functions:

- · Copy function
- · Print function
- · Scan function
- Internet Fax function
- · e-Filing function

The TOE provides the following security features:

- · User Authentication
- User Access Control
- · Data Encryption
- · Audit Data Generation and Review
- · Secure Erase
- · Secure Channel
- · TSF Self Protection
- · TSF Data Protection



The TOE is the MFP and implements the TOE Security Functions of User Authentication for MFP, Data Encryption, and Device Configuration Protection. It provides Role Based Access Control (RBAC) where users can be assigned various roles and thus restricted to specific permissions on TOE assets. The TOE provides residual data protection using secure erase of user documents. In addition, it provides support for network security protocols such as SSL/TLS, IPPs and maintains an audit log where the key events are recorded and whose integrity and confidentiality are assured. The TOE also executes the integrity test and restricts TSF data management to the permitted roles.

#### **1.3.2. TOE Type**

The TOE is a Multifunction Systems that works in a network environment and provides capabilities of print, copy, and scan.

#### 1.3.3. Environment Assumptions

The TOE is assumed to be used as an IT product at general office, user clients, and the internal network protected from threats on the external network by firewall etc.

Necessary security functions work by setting it in a high security mode at the time of setup of TOE. For executing Secure Erase, an optional kit, GP-1070(Data Overwrite kit), is required to be purchased.

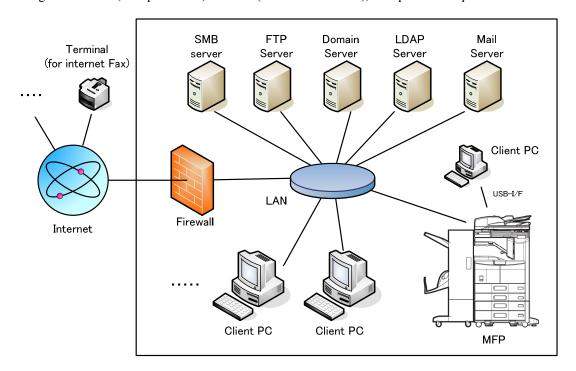


Figure 1 Environment for the usage of the MFP

#### 1.3.4. Required Non-TOE Hardware and Software

Hardware other than the TOE and its operational environment are described below.

#### (1) Client PC

The PC in which a universal OS is installed, and can execute the followings.

The U.NORMAL can request printing of document data through LAN or USB interface to the TOE, and saving and retrieving document data in e-Filing Box by which the U.NORMAL registered. The U.ADMINISTRATOR can refer to or change the setting data in the MFP using the Web browser.

The Client PC was evaluated under the following environment.

- · OS:
  - Windows XP
  - Windows Vista
- · Browsers:
  - Internet Explorer Ver.8.0



- Client Utility Software:
  - Address Book Viewer Ver. 3.2.32.0
  - e-Filing Back Up/Restore Utility Ver. 3.2.26.0
  - File Down Loader Ver. 3.2.32.0
  - TWAIN Driver Ver. 3.2.32.0
  - Printer Driver Ver. 6.35.3141.5

#### (2) Mail Sever

The Mail Server is a server which transmits/receives email using POP/SMTP. The TOE and the Mail Server is connected with SSL communication.

#### (3) LDAP Server

When a TOE user is registered to and managed with the LDAP Server, user authentication is executed through the LDAP Server. Connection between the TOE and the LDAP Server must be secure by using SSL. In this document, only internal authentication is supported, and external authentication with the LDAP Server is not supported.

#### (4) Domain Server

It is possible to execute user authentication using the Domain Server on the network which manages the TOE user with the Windows domain. Connection between the TOE and the Domain Server must be secure by using SSL. In this document, only internal authentication is supported, and external authentication with the Domain Server is not supported.

#### (5) SMB Sever

The SMB Server is a server which transmits and receives files between the TOE and the Client PC using the Server Message Block Protocol. It is not guaranteed if the files are managed by being saved in the SMB server.

#### (6) Fire Wall

When internal network accesses the external network, the connection must be made via Fire Wall so as to prevent unauthorized access from the external network.

#### (7) FTP Server

The FTP Server is a server which activates the File Transfer Protocol Server Software.

#### (8) NTP Server

The TOE internal clock has a function to synchronize with the NTP server which is opened to the public. It is not guaranteed if the clock in the TOE is managed by synchronizing with the NTP server.

#### (9) Printer Driver

The Printer Driver is a software which is installed to the computer to enable printing from an application. Advanced print functionalities, such as document layout and page formatting, that cannot be set with an application are supplied.

#### (10) Address Book Viewer

Address Book Viewer is a client software which can manage the email address of the destination.

#### (11) e-Filing Box Backup/Restore Utility

e-Filing Box Backup/Restore Utility can back up or restore e-Filing Box Data (image data/each setup data).

#### (12) TWAIN Driver/File Downloader

TWAIN Driver or File Downloader can retrieve documents stored in e-Filing Box of the TOE into the Client PC through TCP/IP Network.



#### 1.4. TOE Description

This section describes the physical boundary, logical boundary, and functions regarding the e-STUDIO206L/256/306/356/456/506/256SE/306SE/356SE/456SE/506SE.

#### 1.4.1. Physical Boundary

The TOE consists of the following:

Multifunctional Digital System

The TOE does not consist of the following:

- · Client side driver modules
- · External Authentication Server
- · USB Strage Device

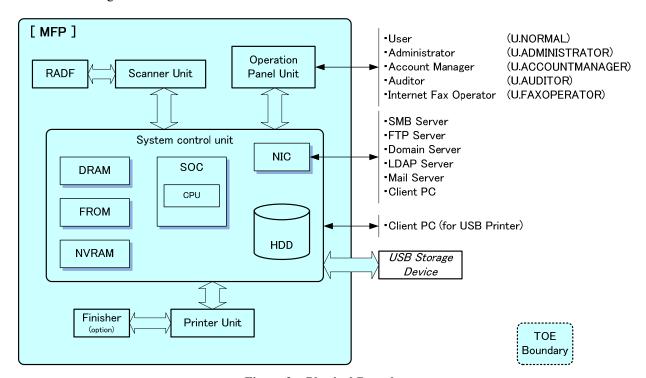


Figure 2 Physical Boundary

#### (1) Operation Panel Unit

The Operation Panel Unit is a user interface by which a U.USER operates the MFP. Hardware construction is operation buttons, LEDs, and LCD with a touch panel. Information from the MFP is displayed on the LCD and each operation such as copy start is executed by communicating with the System Control Unit.

#### (2) Scanner Unit

The Scanner Unit is an input device which scans paper original and transmits the image data to the System Control Unit.

#### (3) RADF (Reverse Auto Document Feeder)

The RADF makes the MFP scan document per page automatically or makes the MFP scan both sides of the original depending on the setting.

#### (4) System Control Unit

The System Control Unit is a unit which achieves each function by controlling the entire MFP.



#### (5) Printer Unit

The Printer Unit is a unit which receives a print request from the System Controller Unit and prints the print data on the paper.

#### (6) Finisher

The Finisher is a paper exit device which automatically sorts or groups papers which are printed and exited from the MFP.

#### (7) HDD (Hard Disk Drive)

The HDD is a general hard disk drive. Not only a part of software that controls the MFP, but also image data and document data is stored, and secured asset data is stored in the encrypted partition.

#### (8) FROM (Flash ROM)

The FROM is a nonvolatile memory. A part of software that controls the MFP is stored.

#### (9) NVRAM (NonVolatile RAM)

The NVRAM is a nonvolatile memory. This is a memory device which saves setup values required for controlling the MFP.

#### (10) SoC (System on a Chip)

SoC is a LSI in which a device controller circuit is integrated with a microprocessor at the core.

#### (11) DRAM (Dynamic Random Access Memory)

The DRAM is a volatile memory. This is a memory which loads and executes a program which controls the MFP.

#### (12) NIC (Network Interface Card)

The NIC is a device for network-connection interface. It supports 10Base-TX/Gigabit Ethernet.

#### 1.4.2. Guidance

The following are the guidance documents for this TOE. However, the guidance is written in both English and Japanese.

Table 1 English Guidance

Title	Version
Quick Start Guide	SYS V1.0
e-STUDIO206L e-STUDIO256SE	
e-STUDIO256 e-STUDIO306SE	
e-STUDIO306 e-STUDIO356SE	
e-STUDIO356 e-STUDIO456SE	
e-STUDIO456	
Safety Information	SYS V1.0
Copying Guide	SYS V1.0
e-STUDIO206L/256/306/356/456	
e-STUDIO256SE/306SE/356SE/456SE	
Scanning Guide	SYS V1.0
e-Filing Guide	SYS V1.0
MFP Management Guide	SYS V1.0
Software Installation Guide	SYS V1.0
Printing Guide	SYS V1.0
TopAccess Guide	SYS V1.0
Troubleshooting Guide	SYS V1.0
e-STUDIO206L/256/306/356/456	
e-STUDIO256SE/306SE/356SE/456SE	
High Security Mode Management Guide	SYS V1.0



Title	Version
OPERATOR'S MANUAL	SYS V1.0
e-STUDIO506 e-STUDIO506SE	

Table 2 Japanese Guidance

Title	Version
かんたん操作ガイド e-STUDIO256	SYS V1.0
e-STUDIO356 e-STUDIO456	
安全にお使いいただくために	SYS V1.0
コピーガイド e-STUDIO256/356/456	SYS V1.0
スキャンガイド	SYS V1.0
ファイリングボックスガイド	SYS V1.0
設定管理ガイド	SYS V1.0
インストールガイド	SYS V1.0
印刷ガイド	SYS V1.0
TopAccessガイド	SYS V1.0
トラブルシューティングガイド	SYS V1.0
e-STUDIO256/356/456	
ハイセキュリティモード管理ガイド	SYS V1.0
取扱説明書 e-STUDIO506	SYS V1.0

#### 1.4.3. Logical Boundary

The logical boundary of TOE is defined by the TOE security function and a general function which are described by the following section.

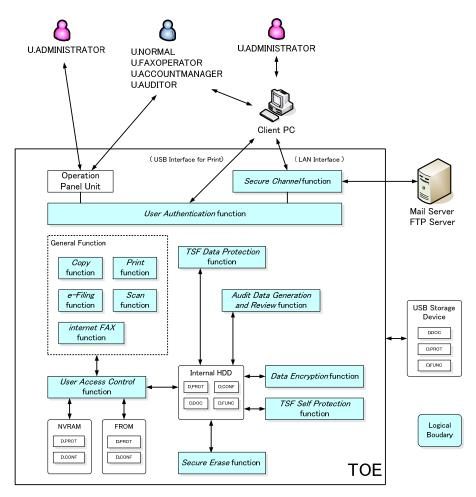


Figure 3 Logical Boundary



#### 1.4.3.1. General Functions

In MFP, a series of function for the office work concerning the image such as copy, print and scan exists as a general function, and TOE performs the core control in the operation of these functions.

#### (1) Copy function

A Copy function is a function to read the original with the scanner and print it out from the printer according to the general user's operation from the operation panel.

#### (2) Print function

A print function is a function to receive the print data from the client PC by LAN or USB Interface, and to print it on paper. In addition, The TOE prints the data which received the e-mail and Internet fax.

#### (3) Scan function

A scan function is to preserve scan data in internal HDD and to read the preserved data from HDD, and to tell it to a general user client, mail server or FTP server automatically according to information set to MFP reading original data from the scanner unit by the general user's instruction. A general user can demand this function from the operation panel.

#### (4) e-Filing function

The user box is an e-Filing that each user can create. It is suitable for specific users or U.ADMINISTRATOR to store confidential documents. In addition user can operate various functions to the document such as print/edit/manage, etc.

#### (5) Internet Fax function

Internet Fax function is a function that transmits and receives an e-mail with a file in a given format between the TOE and the other internet Fax devices or client computers through the mail server. The document data which was scanned by the TOE is attached to the e-mail and the e-mail is transmitted to the destination e-mail address. The TOE accesses the mail server so as to receive a new e-mail and a document which is attached to the e-mail.

#### 1.4.3.2. Security Functions

The security functions provided by the TOE are as follows:

#### (1) User Authentication

The TOE has a protected feedback function at password entry and a lockout function for a user who failed the authentication. The TOE prompts the user to enter the User ID and password from the control panel or client PC to execute identity authentication.

#### (2) User Access Control

The TOE controls access to the user data and functions that are secured assets to the allowed users.

#### (3) Data Encryption

The TOE encrypts the user's document data which is saved in the internal HDD.

#### (4) Audit Data Generation and Review

The TOE generates audit logs for tracking the state of the TOE at any given instance of time. This is done by logging device events (e.g., print/scan job submission; user authentication; authorization etc.) and mapping them to users (based on local or network login) and a reliable timestamp. All logs are available for viewing only to TOE U.AUDITOR and U.ADMINISTRATOR role. The logs can be transferred in network with SSL for viewing and analysis.

#### (5) Secure Erase

The TOE removes residual data with DoD secure-erase mechanism before releasing resources from HDD of TOE.



#### (6) Secure Channel

The TOE provides support for SSL and is allowed to secure different protocols such as https. The SSL/TLS functionality also permits the TOE to be securely administered from the Web UI, as well as, being used to secure the connection between the TOE and any other external server. The TOE uses SSL to transfer the print job from the client. IPPs is an IPP print service from the printer driver using SSL. The TOE also prevents data inputted from an external interface from being directly transferred to the shared medium interface without TSF processing.

#### (7) TSF Self Protection

The TOE performs integrity tests on its static executables and configuration files using verification of their digital signatures against the known TOSHIBA signatures. This allows the TOE to detect any tampering of its trusted state.

#### (8) TSF Data Protection

Only an administrator role user has the capability to manage the configuration and enable/disable available services and protocols. U.ADMINISTRATOR can modify the TSF data.

#### 1.5. Entity Definitions

#### 1.5.1. Users

Users are entities that interact with the TOE and are external to the TOE. There are five types of Users: Normal Administrator, Auditor, and Internet Fax operator.

Designation	Definition
U.USER	Any authorized User.
U.NORMAL	A User who is authorized to perform User Document Data processing functions of the TOE. A user who has the roles for CopyOperator, Print, PrintOperator, ScanOperator, Fax, e-FilingOperator, and User out of the Allocation Roles.
U.ADMINISTRATOR	A User who has been specifically granted the authority to manage some portion or all of the TOE and whose actions may affect the TOE security policy (TSP). Administrators may possess special privileges that provide capabilities to override portions of the TSP. A user who has the Administrator Role out of the Allocation Roles or has the Built-in Administrator Account.
U.ACCOUNTMANAGER	A specially-authorized user who can control the user information. A user who has the AccountManager Role out of the Allocation Roles.
U.AUDITOR	A Special user entitled to view and data mine all MFP logs (job, event, etc.). A user who has the Auditor Role out of the Allocation Role.
U.FAXOPERATOR	A specially-authorized user who can send user documents and print received data using the Internet Fax functions. A user who has the FaxOperator Role out of the Allocation Roles.

Table 3 Users

#### 1.5.2. Objects (Assets)

Objects are passive entities in the TOE, that contain or receive information, and upon which Subjects perform Operations. In this ST, Objects are equivalent to TOE Assets. There are three types of Objects: User Data, TSF Data, and Functions.

#### 1.5.2.1. User Data

User Data are data created by and for Users and do not affect the operation of the TOE Security Functionality (TSF). This type of data is composed of two objects: User Document Data and User Function Data.



Table 4 User Data

Designation	Definition	Details
D.DOC	User Document Data consist of the information	Copy Documents data
	contained in a user's document. This includes the	Print Documents data
	original document itself in any of hardcopy,	Scan Documents data
	electronic form, image data, or residually stored data	e-Filing Documents data except
	created by the hardcopy device while processing an	stored in Public Folder
	original document and printed hardcopy output.	Residual data after deleting Jobs
D.FUNC	User Function Data are the information about a	Print Hold Queues
	user's document or job to be processed by the TOE.	Address Book data

#### 1.5.2.2. TSF Data

TSF Data are data created by and for the TOE and that might affect the operation of the TOE. This type of data is composed of two objects: TSF Protected Data and TSF Confidential Data.

Table 5 TSF Data

Designation	Definition	Details
D.PROT	TSF Protected Data are assets for which alteration by a ACL Information	
	User who is neither an Administrator nor the owner of	Device Security Setting for
	the data would have an effect on the operational security	system
	of the TOE, but for which disclosure is acceptable.	
D.CONF	TSF Confidential Data are an asset for which either	HDD Encryption key
	disclosure or alteration by a user who is neither an	Job Log
	Administrator nor the owner of the data would have an	Message Log
	effect on the operational security of the TOE.	User Password

#### **1.5.2.3.** Functions

Functions perform processing, storage, and transmission of data that may be present in TOE. These functions are used by SFR Packages and are identified and defined in Chapter 6.2.

#### 1.5.3. Operations

Operations are a specific type of actions performed by a Subject on an Object. In this Security Target, six types of operations are considered: those that result in disclosure of information (**Read**), those that result in alteration of information (**Create**, **Modify**, **Delete**), those that invoke a function (**Execute**), those that result in transfers to outside (**Export**).

#### 1.5.4. Channels

Channels are the mechanisms through which data can be transferred into and out of the TOE. In this Security Target, four types of Channels are allowed.

#### (1) Private-medium Interface

The TOE has Operator Panel and USB interfaces.

#### (2) Shared-medium Interface

The TOE is connected with the internal network accessed by multiple Users.

#### (3) Original Document Handler

Mechanisms for transferring User Document Data into the TOE in hardcopy form. It is an input channel.

#### (4) Hardcopy Output Handler

Mechanisms for transferring User Document Data out of the TOE in hardcopy form. It is an output channel. In practice, at least one input channel and one output channel would be present in any TOE configuration, and at least one of those channels would be either an Original Document Handler or a Hardcopy Output Handler.



#### 1.5.5. Terminology

Table 6 defines the meaning of certain terms.

Table 6 Terminology

Terminology	Definition
User ID	It has been given to the user identifier. TOE is used to identify the person
CSCI ID	by that identifier.
User Password	User's password to log into the TOE.
User Token	The User Token is required to use the security function (SSDK), and is
	generated and managed within the SSDK. The User Token is used to
	check access to objects.
ACL information	ACL information defines the MFP functions that are permitted for use per
	Permission Role.
Job Log	The job information such as Print Job, Transmission Journals, Reception
	Journals and Scan Job
Message Log	Log regarding MFP's device information or operations executed by users.
Device Security Setting for	Cryptography, security settings and network settings.
system	A
HDD Encryption Key	An encryption key which is used for encryption/decryption of the HDD
Tour	data. The key data is stored in the FROM.
TopAccess	A web-based job and device control tool. The MFP information can be retrieved by using this tool through network.
	e-Filing Box operation can be also performed through network.
e-Filing	The location where users save user document data. After saving data,
Crimig	users can refer to, print, or edit them with the control panel or the
	TopAccess.
e-Filing Box Password	A password to access e-Filing.
Print Hold Queue	A queue to which a print job waiting for printing is saved temporarily.
Permission	An access right to each operation which is given to the Role.
Address Book	A function which controls the email address information.
Auto logout time	Time to log out when the logged in user does not operate the MFP for a
_	certain period of time.
Count Clear Time	Time to clear the counted number of authentication trials which fails
	when failed number of authentication trials does not reach the set number
	of times. Specified period of time is set for the count-clear time.
Allowable Number of entry	Number of login trials permitted for failure in the specified period of
for Login Password	time.
Locked-out Account Status	Locked-out status failing in user authentication.
Lockout Time	Time until the locked out account is released.
Date and Time Information	Time information for log management. year/moth/day/hour/min/sec
User Password	Password information for U.ADMINISTRATOR authentication.
(U.ADMINISTRATOR)	1 assword information for O.A.D. WILLIAM TO C. addictions.
User Password	Password information for U.ACCOUNTMANAGER authentication.
(U.ACCOUNTMANAGER)	
User Password	A login password for U.AUDITOR authentication.
(U.AUDITOR)	
User Password	A login password for U.FAXOPERATOR authentication.
(U.FAXOPERATOR)	
User Password	A login password for U.NORMAL authentication.
(U.NORMAL)	Character CHITCED E. HANDRALL HADAMAGED AND D
Role	Shows roles of U.USER. Ex. U.NORMAL, U.ADMINISTRATOR,
Permission Role	U.AUDITOR, and U.FAXOPERATOR.  Permission Pole is attached to the MEP functions, such as E PPT or
remission kole	Permission Role is attached to the MFP functions, such as F.PRT or F.SCN, and used as a security attribute that shows a role which allows the
	use of the MFP functions.
Allocation Role	Allocation Role is attached to the user, and used as a security attribute
	that shows a role which shows the use of the MFP function.
	1 2 2 2 2 2 2 2 2 2 2 2 2 2 2 2 2 2 2 2



Terminology	Definition
Administrator Role	The Administrator Role has the following authority.
	· Authority to use e-Filing Box function.
	· Authority to manage the MFP device setting.
	· Authority to perform the User and Department management setting.
	· Authority to execute query, export and clear in the audit log.
AccountManager Role	A role which has an authority to perform User management setting.
Auditor Role	A role which has an authority to browse the audit log.
CopyOperator Role	A role which has an authority to use Copy.
ScanOperator Role	The ScanOperator Role has the following authority.
1	· Authority to save a scanned or copied image in the USB Storage
	Device.
	Authority to send a scanned image or an image in the e-Filing Box via email.
	Authority to save a scanned or copied image in an external server, such as the FTP server.
Print Role	A role which has an authority to use the function to print from the client
	PC connected to the LAN or USB-I/F.
PrintOperator Role	A role which has an authority to print/delete a Print JOB in the Print Hold
	Queue.
e-FilingOperator Role	A role which has an authority to use e-Filing function.
Fax Role	A role which has an authority to use the transmission functions of Internet
	Fax.
FaxOperator Role	A role which has an authority to use the transmission function of Internet
	Fax and to print the data automatically received via Internet Fax in the Print Hold Queue.
Built-in Administrator Account	An Administrator account which is registered to the MFP beforehand.
User Role	A general user role which can use Print, Scan, Copy, e-Filing, and
	Internet fax transmission functions.

#### 1.6. Trademarks

- · The official name of Windows XP is Microsoft Windows XP Operating System.
- · The official name of Windows Vista is Microsoft Windows Vista Operating System.
- · Microsoft, Windows and the brand names and product names of other Microsoft products are trademarks of Microsoft Corporation in the US and other countries.
- · TopAccess is a trademark of Toshiba Tec Corporation.
- · Other company and product names given in this manual or displayed in this software may be the trademarks of their respective companies.



#### 2. CONFORMANCE CLAIM

#### 2.1. CC Conformance Claim

The ST and TOE are conformant to the following CC specifications:

Common Criteria version: Version 3.1 Release 3

Part 1: Introduction and general model July 2009 Version 3.1 Revision 3 Final Part 2: Security functional components July 2009 Version 3.1 Revision 3 Final Part 3: Security assurance components July 2009 Version 3.1 Revision 3 Final

ST conformance for CC part2: CC part2 Extend ST conformance for CC part3: CC part3 Conformant

#### 2.2. PP conformance Claim, Package conformance Claim

#### 2.2.1. PP conformance Claim

The ST conforms to following PP.

PP Identification: IEEE Std 2600.1-2009

PP Registration: CCEVS-VR-VID10340-2009

PP Version: 1.0

Date: June 2009

#### 2.2.2. Package conformance Claim

This ST conforms to Common Criteria Evaluation Assurance Level (EAL) 3 augmented by ALC\_FLR.2. SFR Packages conform to PP are as follows.

IEEE Std 2600.1-PRT, SFR Package for Hardcopy Device Print Functions, Operational Environment A (Package Version 1.0, dated June 2009)

IEEE Std 2600.1-SCN, SFR Package for Hardcopy Device Scan Functions, Operational Environment A (Package Version 1.0, dated June 2009)

IEEE Std 2600.1-CPY, SFR Package for Hardcopy Device Copy Functions, Operational Environment A (Package Version 1.0, dated June 2009)

IEEE Std 2600.1-DSR, SFR Package for Hardcopy Device Document Storage and Retrieval Functions, Operational Environment A (Package Version 1.0, dated June 2009)

IEEE Std 2600.1-SMI, SFR Package for Hardcopy Device Shared-medium Interface Functions, Operational Environment A (Package Version 1.0, dated June 2009)

#### 2.3. Conformance Rationale

#### **2.3.1. TOE** type

TOE is Multifunction Peripheral (MFP) that includes the entire hardware and software components. The TOE provides the printing, scanning, copying, is intended to be used for the Operation Environment A defined in IEEE Std 2600.1. These are described in Chapter 1, 1.3.2 and 1.4 in the ST. Therefore TOE type is equivalent as that of defined in IEEE Std 2600.1.

#### 2.3.2. ST Conformance

The ST conforms to IEEE Std 2600.1 with demonstrate that it is equivalent or more restrictive than the PP which is claiming demonstrable conformance.

This TOE states the SAR which conforms to EAL3 augmented by ALC\_FLR.2 in the ST as requested by PP as for the SAR which is prescribed by PP.



This is explained in more detail as follows:

#### 2.3.2.1. Security Problem Definition

Threat Agents and Threats, Assumptions, and Organizational Security Policies (OSPs) in the ST's environment are more restrictive than those defined in the IEEE Std 2600.1.

The ST's Security Problem Definition described in Chapter 3 is the one to which P.CRYPTOGRAPHY is added to PP's Security Problem Definition. As mentioned in Section 2.3.2.2, the security objectives of ST is more restrictive than those of PP. Therefore, ST's Security Problem Definition is more restrictive than PP's Security Problem Definition because all TOE which satisfies ST's Security Problem Definition satisfies PP's Security Problem Definition, and all operational environments which satisfy PP's Security Problem Definition.

#### 2.3.2.2. Security Objectives

Security Objectives for the TOE and its environment in the ST are more restrictive than those defined in the IEEE Std 2600.1. Because the ST's TOE security objectives include all PP's TOE security objectives, O.AUDIT\_STORAGE\_PROTECTED, O.AUDIT\_ACCESS\_AUTHORIZED, and O.CRYPTOGRAPHY in the ST's security objectives described in Chapter 4, the TOE described in the ST satisfies PP's TOE security objectives. Because the security policy of the operational environment in PP includes all objectives of the operational environments in the ST, OE.AUDIT\_STRAGE.PROTECTED, and OE.AUDIT\_ACCESS.AUTHORIZED, all operational environments which satisfy the security objectives of the operational environment in PP satisfy the security policy of the operational environment in this ST. Thus, ST's security objectives are more restrictive than PP's.

#### 2.3.2.3. Extended Components Definitions

The extension component definition of the ST is the same as the extension component definition of PP because the extension component definition of the ST described in Chapter 5 refers to the definition of PP as it is.

#### 2.3.2.4. SFR Components Definitions

This TOE selects the SFR described in "10.Common Security Functional Requirements (APE\_REQ)" of PP and 2600.1-PRT, 2600.1-SCN, 2600.1-DSR, 2600.1-SMI as the SFR Package.

Some SFRs are added to the statement of ST on account of restricting the capability of the TOE to address the Objectives. These SFRs do not weaken the SFRs which defined in the IEEE Std 2600.1.

Also, because additional SFRs to PP are described as stated in 2.3.2.6, it is more restrictive.

#### 2.3.2.5. SFR Components in SFR Package Definitions

All SFRs components defined in SFR package are described in the ST as shown below, therefore the ST conform with SFR package.

SFR Package	Definition
PRT	PRT, CPY, SCN, DSR access control SFP are represented as TOE access
SCN	control SFP at FDP_ACC.1(a) and FDP_ACF.1(a).
CPY	
DSR	
SMI	FPT_FDI_EXP.1 and FTP_ITC.1 which required in IEEE Std 2600.1 are
	represented in the ST and these SFRs relevant auditable events are generated
	by FAU GEN.1 in the ST.

**Table 7 Definition of the SFR Package** 

#### 2.3.2.6. Conformance claim rationale

FAU\_STG.1, FAU\_STG.4, FAU\_SAR.1, and FAU\_SAR.2 are added according to PP APPLICATION NOTE7 so that the TOE maintains and manages the audit log. FIA\_AFL.1, FIA\_UAU.7, and FIA\_SOS.1 are added according to PP APPLICATION NOTE36 so that the TOE performs authentication. FCS\_COP.1 are added according to the organizational security policies, P. CRYPTGRAPHY. Although FMT\_MOF.1 is added in order to control behavior of the security function, this addition does not damage the SFR requirements prescribed in PP.



#### 3. SECURITY PROBLEM DEFINITION

#### 3.1. Threats agents

This security problem definition addresses threats posed by four categories of threat agents:

- a) Persons who are not permitted to use the TOE who may attempt to use the TOE.
- b) Persons who are authorized to use the TOE who may attempt to use TOE functions for which they are not authorized.
- Persons who are authorized to use the TOE who may attempt to access data in ways for which they are not authorized.
- d) Persons who unintentionally cause a software malfunction that may expose the TOE to unanticipated threats.

The threats and policies defined in this ST address the threats posed by these threat agents.

#### 3.2. Threats to TOE Assets

The threats identified in the following Table sections are addressed by the TOE and/or Operating Environment.

Table 8 Threat to User Data for the TOE

Threat	Affected Asset	Description
T.DOC.DIS	D.DOC	User Document Data may be disclosed to unauthorized persons
T.DOC.ALT	D.DOC	User Document Data may be altered by unauthorized persons
T.FUNC.ALT	D.FUNC	User Function Data may be altered by unauthorized persons

Table 9 Threats to TSF Data for the TOE

Threat	Affected Asset	Description
T.PROT.ALT	D.PROT	TSF Protected Data may be altered by unauthorized persons
T.CONF.DIS	D.CONF	TSF Confidential Data may be disclosed to unauthorized persons
T.CONF.ALT	D.CONF	TSF Confidential Data may be altered by unauthorized persons

#### 3.3. Organizational Security Policies for the TOE

This section describes the Organizational Security Policies (OSPs) that apply to the TOE. OSPs are used to provide a basis for security objectives that are commonly desired by TOE Owners in this operational environment but for which it is not practical to universally define the assets being protected or the threats to those assets.

Table 10 Organizational Security Policies for the TOE

Name	Description
P.USER.AUTHORIZATION	To preserve operational accountability and security, Users will be
	authorized to use the TOE only as permitted by the TOE Owner.
P.SOFTWARE.VERIFICATION	To detect malfunction of the TOE, procedures will exist to
	self-verify executable code in the TOE.
P.AUDIT.LOGGING	To preserve operational accountability and security, records that
	provide an audit trail of TOE use and security-relevant events will
	be created, maintained, and protected from unauthorized
	disclosure or alteration, and will be reviewed by authorized
	personnel.
P.INTERFACE.MANAGEMENT	To prevent unauthorized use of the external interfaces of the TOE,
	operation of those interfaces will be controlled by the TOE and its
	IT environment.
P.CRYPTOGRAPHY	User document data stored in an HDD must be encrypted to
	improve the secrecy of the document.



#### 3.4. Assumptions

The Security Objectives and Security Functional Requirements defined in subsequent sections of this ST are based on the condition that all of the assumptions described in this section are satisfied.

**Table 11 Assumptions for the TOE** 

Assumption	Description
A.ACCESS.MANAGED	The TOE is located in a restricted or monitored environment that
	provides protection from unmanaged access to the physical
	components and data interfaces of the TOE.
A.USER.TRAINING	TOE Users are aware of the security policies and procedures of
	their organization, and are trained and competent to follow those
	policies and procedures.
A.ADMIN.TRAINING	Administrators are aware of the security policies and procedures
	of their organization, are trained and competent to follow the
	manufacturer's guidance and documentation, and correctly
	configure and operate the TOE in accordance with those policies
	and procedures.
A.ADMIN.TRUST	Administrators do not use their privileged access rights for
	malicious purposes.



## 4. SECURITY OBJECTIVE

This section describes the security objectives that the TOE shall fulfill.

#### 4.1. Security Objectives for the TOE

Table 12 shows the security objectives which include all security objectives for the TOE described in PP and in which O.AUDIT STORAGE.PROTECTED, O.AUDIT ACCESS.AUTHORIZED, and O.CRYPTOGRAPHY are added to.

Table 12 Security Objectives for the TOE

Objective	Definition					
O.DOC.NO_DIS	The TOE shall protect User Document Data from unauthorized					
	disclosure.					
O.DOC.NO_ALT	The TOE shall protect User Document Data from unauthorized					
	alteration.					
O.FUNC.NO_ALT	The TOE shall protect User Function Data from unauthorized					
	alteration.					
O.PROT.NO_ALT	The TOE shall protect TSF Protected Data from unauthorized					
	alteration.					
O.CONF.NO_DIS	The TOE shall protect TSF Confidential Data from unauthorized					
	disclosure.					
O.CONF.NO_ALT	The TOE shall protect TSF Confidential Data from unauthorized					
	alteration.					
O.USER.AUTHORIZED	The TOE shall require identification and authentication of Users, and					
	shall ensure that Users are authorized in accordance with security					
	policies before allowing them to use the TOE.					
O.INTERFACE.MANAGED	The TOE shall manage the operation of external interfaces in					
	accordance with security policies.					
O.SOFTWARE.VERIFIED	The TOE shall provide procedures to self-verify executable code in					
	the TSF.					
O.AUDIT.LOGGED	The TOE shall create and maintain a log of TOE use and					
	security-relevant events, and prevent its unauthorized disclosure or					
	alteration.					
O.AUDIT_STORAGE.PROTECTED	The TOE shall ensure that audit records are protected from					
	unauthorized access, deletion and modifications.					
O.AUDIT_ACCESS.AUTHORIZED	The TOE shall ensure that audit records can be accessed in order to					
	detect potential security violations, and only by authorized persons.					
O.CRYPTOGRAPHY	TOE shall encrypt it at the time of storing the user document data to					
	an HDD.					

#### 4.2. Security Objectives for the Operational environment

This section describes the security objectives that must be fulfilled by the methods in the operational environment for the TOE. Refer to the objectives for the operational environment in IEEE Std 2600.1.

Table 13 Security Objectives for Operational environment

Objective	Definition				
OE.PHYSICAL.MANAGED	The TOE shall be placed in a secure or monitored area that				
	provides protection from unmanaged physical access to the TOE.				
OE.INTERFACE.MANAGED	The IT environment shall provide protection from unmanaged				
	access to TOE external interfaces.				
OE.USER.AUTHORIZED	The TOE Owner shall grant permission to Users to be authorized to				
	use the TOE according to the security policies and procedures of				
	their organization.				
OE.USER.TRAINED	The TOE Owner shall ensure that Users are aware of the security				
	policies and procedures of their organization, and have the training				
	and competence to follow those policies and procedures.				
OE.ADMIN.TRAINED	The TOE Owner shall ensure that TOE Administrators are aware of				
	the security policies and procedures of their organization, have the				



Objective	Definition					
	training, competence, and time to follow the manufacturer's					
	guidance and documentation, and correctly configure and operate					
	the TOE in accordance with those policies and procedures.					
OE.ADMIN.TRUSTED	The TOE Owner shall establish trust that TOE Administrators will					
	not use their privileged access rights for malicious purposes.					
OE.AUDIT.REVIEWED	The TOE Owner shall ensure that audit logs are reviewed at					
	appropriate intervals for security violations or unusual patterns of					
	activity.					

# 4.3. Security Objectives rationale

This section demonstrates that each threat, organizational security policy, and assumption are mitigated by at least one security objective for the TOE (Refer to the Completeness of security objectives) and that those security objectives counter the threats, enforce the policies, and uphold the assumptions. (Refer to the Sufficiency of security objectives). Table 14 shows the completeness of Security Objectives and Table 15 shows the Sufficiency of the objectives.

**Table 14** Completeness of Security Objectives

		Objectives																		
Threats. Policies, and Assumptions	O.DOC.NO_DIS	O.DOC.NO_ALT	O.FUNC.NO_ALT	O.PROT.NO_ALT	O.CONF.NO_DIS	O.CONF.NO_ALT	O.USER.AUTHORIZED	OE.USER.AUTHORIZED	O.SOFTWARE.VERIFIED	O.AUDIT.LOGGED	O.AUDIT_STORAGE.PROTECTED	O.AUDIT_ACCESS.AUTHORIZED	OE.AUDIT.REVIEWED	O.INTERFACE.MANAGED	OE.PHYISCAL.MANAGED	OE.INTERFACE.MANAGED	OE.ADMIN.TRAINED	OE.ADMIN.TRUSTED	OE.USER.TRAINED	O.CRYPTOGRAPHY
T.DOC.DIS	1						1	1												
T.DOC.ALT		1					1	1												
T.FUNC.ALT			✓				>	✓												
T.PROT.ALT				>			>	✓												
T.CONF.DIS					>		>	✓												
T.CONF.ALT						✓	>	✓												
P.USER.AUTHORIZATION							>	✓												
P.SOFTWARE.VERIFICATION									✓											
P.AUDIT.LOGGING										✓	✓	✓	✓							
P.INTERFACE.MANAGEMENT														✓		✓				
A.ACCESS.MANAGED															/					
A.ADMIN.TRAINING																	/			
A.ADMIN.TRUST																		/		
A.USER.TRAINING																			✓	
P.CRYPTOGRAPHY																				1



Table 15 Sufficiency of Security Objectives

Threats. Policies, and assumptions	Summary	Objectives and rationale
T.DOC.DIS	User Document Data may be disclosed to unauthorized persons.	O.DOC.NO_DIS protects D.DOC from unauthorized disclosure.  O.USER.AUTHORIZED establishes user identification and authentication as the basis for authorization.  OE.USER.AUTHORIZED establishes responsibility of the TOE Owner to appropriately grant authorization.
T.DOC.ALT	User Document Data may be altered by unauthorized persons.	O.DOC.NO_ALT protects D.DOC from unauthorized alteration. O.USER.AUTHORIZED establishes user identification and authentication as the basis for authorization. OE.USER.AUTHORIZED establishes responsibility of the TOE Owner to appropriately grant authorization.
T.FUNC.ALT	User Function Data may be altered by unauthorized persons.	O.FUNC.NO_ALT protects D.FUNC from unauthorized alteration.  O.USER.AUTHORIZED establishes user identification and authentication as the basis for authorization.  OE.USER.AUTHORIZED establishes responsibility of the TOE Owner to appropriately grant authorization.
T.PROT.ALT	TSF Protected Data may be altered by unauthorized persons.	O.PROT.NO_ALT protects D.PROT from unauthorized alteration. O.USER.AUTHORIZED establishes user identification and authentication as the basis for authorization. OE.USER.AUTHORIZED establishes responsibility of the TOE Owner to appropriately grant authorization.
T.CONF.DIS	TSF Confidential Data may be disclosed to unauthorized persons.	O.CONF.NO_DIS protects D.CONF from unauthorized disclosure.  O.USER.AUTHORIZED establishes user identification and authentication as the basis for authorization.  OE.USER.AUTHORIZED establishes responsibility of the TOE Owner to appropriately grant authorization.
T.CONF.ALT	TSF Confidential Data may be altered by unauthorized persons.	O.CONF.NO_ALT protects D.CONF from unauthorized alteration.  O.USER.AUTHORIZED establishes user identification and authentication as the basis for authorization.  OE.USER.AUTHORIZED establishes responsibility of the TOE Owner to appropriately grant authorization.
P.USER.AUTHORIZATION	Users will be authorized to use the TOE.	O.USER.AUTHORIZED establishes user identification and authentication as the basis for authorization to use the TOE.  OE.USER.AUTHORIZED establishes responsibility of the TOE Owner to appropriately grant authorization.



Threats. Policies, and	Summary	
assumptions	Summary	Objectives and rationale
P.SOFTWARE.VERIFICATION	Procedures will exist to self-verify executable code in the TSF.	O.SOFTWARE.VERIFIED provides procedures to self-verify executable code in the TSF.
P.AUDIT.LOGGING	An audit trail of TOE use and security-relevant events will be created, maintained, protected, and reviewed.	O.AUDIT.LOGGED creates and maintains a log of TOE use and security-relevant events, and prevents unauthorized disclosure or alteration.  O.AUDIT_STORAGE.PROTECTED protects audit records from unauthorized access, deletion and modifications.  O.AUDIT_ACCESS.AUTHORIZED provides audit records accessed in order to detect potential security violation, and only by authorized persons.  OE.AUDIT.REVIEWED establishes responsibility of the TOE Owner to ensure that audit logs are appropriately reviewed.
P.INTERFACE.MANAGEMENT	Operation of external interfaces will be controlled by the TOE and its IT environment.	O.INTERFACE.MANAGED manages the operation of external interfaces in accordance with security policies.  OE.INTERFACE.MANAGED establishes a protected environment for TOE external interfaces.
P.CRYPTOGRAPHY	Cryptographic operation will be controlled by TOE.	O.CRYPTOGRAPHY encrypts D.DOC stored in HDD by TOE.
A.ACCESS.MANAGED	The TOE environment provides protection from unmanaged access to the physical components and data interfaces of the TOE.	OE.PHYSICAL.MANAGED establishes a protected physical environment for the TOE.
A.ADMIN.TRAINING	TOE Users are aware of and trained to follow security policies and procedures	OE.ADMIN.TRAINED establishes responsibility of the TOE Owner to provide appropriate Administrator training.
A.ADMIN.TRUST	Administrators do not use their privileged access rights for malicious purposes.	OE.ADMIN.TRUSTED establishes responsibility of the TOE Owner to have a trusted relationship with Administrators.
A.USER.TRAINING	Administrators are aware of and trained to follow security policies and procedures.	OE.USER.TRAINED establishes responsibility of the TOE Owner to provide appropriate User training.



#### 5. EXTENDED COMPONENTS DEFINITION

This ST defines components that are extensions to Common Criteria 3.1 Revision 3, Part 2. This ST defines the extended component quoting a description of the Protection Profile.

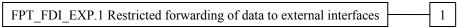
## FPT FDI EXP Restricted forwarding of data to external interfaces

#### Family behaviour:

This family defines requirements for the TSF to restrict direct forwarding of information from one external interface to another external interface.

Many products receive information on specific external interfaces and are intended to transform and process this information before it is transmitted on another external interface. However, some products may provide the capability for attackers to misuse external interfaces to violate the security of the TOE or devices that are connected to the TOE's external interfaces. Therefore, direct forwarding of unprocessed data between different external interfaces is forbidden unless explicitly allowed by an authorized administrative role. The family FPT FDI EXP has been defined to specify this kind of functionality.

#### **Component leveling:**



FPT\_FDI\_EXP.1 Restricted forwarding of data to external interfaces provides for the functionality to require TSF controlled processing of data received over defined external interfaces before these data are sent out on another external interface. Direct forwarding of data from one external interface to another one requires explicit allowance by an authorized administrative role.

#### Management: FPT FDI EXP.1

The following actions could be considered for the management functions in FMT:

- a) Definition of the role(s) that are allowed to perform the management activities
- b) Management of the conditions under which direct forwarding can be allowed by an administrative role
- c) Revocation of such an allowance

#### Audit: FPT\_FDI\_EXP.1

The following actions should be auditable if FAU\_GEN Security Audit Data Generation is included in the PP/ST:

There are no auditable events foreseen.

#### Rationale:

Quite often, a TOE is supposed to perform specific checks and process data received on one external interface before such (processed) data are allowed to be transferred to another external interface. Examples are firewall systems but also other systems that require a specific work flow for the incoming data before it can be transferred. Direct forwarding of such data (i.e., without processing the data first) between different external interfaces is therefore a function that—if allowed at all—can only be allowed by an authorized role.

It has been viewed as useful to have this functionality as a single component that allows specifying the property to disallow direct forwarding and require that only an authorized role can allow this. Since this is a function that is quite common for a number of products, it has been viewed as useful to define an extended component.

The Common Criteria defines attribute-based control of user data flow in its FDP class. However, in this Protection Profile, the authors needed to express the control of both user data and TSF data flow using administrative control instead of attribute-based control. It was found that using FDP\_IFF and FDP\_IFC for this purpose resulted in SFRs that were either too implementation-specific for a Protection Profile or too unwieldy for refinement in a Security Target. Therefore, the authors decided to define an extended component to address



this functionality.

This extended component protects both user data and TSF data, and it could therefore be placed in either the FDP or the FPT class. Since its purpose is to protect the TOE from misuse, the authors believed that it was most appropriate to place it in the FPT class. It did not fit well in any of the existing families in either class, and this led the authors to define a new family with just one member.

FPT\_FDI\_EXP.1 Restricted forwarding of data to external interfaces

**Hierarchical to:** No other components

**Dependencies:** FMT\_SMF.1 Specification of Management Functions

FMT\_SMR.1 Security roles

FPT\_FDI\_EXP.1.1 The TSF shall provide the capability to restrict data received on [assignment: list of

external interfaces] from being forwarded without further processing by the TSF to

[assignment: list of external interfaces].



# 6. SECURITY REQUIREMENTS

#### 6.1. Security Functional Requirements

The security functional requirements are given in detail in the following subsections. These requirements are verbatim from IEEE Std 2600.1 Protection Profile A with appropriate selection or assignments provided. The following Table summarizes the security functional requirements claimed.

#### 6.1.1. Class FAU: Security audit

(1) FAU\_GEN.1 Audit data generation

Hierarchical to: No other components

Dependencies: FPT\_STM.1 Reliable time stamps

**FAU\_GEN.1.1** The TSF shall be able to generate an audit record of the following auditable events:

- Start-up and shutdown of the audit functions; and

- All auditable events for the [selection, choose one of: minimum, basic, detailed, not specified] level of audit; and
- All auditable Events as each is defined for its Audit Level (if one is specified) for the Relevant SFR in Table 16; [assignment: other specifically defined auditable events]

[selection, choose one of: minimum, basic, detailed, not specified]

- not specified

[assignment: other specifically defined auditable events]

- none

**FAU\_GEN.1.2** The TSF shall record within each audit record at least the following information:

- Date and time of the event, type of event, subject identity (if applicable), and the outcome (success or failure) of the event; and
- For each audit event type, based on the auditable event definitions of the functional components included in the PP/ST, for each Relevant SFR listed in Table 16:(1) information as defined by its Audit Level (if one is specified), and (2) all Additional Information (if any is required); [assignment: other audit relevant information]

[assignment: other audit relevant information]

- none

**Table 16 Audit Data Requirements** 

Auditable event	Relevant SFR	Audit level	Additional information	Details (Actual event names)						
None	FAU_SAR.1	Minimum	None required	None						
None	FAU_SAR.2	Minimum	None required	None						
None	FAU_STG.1	Minimum	None required	None						
None	FAU_STG.4	Minimum	None required	None						
None	FAU_GEN.1	Minimum	None required	None						
None	FAU_GEN.2	Minimum	None required	None						
Success and failure, and the type of cryptographic operation	FCS_COP.1	Minimum	None required	• Success of encryption • Failure of encryption • Success of decryption • Failure of decryption						
None	FDP_ACC.1(a)	Minimum	None required	None						
None	FDP_ACC.1(b)	Minimum	None required	None						



Auditable avent	Dalayant SFD	Audit laval	Additional	Details
				(Actual event names)
Auditable event  Job completion	FDP_ACF.1(b)	Audit level Not specified	Type of job	(Actual event names)  Success of the reading demand of D.DOC  Success of the deletion demand of D.DOC  Success of the modify demand of D.FUNC  Success of the deletion demand of D.FUNC  Termination of job  Success of the modify demand of D.DOC  Success of the Print function demand  Success of the Scan function demand  Success of the Copy function demand  Success of e-Filing function demand  Termination of job
None	FDP RIP.1	Minimum	None required	None
Both successful and unsuccessful use of the user authentication mechanism	FIA_UAU.1	Basic	None required	Failure of login (Failure of the password verification)     Success of login (Success of password verification)
None	FIA_UAU.7	Minimum	None required	None
Both successful and unsuccessful use of the identification mechanism	FIA_UID.1	Basic	Attempted user identity, if available	• Success of login (Success of the User ID verification) • Failure of login (Failure of the User ID verification)
The reaching of the threshold for the unsuccessful user authentication attempts and the actions (e.g. disabling of a terminal) taken and the subsequent, if appropriate, restoration to the normal state (e.g. re-enabling of a terminal)	FIA_AFL.1	Minimum	None required	Login refusal by the certification trial number of times over     Release of login denied
None	FIA_ATD.1	Minimum	None required	None
Rejection by the TSF of any tested secret	FIA_SOS.1	Minimum	None required	Failure of the login password modify
Unsuccessful binding of user security attributes to a subject (e.g. creation of a subject).	FIA_USB.1	Minimum	None required	Failure of binding User Token



			Additional	Details
Auditable event	Relevant SFR	Audit level	information	(Actual event names)
None	FMT_MTD.1	Minimum	None required	None
Use of the management functions	FMT_SMF.1	Minimum	None required	Use of the management functions
Modifications to the group of users that are part of a role	FMT_SMR.1	Minimum	None required	None (They will not be modified.)
None	FMT_MSA.1(a)	Minimum	None required	None
None	FMT_MSA.1(b)	Minimum	None required	None
None	FMT_MSA.3(a)	Minimum	None required	None
None	FMT_MSA.3(b)	Minimum	None required	None
None	FMT_MOF.1	Minimum	None required	None
Changes to the time	FPT_STM.1	Minimum	None required	Modify the time
None	FPT_TST.1	Minimum	None required	None
None	FPT_FDI_EXP.1	Minimum	None required	None
Termination of an interactive session by the session locking mechanism	FTA_SSL.3	Minimum	None required	Termination of session due to time limit
<ul><li>a) Failure of the trusted channel functions</li><li>b) Identification of the initiator and target of failed trusted channel functions</li></ul>	FTP_ITC.1	Minimum	None required	Failure of SSL comunication     Identification of the initiator and target of failed SSL communication

(2) FAU\_GEN.2 User identity association

Hierarchical to: No other components.

Dependencies: FAU\_GEN.1 Audit data generation FIA\_UID.1 Timing of identification

FAU\_GEN.2.1 For audit events resulting from actions of identified users, the TSF shall be able to

associate each auditable event with the identity of the user that caused the event.

(3) FAU\_SAR.1 Audit review

Hierarchical to: No other components.

 $\label{eq:continuous} \textbf{Dependencies:} \qquad \textbf{FAU\_GEN.1 Audit data generation}$ 

FAU\_SAR.1.1 The TSF shall provide [assignment: authorised users] with the capability to read

[assignment: list of audit information] from the audit records.

[assignment: authorised users]

- refer to Table 17

[assignment: list of audit information]

- refer to Table 17



#### **Table 17** List of Audit Information

<b>Authorised Users</b>	Audit Information
U.NORMAL	Job log information which is generated by own job
U.ADMINISTRATOR	All log information
U.ACCOUNTMANAGER	None
U.AUDITOR	All log information
U.FAXOPERATOR	Job log information which is generated by own Internet Fax transmission job

**FAU\_SAR.1.2** The TSF shall provide the audit records in a manner suitable for the user to interpret the

information.

(4) FAU\_SAR.2 Restricted audit review

Hierarchical to: No other components.

Dependencies: FAU\_SAR.1 Audit review

**FAU SAR.2.1** The TSF shall prohibit all users read access to the audit records, except those users that

have been granted explicit read-access.

(5) FAU STG.1 Protected audit trail storage

Hierarchical to: No other components.

Dependencies: FAU\_GEN.1 Audit data generation

FAU\_STG.1.1 The TSF shall protect the stored audit records in the audit trail from unauthorised

deletion.

**FAU STG.1.2** The TSF shall be able to [selection, choose one of: prevent, detect] unauthorised

modifications to the stored audit records in the audit trail.

[selection, choose one of: *prevent, detect*]

- prevent

(6) FAU STG.4 Prevention of audit data loss

Hierarchical to: FAU STG.3 Action in case of possible audit data loss

Dependencies: FAU\_STG.1 Protected audit trail storage

FAU\_STG.4.1 The TSF shall [selection, choose one of: "ignore audited events", "prevent audited

events, except those taken by the authorised user with special rights", "overwrite the oldest stored audit records"] and [assignment: other actions to be taken in case of audit

*storage failure*] if the audit trail is full.

[selection, choose one of: "ignore audited events", "prevent audited events, except those taken by the authorised user with special rights", "overwrite the oldest stored audit

records"]

- "overwrite the oldest stored audit records"

[assignment: other actions to be taken in case of audit storage failure]

- none

#### 6.1.2. Class FDP: User data protection

The Security Function Policy (SFP) described in Table 18 is referenced by the Class FDP SFRs in this clause.

(1) FDP ACC.1(a) Subset access control

**Hierarchical to:** No other components.

Dependencies: FDP\_ACF.1 Security attribute based access control



FDP\_ACC.1.1(a)

The TSF shall enforce the Access Control SFP in Table 18, Table 19, Table 20, Table 21, and Table 22 on the list of users as subjects, objects, and operations among subjects and objects covered by the Access Control SFP in Table 18, Table 19, Table 20, Table 21, and Table 22.

**Table 18 Common Access Control SFP** 

Object	Function Attribute	Object Attribute	Operation(s)	Subject	Subject Attribute	Access Control Rule
D.DOC	+CPY +PRT +SCN	User ID	Delete	U.NORMAL	User ID	If the User ID matchs, the U.NORMAL is permitted to delete the D.DOC except Internet Fax reception D.DOC.
		None	Delete	U.ADMINIS TRATOR	Role	If the Subject is U.ADMINISTRATOR, operation except deleting Internet Fax reception D.DOC is permitted.
D.FUNC (Address Book)	+SCN +DSR	None	Delete, Modify	U.ADMINIS TRATOR	Role	If the Subject is U.ADMINISTRATOR, operation is permitted.

#### Table 19 CPY Access Control SFP

Object	Function Attribute	Object Attribute	Operation(s)	Subject	Subject Attribute	Access Control Rule
D.DOC	+CPY	None	Read	U.NORMAL	None	None

Table 20 PRT Access Control SFP

Object	Function Attribute	Object Attribute	Operation(s)	Subject	Subject Attribute	Access Control Rule
D.DOC	+PRT	User ID	Read	U.NORMAL	User ID	If the User ID does
						not match, operation is denied.
		None	Read	U.FAXOPER ATOR	Role	If the Subject is U.FAXOPERATOR, Internet Fax operation to D.DOC is permitted.
D.FUNC (Print job in Print		User ID	Delete	U.NORMAL	User ID	If the User ID does not match, operation is denied.
Hold Queue)		None	Delete	U.ADMINIS TRATOR	Role	If the Subject is U.ADMINISTRATOR, operation is permitted.
		None	Modify	U.USER	None	Operation of U.USER is denied.
D.FUNC (Internet Fax reception job in Print Hold Queue)		None	Modify, Delete	U.USER	None	Operation of U.USER is denied.



Table 21 SCN Access Control SFP

Object	Function Attribute	Object Attribute	Operation(s)	Subject	Subject Attribute	Access Control Rule
D.DOC	+SCN	User ID	Read	U.NORMAL,	User ID	If the User ID does
				U.FAXOPER		not match, operation is
				ATOR		denied.

Table 22 DSR Access Control SFP

Object	Function Attribute	Object Attribute	Operation(s)	Subject	Subject Attribute	Access Control Rule
D.DOC	+DSR	e-Filing Box	Read,	U.NORMAL,	e-Filing Box	If e-Filing Box
		password	Delete,	U.ADMINIS	Password	Password does not
			Modify,	TRATOR		match, operation is
						denied.
						If the entered e-Filing
						Box Password is that
						of the Built-in
						Administrator
						Account, operation is
						permitted.
		None	Delete	U.ADMINIS	Role	If the Subject is
				TRATOR		U.ADMINISTRATOR,
						operation is permitted.
		None	Read,	U.ADMINIS	User ID	If the User ID is that
			Modify,	TRATOR		of the Built-in
			Delete			Administrator
						Account, operation is
						permitted.

(2) FDP\_ACC.1(b) Subset access control

Hierarchical to: No other components.

Dependencies: FDP\_ACF.1 Security attribute based access control

FDP\_ACC.1.1(b) The TSF shall enforce the TOE Function Access Control SFP on users as subjects, TOE

functions as objects, and the right to use the functions as operations as specified in Table

23.

Table 23 The TOE Function Access Control SFP

Object (TOE Function)	Object Attribute	Subject	Subject Attribute	Access Control Rule
F.PRT	Permission	U.NORMAL,	Allocation	If an Allocation Role is included in the
	Role	U.FAXOPERATOR	Role	Permission Role of F.PRT, U.NORMAL or
				U.FAXOPERATOR is permitted to execute
				F.PRT.
F.SCN	Permission	U.NORMAL,	Allocation	If an Allocation Role is included in the
	Role	U.FAXOPERATOR	Role	Permission Role of F.SCN, U.NORMAL or
				U.FAXOPERATOR is permitted to execute
				F.SCN.
F.CPY	Permission	U.NORMAL	Allocation	If an Allocation Role is included in the
	Role		Role	Permission Role of F.CPY, U.NORMAL is
				permitted to execute F.CPY.
F.DSR	Permission	U.NORMAL	Allocation	If an Allocation Role is included in the
	Role		Role	Permission Role of F.DSR, U.NORMAL is
				permitted to execute F.DSR.



(3) FDP\_ACF.1(a) Security attribute based access control

Hierarchical to: No other components.

**Dependencies:** FDP ACC.1 Subset access control

FMT MSA.3 Static attribute initialisation

FDP\_ACF.1.1(a) The TSF shall enforce the Access Control SFP in Table 18, Table 19, Table 20, Table 21,

and Table 22 to objects based on the following: the list of users as subjects and objects controlled under the Access Control SFP in Table 18, Table 19, Table 20, Table 21, and Table 22, and for each, the indicated security attributes in Table 18, Table 19, Table 20,

Table 21, and Table 22.

FDP\_ACF.1.2(a) The TSF shall enforce the following rules to determine if an operation among controlled

subjects and controlled objects is allowed: rules specified in the Access Control SFP in Table 18, Table 19, Table 20, Table 21, and Table 22 governing access among controlled users as subjects and controlled objects using controlled operations on controlled objects.

FDP\_ACF.1.3(a) The TSF shall explicitly authorise access of subjects to objects based on the following

additional rules: [assignment: rules, based on security attributes, that explicitly authorize

access of subjects to objects].

[assignment: rules, based on security attributes, that explicitly authorize access of

*subjects to objects*]

- refer to Table 18, Table 19, Table 20, Table 21, and Table 22

FDP\_ACF.1.4(a) The TSF shall explicitly deny access of subjects to objects based on the [assignment:

rules, based on security attributes, that explicitly deny access of subjects to objects].

[assignment: rules, based on security attributes, that explicitly deny access of subjects to

objects]

- none

(4) FDP\_ACF.1(b) Security attribute based access control

**Hierarchical to:** No other components.

Dependencies: FDP ACC.1 Subset access control

FMT\_MSA.3 Static attribute initialisation

FDP\_ACF.1.1(b) The TSF shall enforce the TOE Function Access Control SFP to objects based on the

following: users and [assignment: list of TOE functions and the security attribute(s) used

to determine the TOE Function Access Control SFP].

[assignment: list of TOE functions and the security attribute(s) used to determine the

TOE Function Access Control SFP]

- refer to Table 23

FDP\_ACF.1.2(b) The TSF shall enforce the following rules to determine if an operation among controlled

subjects and controlled objects is allowed: [selection: the user is explicitly authorized by U.ADMINISTRATOR to use a function, a user that is authorized to use the TOE is automatically authorized to use the functions [assignment: list of functions], [assignment:

other conditions]].

[selection: the user is explicitly authorized by U.ADMINISTRATOR to use a function, a user that is authorized to use the TOE is automatically authorized to use the functions

[assignment: list of functions], [assignment: other conditions]]

- the user is explicitly authorized by U.ADMINISTRATOR to use a function

**FDP\_ACF.1.3(b)** The TSF shall explicitly authorise access of subjects to objects based on the following additional rules: the user acts in the role U.ADMINISTRATOR: [assignment: other rules,

based on security attributes, that explicitly authorise access of subjects to objects].

[assignment: other rules, based on security attributes, that explicitly authorise access of subjects to objects]

- none



FDP ACF.1.4(b) The TSF shall explicitly deny access of subjects to objects based on the [assignment:

rules based on security attributes that explicitly deny access of subjects to objects].

[assignment: rules based on security attributes that explicitly deny access of subjects to

objects]

- none

(5) FDP\_RIP.1 Subset residual information protection

Hierarchical to: No other components.

Dependencies: No dependencies

FDP\_RIP.1.1 The TSF shall ensure that any previous information content of a resource is made

unavailable upon the [selection: allocation of the resource to, deallocation of the

resource from] the following objects: D.DOC, [assignment: list of objects].

[selection: allocation of the resource to, deallocation of the resource from]

- deallocation of the resource from

[assignment: list of objects]

- none

#### 6.1.3. Class FIA: Identification and authentication

(1) FIA\_ATD.1 User attribute definition

Hierarchical to: No other components.

Dependencies: No dependencies

**FIA\_ATD.1.1** The TSF shall maintain the following list of security attributes belonging to individual

users: [assignment: list of security attributes].

[assignment: list of security attributes]

- User ID

- Allocation Role

- Role

(2) FIA\_UAU.1 Timing of authentication

**Hierarchical to:** No other components

**Dependencies:** FIA UID.1 Timing of identification

FIA\_UAU.1.1 The TSF shall allow [assignment: list of TSF-mediated actions that do not conflict with

access-controlled Functions of the TOE] on behalf of the user to be performed before

the user is authenticated.

[assignment: list of TSF-mediated actions that do not conflict with access-controlled

Functions of the TOE

- storing the document data from printer driver

- storing the document data from mail Server

FIA\_UAU.1.2 The TSF shall require each user to be successfully authenticated before allowing any

other TSF-mediated actions on behalf of that user.

(3) FIA UAU.7 Protected authentication feedback

Hierarchical to: No other components.

**Dependencies:** FIA\_UAU.1 Timing of authentication



FIA UAU.7.1

The TSF shall provide only [assignment: list of feedback] to the user while the

authentication is in progress.

[assignment: list of feedback]

- refer to Table 24

**Table 24** Protected Authentication Feedback

Action	Feedback
Input of the password	Display dummy characters

(4) FIA\_UID.1 Timing of identification

Hierarchical to: No other components
Dependencies: No dependencies

FIA\_UID.1.1 The TSF shall allow [assignment: list of TSF-mediated actions that do not conflict with

access-controlled Functions of the TOE] on behalf of the user to be performed before

the user is identified.

[assignment: list of TSF-mediated actions that do not conflict with access-controlled

Functions of the TOE

- storing the document data from mail Server

FIA\_UID.1.2 The TSF shall require each user to be successfully identified before allowing any other

TSF-mediated actions on behalf of that user.

(5) FIA\_USB.1 User-subject binding

Hierarchical to: No other components

**Dependencies:** FIA\_ATD.1 User attributes definition

FIA\_USB.1.1 The TSF shall associate the following user security attributes with subjects acting on the

behalf of that user: [assignment: list of user security attributes].

[assignment: list of user security attributes]

- User ID

- Allocation Role

- Role

- e-Filing Box Password

**FIA USB.1.2** The TSF shall enforce the following rules on the initial association of user security

attributes with the subjects acting on behalf of users: [assignment: rules for the initial

association of attributes].

[assignment: rules for the initial association of attributes]

- none

FIA USB.1.3 The TSF shall enforce the following rules governing changes to the user security

attributes with the subjects acting on behalf of users: [assignment: rules for the changing

of attributes].

[assignment: rules for the changing of attributes]

- none

(6) FIA AFL.1 Authentication failure handling

**Hierarchical to:** No other components.

**Dependencies:** FIA UAU.1 Timing of authentication

FIA\_AFL.1.1 The TSF shall detect when [selection: [assignment: positive integer number], an

administrator configurable positive integer within[assignment: range of acceptable values]] unsuccessful authentication attempts occur related to [assignment: list of

authentication events].



[selection: [assignment: positive integer number], an administrator configurable positive integer within[assignment: range of acceptable values]]

- an administrator configurable positive integer within[assignment: range of acceptable values]

[assignment: range of acceptable values]

 $-1 \sim 30$ 

[assignment: list of authentication events]

- user authentication

FIA AFL.1.2

When the defined number of unsuccessful authentication attempts has been [selection: *met, surpassed*], the TSF shall [assignment: *list of actions*].

[selection: *met, surpassed*]

- surpassed

[assignment: list of actions]

- lockout each account in lockout time

- only an administrator can release a lockout account

(7) FIA\_SOS.1 Verification of secrets

Hierarchical to: No other components. Dependencies: No dependencies.

FIA\_SOS.1.1

The TSF shall provide a mechanism to verify that secrets meet [assignment: a defined

quality metric].

[assignment: a defined quality metric]

- refer to Table 25

Table 25 User Password Policy

User Password	Available Characters	Password Length	Rule
User Password (U.NORMAL) (U.FAXOPERATOR)  User Password (U.ADMINISTRATOR) (U.ACCOUNTMANAGER) (U.AUDITOR)	Numbers: 0-9  Alphabet: A-Z, a-z  Punctuation: !#()*+, /:;=?@\\\^\_\`\\\\\\\\\\\\\\\\\\\\\\\\\\\\\\\	Min:8 Max:64	<ul> <li>User name is not allowed to be used as a password.</li> <li>Same password cannot be used successively.</li> <li>User Password is not allowed to use same characters more than 3 times successively in one password.</li> <li>Don't accept the prohibited character string that he/she can set from the TopAccess. (the plural settings are possible).</li> <li>User name is not allowed to be used as a password.</li> <li>Same password cannot be used successively.</li> <li>User Password is not allowed to use same characters more than 3 times successively in one password.</li> <li>Don't accept the prohibited character string that he/she can set from the TopAccess. (the plural settings are possible).</li> <li>A password has to include at least one alphanumeric character.</li> </ul>



6.1.4. Class FMT: Security management

(1) FMT MSA.1(a) Management of security attributes

Hierarchical to: No other components.

Dependencies: [FDP\_ACC.1 Subset access control, or

FDP IFC.1 Subset information flow control

**FMT SMR.1 Security roles** 

**FMT SMF.1 Specification of Management Functions** 

FMT MSA.1.1(a) The TSF shall enforce the Access Control SFP in Table 18, Table 19, Table 20, Table 21,

and Table 22 [assignment: access control SFP(s), information flow control SFP(s)] to restrict the ability to [selection: change\_default, query, modify, delete, [assignment: other operations]] the security attributes [assignment: list of security attributes] to [assignment:

the authorised identified roles].

[assignment: access control SFP(s), information flow control SFP(s)]

- none

[selection: change\_default, query, modify, delete, [assignment: other operations]]

- refer to Table 26, Table 27

[assignment: other operations]

- none

[assignment: list of security attributes]

- refer to Table 26, Table 27

[assignment: the authorised identified roles]

- refer to Table 26, Table 27

Table 26 Management of Object Security Attributes

Access Control SFP	Object Security Attribute	Authorised Identified Roles	Operations
Common Access Control PRT Access Control SCN Access Control	User ID	Nobody	Any operation
DSR Access Control	e-Filing Box Password	U.NORMAL, U.ADMINISTRATOR	Delete, Modify

Table 27 Management of Subject Security Attributes

Access Control SFP	Subject Security Attribute	Authorised Identified Roles	Operations
Common Access Control	User ID	U.ADMINISTRATOR,	Modify
PRT Access Control		U.ACCOUNTMANAGER	
SCN Access Control	Role	U.ADMINISTRATOR,	Delete,
		U.ACCOUNTMANAGER	Modify
DSR Access Control	Role	U.ADMINISTRATOR,	Delete,
		U.ACCOUNTMANAGER	Modify

(2) FMT MSA.1(b) Management of security attributes

**Hierarchical to:** No other components.

Dependencies: [FDP ACC.1 Subset access control, or

FDP\_IFC.1 Subset information flow control]

**FMT\_SMR.1** Security roles

FMT\_SMF.1 Specification of Management Functions



FMT MSA.1.1(b) The TSF shall enforce the TOE Function Access Control SFP, [assignment: access control SFP(s), information flow control SFP(s)] to restrict the ability to [selection: change default, query, modify, delete, [assignment: other operations] the security attributes [assignment: *list of security attributes*] to [assignment: the authorised identified roles].

[assignment: access control SFP(s), information flow control SFP(s)]

- none

[selection: change default, query, modify, delete, [assignment: other operations]]

- refer to Table 28, Table 29

[assignment: other operations] - refer to Table 28, Table 29

[assignment: list of security attributes]

- refer to Table 28, Table 29

[assignment: the authorised identified roles]

- refer to Table 28, Table 29

**Table 28** Management of Subject Attributes

Subject Attribute	Authorised Identified Roles	Operations
Allocation Role	U.ADMINISTRATOR,	Modify
	U.ACCOUNTMANAGER	-

Table 29 Management of Object Attributes

Object Attribute	Authorised Identified Roles	Operations
Permission Role	U.ADMINISTRATOR,	Modify
	U.ACCOUNTMANAGER	

#### (3) FMT MSA.3(a) Static attribute initialisation

**Hierarchical to:** No other components.

**Dependencies:** FMT MSA.1 Management of security attributes

**FMT SMR.1 Security roles** 

FMT MSA.3.1(a) The TSF shall enforce the Access Control SFP in Table 18, Table 19, Table 20, Table 21, and Table 22, [assignment: access control SFP, information flow control SFP] to provide [selection, choose one of: restrictive, permissive, [assignment: other property]] default values for security attributes that are used to enforce the SFP.

[assignment: access control SFP, information flow control SFP]

- none

[selection, choose one of: restrictive, permissive, [assignment: other property]]

- [assignment: other property]

[assignment: other property]

- refer to Table 30

### **FMT MSA.3.2(a)**

The TSF shall allow the [assignment: the authorized identified roles] to specify alternative initial values to override the default values when an object or information is created.

[assignment: the authorized identified roles]

- nobody

Table 30	Characteristics Static Attribute Initialisation	

Access Control SFP	Object	Function Attribute	Object Security Attribute	Default value for Object Security Attribute
Common	D.DOC	+CPY	User ID	User ID of U.NORMAL who
Access		+PRT		created the left Object.
Control SFP		+SCN		
		+DSR		
	D.FUNC	+CPY	User ID	User ID of U.NORMAL who
	(Print job in	+PRT		created the left Object.
	Print Hold	+SCN		
	Queue)	+DSR		
PRT Access	D.DOC	+PRT	User ID	User ID of U.NORMAL who
Control SFP				created the left Object.
DSR Access	D.DOC	+DSR	e-Filing Box	e-Filing Box Password which was
Control SFP			Password	entered when the left object was
				created.

(4) FMT\_MSA.3(b) Static attribute initialisation

Hierarchical to: No other components.

Dependencies: FMT MSA.1 Management of security attributes

**FMT\_SMR.1** Security roles

FMT\_MSA.3.1(b) The TSF shall enforce the TOE Function Access Control Policy, [assignment: access

control SFP, information flow control SFP] to provide [selection, choose one of: restrictive, permissive, [assignment: other property]] default values for security attributes

that are used to enforce the SFP.

[assignment: access control SFP, information flow control SFP]

- none

[selection, choose one of: restrictive, permissive, [assignment: other property]]

- [assignment: other property]

[assignment: other property]

- refer to Table 31

**Table 31 Static Attribute Initialisation** 

Object	Security	Characteristics which restricts access only to Subject with any	
(TOE Function)	Attribute	of the following attributes	
F.PRT	Permission Role	Print Role, PrintOperator Role, FaxOperator Role, User Role	
F.SCN	Permission Role	ScanOperator Role, FaxOperator Role, User Role	
F.CPY	Permission Role	CopyOperator Role, User Role	
F.DSR	Permission Role	ScanOperator Role, Administrator Role, e-FilingOperator Role,	
		User Role	

**FMT\_MSA.3.2(b)** The TSF shall allow the [assignment: *the authorized identified roles*] to specify alternative initial values to override the default values when an object or information is

created

[assignment: the authorized identified roles]

- nobody

(5) FMT\_MTD.1 Management of TSF data

Hierarchical to: No other components.

Dependencies: FMT\_SMR.1 Security roles

FMT\_SMF.1 Specification of Management Functions



FMT\_MTD.1.1(a) The TSF shall restrict the ability to [selection: change\_default, query, modify, delete, clear, [assignment: other operations]] the [assignment: list of TSF data] to [selection, choose one of: Nobody, [selection: U.ADMINISTRATOR, [assignment: the authorized identified roles except U.NORMAL]]].

[selection: change default, query, modify, delete, clear, [assignment: other operations]]

- refer to Table 32

[assignment: other operations]

- refer to Table 32

[assignment: list of TSF data]

- refer to Table 32

[selection, choose one of: Nobody, [selection: U.ADMINISTRATOR, [assignment: the authorized identified roles except U.NORMAL]]]

- [selection: U.ADMINISTRATOR, [assignment: the authorized identified roles except U.NORMAL]]

[selection: U.ADMINISTRATOR, [assignment: the authorized identified roles except U.NORMAL]]

- [assignment: the authorized identified roles except U.NORMAL]

[assignment: the authorized identified roles except U.NORMAL]

- refer to Table 32

Table 32 Operation of TSF Data

Classification	TSF Data	Authorized Identified Roles	Operations
Confidential Data	All Job Logs	U.ADMINISTRATOR	Query, Delete, Export
		U.AUDITOR	Query
	Job Logs (Only Internet Fax transmission own job log)	U.FAXOPERATOR	Query
	Message Logs	U.ADMINISTRATOR	Query, Delete, Export
		U.AUDITOR	Query
	User Password (U.ADMINISTRATOR)	U.ADMINISTRATOR, U.ACCOUNTMANAGER	Modify, Export
	User Password (U.ACCOUNTMANAGER)	U.ADMINISTRATOR, U.ACCOUNTMANAGER	Modify, Export
	User Password (U.AUDITOR)	U.AUDITOR who relates to this TSF Data.	Modify,
		U.ADMINISTRATOR, U.ACCOUNTMANAGER	Modify, Export
	User Password (U.FAXOPERATOR)	U.FAXOPERATOR who relates to this TSF Data.	Modify
		U.ADMINISTRATOR, U.ACCOUNTMANGER	Modify, Export
	HDD Encryption Key	Nobody	Any operation
Protected Data	ACL Information	U.ADMINISTRATOR, U.ACCOUNTMANAGER	Modify
	Allowable number of entry for Login Password	U.ADMINISTRATOR	Modify
	Lockout Time	U.ADMINISTRATOR	Modify
	Locked-out Account Status	U.ADMINISTRATOR, U.ACCOUNTMANGER	Clear



Classification	TSF Data	Authorized Identified Roles	Operations
	Auto Logout Time	U.ADMINISTRATOR	Modify
	Date and Time Information	U.ADMINISTRATOR	Modify
	User Password Policy Information	U.ADMINISTRATOR	Modify

# FMT\_MTD.1.1(b) The TSF shall restrict the ability to [selection: change\_default, query, modify, delete,

clear, [assignment: other operations]] the [assignment: list of TSF data associated with a U.NORMAL or TSF data associated with documents or jobs owned by a U.NORMAL] to [selection, choose one of: Nobody, [selection: U.ADMINISTRATOR, the U.NORMAL to whom such TSF data are associated]].

[selection: change default, query, modify, delete, clear, [assignment: other operations]]

#### - refer to Table 33

[assignment: other operations]

#### - refer to Table 33

[assignment: list of TSF data associated with a U.NORMAL or TSF data associated with documents or jobs owned by a U.NORMAL]

#### - refer to Table 33

[selection, choose one of: Nobody, [selection: U.ADMINISTRATOR, the U.NORMAL to whom such TSF data are associated]]

# - [selection: U.ADMINISTRATOR, the U.NORMAL to whom such TSF data are associated]

[selection: U.ADMINISTRATOR, the U.NORMAL to whom such TSF data are associated]

## - refer to Table 33

Table 33 TSF Data

Classification	TSF Data	Authorized Identified Roles	Operations
Confidential	User Password	U.NORMAL who relates	Modify
Data	(U.NORMAL)	to this TSF Data.	
		U.ADMINISTRATOR,	Modify,
		U.ACCOUNTMANAGER	Export
	Own print log, scan log, and internet Fax	U.NORMAL	Query
	transmission log		

## (6) FMT\_SMF.1 Specification of Management Functions

Hierarchical to: No other components Dependencies: No dependencies.

#### FMT\_SMF.1.1 The TSF shall be capable of performing the following management functions:

[assignment: list of management functions to be provided by the TSF].

[assignment: list of management functions to be provided by the TSF]

- refer to Table 34

**Table 34** Management Functions

SFR	Management	Management Function	Reason
FAU_GEN.1	There are no management activities foreseen.	None	-
FAU_GEN.2	There are no management activities foreseen.	None	-
FAU_SAR.1	a) maintenance (deletion, modification, addition) of the group of users with read access right to the audit records.	None	Action is fixed and not managed.



SFR	Management	Management Function	Reason
	-	Management of Audit	-
FAU SAR.2	There are no management activities foreseen	records None	
FAU_SAR.2 FAU_STG.1	There are no management activities foreseen.  There are no management activities foreseen.	None	-
FAU STG.4	a) maintenance (deletion, modification,	None	Action is fixed.
17.0_510.4	addition) of actions to be taken in case of audit storage failure.	rvone	Action is fixed.
FCS COP.1	There are no management activities foreseen.	None	-
FDP ACC.1(a)	There are no management activities foreseen.	None	-
FDP_ACC.1(b)	There are no management activities foreseen.	None	-
FDP_ACF.1(a)	Managing the attributes used to make explicit access or denial based decisions.	Management of Built-in Administrator Account Password	-
FDP_ACF.1(b)	Managing the attributes used to make explicit access or denial based decisions.	None	The attribute is fixed.
	-	Management of Allocation Role Management of Permission Role	-
FDP_RIP.1	a) The choice of when to perform residual information protection (i.e. upon allocation or deallocation) could be made configurable within the TOE.	None	The timing of overwriting for the residual information protection is fixed and cannot be changed.
FPT_FDI_EXP.1	a) Definition of the role(s) that are allowed to perform the management activities	None	There is no role.
	b) Management of the conditions under which direct forwarding can be allowed by an administrative role	None	Direct forwarding is permitted nobody and not managed.
	c) Revocation of such an allowance	None	Direct forwarding is permitted nobody and not managed.
FPT_TST.1	a) management of the conditions under which TSF self testing occurs, such as during initial start-up, regular interval, or under specified conditions	None	Action is fixed and not managed.
	b) management of the time interval if appropriate	None	Action is fixed and not managed.
FPT_STM.1	a) management of the time.	Management of time stamp setting.	-
FIA_UID.1	a) the management of the user identities;	Management of the User ID	-
	b) if an authorised administrator can change the actions allowed before identification, the managing of the action lists.	None	Action is fixed and not managed.
FIA_UAU.1	a) management of the authentication data by an administrator;	· Management of the User Password (U.ACCOUNTMANAGE R/ U.ADMINISTRATOR /U.NORMAL/U.AUDITO R/U.FAXOPERATOR) by	-



SFR	Management	Management Function	Reason
		U.ADMINISTRATOR.	
		·Management of the User	
		Password	
		(U.ACCOUNTMANAGE	
		R/U.ADMINISTRATOR/	
		U.NORMAL/U.AUDITO	
		R/U.FAXOPERATOR) by	
		U.ACCOUNTMANAGE	
		R	
	b) management of the authentication data by	<ul> <li>Management of the own</li> </ul>	
	the associated user;	User Password	
		(U.NORMAL) by	
		Ù.NORMAL.	
		• Management of the own	
		User Password	
		(U.AUDITOR) by	-
		U.AUDITOR.	
		• Management of the User	
		Password	
		(U.FAXOPERATOR) by	
		U.FAXOPERATOR,	
	c) managing the list of actions that can be	None	Action is fixed
	taken before the user is authenticated.	Trone	and not managed.
FIA UAU.7	There are no management activities foreseen.	None	-
FIA ATD.1	a) if so indicated in the assignment, the	None	This function is
_	authorised administrator might be able to		not provided.
	define additional security attributes for users.		1
FIA USB.1	a) an authorised administrator can define	None	There is no
	default subject security attributes.		permitted role.
	b) an authorised administrator can change	None	There is no
	subject security attributes.		permitted role.
FIA AFL.1	a) management of the threshold for	Management of user	•
_	unsuccessful authentication attempts;	authentication failure	-
		handling	
	b) management of actions to be taken in the	None	Action is fixed
	event of an authentication failure.		and not
			managed.
FIA_SOS.1	a) the management of the metric used to	Management of user	
_	verify the secrets.	password policy	-
FTA_SSL.3	a) specification of the time of user inactivity	None	It is not possible
_	after which termination of the interactive		to set it to each
	session occurs for an individual user;		individual user.
	b) specification of the default time of user	Specification of the default	
	inactivity after which termination of the	time of user inactivity after	
	interactive session occurs.	which termination of the	-
		interactive session occurs.	
FTP_ITC.1	a) Configuring the actions that require trusted	Management of Network	
_	channel, if supported.	settings	-
FMT_SMR.1	a) managing the group of users that are part of	None	Action is fixed
	a role.		and not
			managed.
FMT MOF.1	a) managing the group of roles that can	None	Action is fixed
	interact with the functions in the TSF;		and not
	, , , , , , , , , , , , , , , , , , , ,		managed.
FMT MTD.1	a) managing the group of roles that can	None	Action is fixed
	interact with the TSF data.		and not
			l managed
FMT MSA.1(a)	a) managing the group of roles that can	None	managed. Action is fixed



SFR	Management	<b>Management Function</b>	Reason
			managed.
	b) management of rules by which security	None	Action is fixed
	attributes inherit specified values.		and not
			managed.
FMT_MSA.1(b)	a) managing the group of roles that can	None	Action is fixed
	interact with the security attributes;		and not
			managed.
	b) management of rules by which security	None	Action is fixed
	attributes inherit specified values.		and not
			managed.
FMT_MSA.3(a)	a) managing the group of roles that can	None	There is no role
	specify initial values;		that can specify
			initial value.
	b) managing the permissive or restrictive	None	The initial value
	setting of default values for a given access		is fixed and can
	control SFP;		not be changed.
	c) management of rules by which security	None	Nobody can
	attributes inherit specified values.		change the rule
FMT_MSA.3(b)	a) managing the group of roles that can	None	There is no role
	specify initial values;		that can specify
			initial value.
	b) managing the permissive or restrictive	None	The initial value
	setting of default values for a given access		is fixed and can
	control SFP;		not be changed.
	c) management of rules by which security	None	Nobody can
	attributes inherit specified values.		change the rule.
FMT_SMF.1	There are no management activities foreseen.	None	-

(7) FMT\_SMR.1 Security roles

**Hierarchical to:** No other components

**Dependencies:** FIA\_UID.1 Timing of identification

FMT SMR.1.1 The TSF shall maintain the roles U.ADMINISTRATOR, U.NORMAL, [selection:

Nobody, [assignment: the authorised identified roles]].

[selection: Nobody, [assignment: the authorised identified roles]]

- [assignment: the authorised identified roles]

[assignment: the authorised identified roles]

- refer to Table 3

FMT\_SMR.1.2 The TSF shall be able to associate users with roles, except for the role "Nobody" to

which no user shall be associated.

(8) FMT\_MOF.1 Management of security functions behavior

Hierarchical to: No other components.

Dependencies: FMT SMR.1 Security roles

FMT\_SMF.1 Specification of Management Functions

FMT\_MOF.1.1 The TSF shall restrict the ability to [selection: determine the behaviour of, disable,

enable, modify the behaviour of] the functions [assignment: list of functions] to

[assignment: the authorised identified roles].

[selection: determine the behaviour of, disable, enable, modify the behaviour of]

- refer to Table 35

[assignment: list of functions]



#### - refer to Table 35

[assignment: the authorised identified roles]

- refer to Table 35

**Table 35** Administrative Functions

Security Function	Behaviour	Role		
Secure Channel	Enable/Disable	U.ADMINISTRATOR		

#### 6.1.5. Class FPT: Protection of the TSF

(1) FPT\_STM.1 Reliable time stamps

Hierarchical to: No other components. Dependencies: No dependencies.

**FPT\_STM.1.1** The TSF shall be able to provide reliable time stamps.

(2) FPT TST.1 TSF testing

Hierarchical to: No other components. Dependencies: No dependencies.

FPT\_TST.1.1 The TSF shall run a suite of self tests [selection: during initial start-up, periodically

during normal operation, at the request of the authorised user, at the conditions [assignment: conditions under which self test should occur]] to demonstrate the correct

operation of [selection: [assignment: parts of TSF], the TSF].

[selection: during initial start-up, periodically during normal operation, at the request of the authorised user, at the conditions [assignment: conditions under which self test

should occur]]

- at the request of the authorised user

[selection: [assignment: parts of TSF], the TSF]

- the TSF

FPT\_TST.1.2 The TSF shall provide authorised users with the capability to verify the integrity of

[selection: [assignment: parts of TSF data], TSF data].

[selection: [assignment: parts of TSF data], TSF data]

- [assignment: parts of TSF data]

[assignment: parts of TSF data]

- HDD Encryption Key

FPT\_TST.1.3 The TSF shall provide authorised users with the capability to verify the integrity of

[selection: [assignment: parts of TSF], TSF].

[Selection: [assignment: parts of TSF], TSF]

- [assignment: parts of TSF]

[assignment: parts of TSF]

- stored TSF executable code

#### 6.1.6. Class FTA: TOE access

FTA\_SSL.3 TSF-initiated termination

Hierarchical to: No other components.

Dependencies: No dependencies.



FTA\_SSL.3.1 The TSF shall terminate an interactive session after a [assignment: time interval of user

inactivity].

[assignment: time interval of user inactivity]

- Operation Panel: Auto logout time (15 - 150 sec)

- Web brosers or Client Utilities: Auto logout time (5 - 999 min)

#### 6.1.7. Class FCS: Cryptographic support

The following functional requirements are supplemental requirement for PP.

FCS\_COP.1 Cryptographic Operation

Hierarchical to: No other components.

Dependencies: [FDP\_ITC.1 Import of user data without security attributes, or

FDP ITC.2 Import of user data with security attributes, or

FCS\_CKM.1 Cryptographic key generation FCS\_CKM.4 Cryptographic key destruction

FCS\_COP.1.1 The TSF shall perform [assignment: list of cryptographic operations] in accordance with

a specified cryptographic algorithm [assignment: cryptographic algorithm] and cryptographic key sizes [assignment: cryptographic key sizes] that meet the following:

[assignment: list of standards].

[assignment: list of cryptographic operations]

- refer to Table 36

[assignment: cryptographic algorithm]

- refer to Table 36

[assignment: cryptographic key sizes]

- refer to Table 36

[assignment: list of standards]

- refer to Table 36

**Table 36** Cryptographic Operations

Operation	Algorithm	Cryptographic key sizes	Standards
Encrypt D.DOC which is written in the HDD and decrypt D.DOC which is retrieved from the HDD.	AES	128 bit	FIPS PUB 197

# 6.2. SFR Package functions

The TOE provides the functions which perform processing, storage, and transmission of data. These functions are listed in Table 37.

**Table 37 SFR Package Functions** 

Designation	Definition
F.PRT	<b>Printing</b> : a function in which electronic document input is converted to physical
	document output.
F.SCN	<b>Scanning</b> : a function in which physical document input is converted to electronic
	document output.
F.CPY	<b>Copying:</b> a function in which physical document input is duplicated to physical
	document output.
F.DSR	<b>Document storage and retrieval</b> : a function in which a document is stored during
	one job and retrieved during one or more subsequent jobs.



Designation	Definition
F.SMI	<b>Shared-medium interface</b> : a function that transmits or receives User Data or TSF
	Data over a communications medium which is or can be shared by other users, such
	as wired network media.

# 6.3. SFR Package attributes

+DSR

+SMI

When a function is performing processing, storage, or transmission of data, the identity of the function is associated with that particular data as a security attribute. This attribute in the TOE model makes it possible to distinguish differences in Security Functional Requirements that depend on the function being performed. These attributes in the TOE are listed in Table 38.

 Designation
 Definition

 +PRT
 Indicates data that is associated with a print job.

 +SCN
 Indicates data that is associated with a scan job.

 +CPY
 Indicates data that is associated with a copy job.

Indicates data that is associated with a document storage and retrieval job. Indicates data that is transmitted or received over a shared-medium interface.

 Table 38
 SFR Package Attributes

# 6.4. 2600.1-PRT SFR Package for Hardcopy Device Print Functions, Operational Environment A

This SFR package, as a minimum, provides access controls for releasing pending hardcopy output to a Hardcopy Output Handler. In this ST, the SFRs of PRT-SFR Package are included in the description of 6.1.2.

# 6.5. 2600.1-SCN SFR Package for Hardcopy Device Scan Functions, Operational Environment A

This SFR package, as a minimum, provides access controls for transmitting scanned documents to another IT device. In this ST, the SFRs of SCN-SFR Package are included in the description of 6.1.2.

# 6.6. 2600.1-CPY SFR Package for Hardcopy Device Copy Functions, Operational Environment A

This SFR package, as a minimum, provides access controls for releasing pending copies of documents to a Hardcopy Output Handler. In this ST, the SFRs of CPY-SFR Package are included in the description of 6.1.2.

# 6.7. 2600.1-DSR SFR Package for Hardcopy Device Document Storage and Retrieval Functions, Operational Environment A

This SFR package, as a minimum provides access controls for storing and retrieving documents. In this ST, the SFRs of DSR-SFR Package are included in the description of 6.1.2. It is also used to specify additional rules for modifying stored documents.

# 6.8. 2600.1-SMI SFR Package for Hardcopy Device Shared-medium Interface Functions, Operational Environment A

This SFR package, as a minimum, provides protection for User Data or TSF Data that are transmitted or received over shared-medium interfaces and management control of data transmission involving shared-medium interfaces. In this ST, FAU GEN.1 in SMI SFR package is included in the description of 6.1.1 (1).

### 6.8.1. Class FTP: Trusted paths/channels

FTP ITC.1 Inter-TSF trusted channel

Hierarchical to: No other components
Dependencies: No dependencies



FTP ITC.1.1 The TSF shall provide a communication channel between itself and another trusted IT

product that is logically distinct from other communication channels and provides assured identification of its end points and protection of the communicated data from

modification or disclosure.

FTP ITC.1.2 The TSF shall permit the TSF, another trusted IT product to initiate communication via

the trusted channel.

FTP\_ITC.1.3 The TSF shall initiate communication via the trusted channel for communication of

D.DOC, D.FUNC, D.PROT, and D.CONF over any Shared-medium Interface.

#### 6.8.2. Class FPT: Protection of the TSF

FPT FDI EXP.1 Restricted forwarding of data to external interfaces

Hierarchical to: No other components.

**Dependencies:** FMT\_SMF.1 Specification of Management Functions

**FMT\_SMR.1** Security roles

FPT\_FDI\_EXP.1.1 The TSF shall provide the capability to restrict data received on any external Interface

from being forwarded without further processing by the TSF to any Shared-medium

Interface.

# 6.9. Security assurance requirements

The Table below lists the security assurance requirements for IEEE Std 2600.1-PP, Protection Profile for Hardcopy Devices, Operational Environment A, and related SFR packages, EAL 3 augmented by ALC\_FLR.2. In this ST, these SAR are used.

Table 39 IEEE Std 2600.1 Security Assurance Requirements

Assurance Class	Assurance Components
ADV: Development	ADV_ARC.1 Security architecture description
	ADV_FSP.3 Functional specification with complete summary
	ADV_TDS.2 Architectural design
AGD: Guidance documents	AGD_OPE.1 Operational user guidance
	AGD_PRE.1 Preparative procedures
ALC: Life-cycle support	ALC_CMC.3 Authorization controls
	ALC_CMS.3 Implementation representation CM coverage
	ALC_DEL.1 Delivery procedures
	ALC_DVS.1 Identification of security measures
	ALC_FLR.2 Flaw reporting procedures (augmentation of EAL3)
	ALC_LCD.1 Developer defined life-cycle model
ASE: Security Target evaluation	ASE_CCL.1 Conformance claims
	ASE_ECD.1 Extended components definition
	ASE_INT.1 ST introduction
	ASE_OBJ.2 Security objectives
	ASE_REQ.2 Derived security requirements
	ASE_SPD.1 Security problem definition
	ASE_TSS.1 TOE summary specification
ATE: Tests	ATE_COV.2 Analysis of coverage
	ATE_DPT.1 Testing: basic design
	ATE_FUN.1 Functional testing
	ATE_IND.2 Independent testing – sample
AVA: Vulnerability assessment	AVA_VAN.2 Vulnerability analysis



# 6.10. Security requirements rationale

## 6.10.1. Common security requirements rationale

Table 40 and Table 41 demonstrate the completeness and sufficiency of SFRs that fulfill the objectives of the TOE. **Bold typeface** items provide principal (P) fulfillment of the objectives, and normal typeface items provide supporting (S) fulfillment.

**Table 40** Completeness of Common Security Requirements

		Objectives											
SFRs	O.DOC.NO_DIS	O.DOC.NO_ALT	O.FUNC.NO_ALT	O.PROT.NO_ALT	O.CONF.NO_DIS	O.CONF.NO_ALT	O.USER.AUTHORIZED	O.INTERFACE,MANAGED	O.SOFTWARE.VERIFIED	O.AUDIT.LOGGED	O.CRYPTOGRAPHY	O.AUDIT_ACCESS.AUTHORIZED	O.AUDIT_STORAGE.PROTECTED
FAU SAR.1												P	
FAU_SAR.2												P	
FAU_STG.1													P
FAU_STG.4													P
FAU_GEN.1										P			
FAU_GEN.2										P			
FDP_ACC.1(a)	P	P	P										
FDP_ACC.1(b)							P						
FDP_ACF.1(a)	S	S	S										
FDP_ACF.1(b)							S						
FDP_RIP.1	P						-						
FIA_ATD.1							S	_					
FIA_UAU.1							P	P					
FIA_UAU.7							S	S					
FIA_UID.1	S	S	S	S	S	S	P	P		S			
FIA_AFL.1							P						
FIA_USB.1	C	C	C				P						
FMT_MSA.1(a) FMT_MSA.1(b)	S	S	S				S						
FMT MSA.3(a)	S	S	S				3						
FMT MSA.3(b)	٥	٥	٥				S						
FMT MTD.1				P	P	P	J						
FMT SMF.1	S	S	S	S	S	S							
FMT SMR.1	S	S	S	S	S	S	S						
FMT MOF.1	S	S	S	S	S	S	S	S					
FPT STM.1										S			
FPT TST.1									P				
FTA SSL.3							P	P					
FIA_SOS.1							S	S					
FCS_COP.1											P		



**Table 41 Sufficiency of Common Security Requirements** 

Objectives	Description	SFRs	Purpose
O.DOC.NO_DIS	Protection of	FDP ACC.1(a)	Enforces protection by
O.DOC.NO ALT	User Data from	TDI_nee.i(a)	establishing an access
O.FUNC.NO ALT	unauthorized		control policy.
	disclosure or	FDP ACF.1(a)	Supports access control
	alteration	121_110111(11)	policy by providing
			access control function.
		FIA UID.1	Supports access control
			and security roles by
			requiring user
			identification.
		FMT MSA.1(a)	Supports access control
		_	function by enforcing
			control of security
			attributes.
		FMT_MSA.3(a)	Supports access control
			function by enforcing
			control of security
			attribute defaults.
		FMT_SMF.1	Supports control of
			security attributes by
			requiring functions to
			control attributes.
		FMT_SMR.1	Supports control of
			security attributes by
			requiring security roles.
		FMT_MOF.1	Supports protection by
			management of security
			functions behavior.
O.DOC.NO_DIS	Protection of	FDP_RIP.1	Enforces protection by
	User Document		making residual data
	Data from		unavailable.
	unauthorized		
O COME NO DIS	disclosure Protection of	ELA LUD 1	Summanta access control
O.CONF.NO_DIS O.PROT.NO ALT	TSF Data from	FIA_UID.1	Supports access control
_	unauthorized		and security roles by requiring user
O.CONF.NO_ALT	disclosure or		identification.
	alteration	FMT MTD.1	Enforces protection by
	anciation	rwii_wiiD.i	restricting access.
		FMT_SMF.1	Supports control of
		51411_51411.1	security attributes by
			requiring functions to
			control attributes.
		FMT SMR.1	Supports control of
			security attributes by
			requiring security roles.
		FMT_MOF.1	Supports protection by
			management of security
			functions behavior.
O.USER.AUTHORIZED	Authorization of	FDP_ACC.1(b)	Enforces authorization by
	Normal Users and		establishing an access
	Administrators to		control policy.
	use the TOE	FDP ACF.1(b)	Supports access control
		_	policy by providing
			access control function.
		FIA_ATD.1	Supports authorization by
			associating security
			attributes with users.



Objectives	Description	SFRs	Purpose
		FIA_UAU.1	Enforces authorization by
			requiring user
		FIA UAU.7	authentication. Supports authorization by
		FIA_UAU.	requiring protected
			authentication feedback.
		FIA_UID.1	Enforces authorization by
			requiring user
		DIA ADI 1	identification.
		FIA_AFL.1	Enforces authorization by requiring authentication
			failure handling.
		FIA_USB.1	Enforces authorization by
			distinguishing subject
			security attributes
		FMT MSA.1(b)	associated with user roles.  Supports access control
		FWII_WISA.1(b)	function by enforcing
			control of security
			attributes.
		FMT_MSA.3(b)	Supports access control
			function by enforcing control of security
			attribute defaults.
		FMT_SMR.1	Supports authorization by
		EME MOE 1	requiring security roles.
		FMT_MOF.1	Supports protection by management of security
			functions behavior.
		FTA_SSL.3	Enforces authorization by
			terminating inactive
		ELA SOS 1	sessions. Support authorization by
		FIA_SOS.1	requiring specification of
			secrets.
O.INTERFACE.MANAGED	Management of	FIA_UAU.1	Enforces management of
	external interfaces		external interfaces by
			requiring user authentication.
		FIA_UAU.7	Supports authorization by
			requiring protected
			authentication feedback.
		FIA_UID.1	Enforces management of
			external interfaces by requiring user
			identification.
		FMT_MOF.1	Supports protection by
			management of security
		FTA SSL.3	functions behavior.  Enforces management of
		r i A_SSL.3	external interfaces by
			terminating inactive
			sessions.
		FIA_SOS.1	Enforces authorization by
			requiring verrification of secrets.
O.SOFTWARE.VERIFIED	Verification of	FPT TST.1	Enforces verification of
	software integrity	_	software by requiring
			self-tests.

Objectives	Description	SFRs	Purpose
O.AUDIT.LOGGED	Logging and	FAU_GEN.1	Enforces audit policies by
	authorized access		requiring logging of
	to audit events		relevant events.
		FAU_GEN.2	Enforces audit policies by
			requiring logging of
			information associated
		ELA LIID 1	with audited events.
		FIA_UID.1	Supports audit policies by
			associating user identity with events.
		EDT CTM 1	
		FPT_STM.1	Supports audit policies by requiring time stamps
			associated with events.
O.CRYPTOGRAPHY	The encryption of	FCS COP.1	Enforces cryptographic
O.CKII IOGKAI III	data	res_cor.r	operation.
O.AUDIT_ACCESS.AUTHORIZED	Provisioning audit	FAU_SAR.1	Enforces providing audit
_	records accessed in		records by requiring audit
	order to detect		review.
	potential security	FAU_SAR.2	Enforces providing audit
	violation, and only	_	records by requiring
	by authorized		restricted audit review.
	persons.		
O.AUDIT_STORAGE.PROTECTED	Protection of audit	FAU_STG.1	Enforces protection of
	records from		audit records by requiring
	unauthorized		protected audit trail
	access, deletion, and		storage.
	modifications.	FAU_STG.4	Enforces protection of
			audit records by requiring
			prevention of audit data
			loss.

# **6.10.2.** PRT security requirements rationale

Table 42 and Table 43 demonstrate the completeness and sufficiency of SFRs that fulfill the objectives of the TOE. **Bold typeface** items provide principal (P) fulfillment of the objectives, and normal typeface items provide supporting (S) fulfillment.

Table 42 Completeness of PRT security requirements

SFRs	Objectives O.DOC.NO_DIS
FDP_ACC.1	P
FDP_ACF.1	S

Table 43 Sufficiency of PRT security requirements

Objectives	Description	SFRs	Purpose
O.DOC.NO_DIS	Protection of User	FDP_ACC.1	Enforces protection by establishing an
	Document Data		access control policy.
	from unauthorized	FDP ACF.1	Supports access control policy by
	disclosure	_	providing access control function.



# 6.10.3. SCN security requirements rationale

Table 44 and Table 45 demonstrate the completeness and sufficiency of SFRs that fulfill the objectives of the TOE. **Bold typeface** items provide principal (P) fulfillment of the objectives, and normal typeface items provide supporting (S) fulfillment.

Table 44 Completeness of SCN security requirements

	Objectives
SFRs	O.DOC.NO_DIS
FDP_ACC.1	P
FDP_ACF.1	S

Table 45 Sufficiency of SCN security requirements

Objectives	Description	SFRs	Purpose
O.DOC.NO_DIS	Protection of User	FDP_ACC.1	Enforces protection by establishing an
	Document Data	_	access control policy.
	from unauthorized	FDP_ACF.1	Supports access control policy by
	disclosure		providing access control function.

#### 6.10.4. CPY security requirements rationale

Table 46 and Table 47 demonstrate the completeness and sufficiency of SFRs that fulfill the objectives of the TOE. **Bold typeface** items provide principal (P) fulfillment of the objectives, and normal typeface items provide supporting (S) fulfillment.

Table 46 Completeness of CPY security requirements

SFRs	Objectives ODOC:NO_DIS
FDP_ACC.1	P
FDP_ACF.1	S

Table 47 Sufficiency of CPY security requirements

Objectives	Description	SFRs	Purpose
O.DOC.NO_DIS	Protection of User	FDP_ACC.1	Enforces protection by establishing an access
	Document Data		control policy.
	from unauthorized	FDP_ACF.1	Supports access control policy by providing
	disclosure	_	access control function.



# 6.10.5. DSR security requirements rationale

Table 48 and Table 49 demonstrate the completeness and sufficiency of SFRs that fulfill the objectives of the TOE. **Bold typeface** items provide principal (P) fulfillment of the objectives, and normal typeface items provide supporting (S) fulfillment.

Table 48 Completeness of DSR security requirements

	Objectives
SFRs	O.DOC.NO_DIS
FDP_ACC.1	P
FDP_ACF.1	S

Table 49 Sufficiency of DSR security requirements

Objectives	Description	SFRs	Purpose
O.DOC.NO_DIS	Protection of User	FDP_ACC.1	Enforces protection by establishing an access
_	Document Data	_	control policy.
	from unauthorized	FDP ACF.1	Supports access control policy by providing
	disclosure or	_	access control function.
	alteration		

#### 6.10.6. SMI security requirements rationale

Table 50 and Table 51 demonstrate the completeness and sufficiency of SFRs that fulfill the objectives of the TOE. **Bold typeface** items provide principal (P) fulfillment of the objectives, and normal typeface items provide supporting (S) fulfillment.

Table 50 Completeness of SMI security requirements

			Ob	jec	tive	es		
SFRs	O.DOC.NO_DIS	O.DOC.NO_ALT	O.FUNC.NO_ALT	O.PROT.NO_ALT	O.CONF.NO_DIS	O.CONF.NO_ALT	O.INTERFACE.MANAGED	O.AUDIT.LOGGED
FAU_GEN.1								P
FPT_FDI_EXP.1							P	
FTP_ITC.1	P	P	P	P	P	P		

Table 51 Sufficiency of SMI security requirements

Objectives	Description	SFRs	Purpose
O.DOC.NO_DIS	Protection of User	FTP_ITC.1	Enforces protection by
O.DOC.NO_ALT	and TSF Data from		requiring the use of trusted
O.FUNC.NO_ALT	unauthorized		channels for communication of
O.PROT.NO_ALT	disclosure or		data over Shared-medium
O.CONF.NO_DIS	alteration		Interfaces.
O.CONF.NO_ALT			



Objectives	Description	SFRs	Purpose
O.INTERFACE.MANAGED	Management of	FPT_FDI_EXP.1	Enforces management of
	external interface		external interfaces by requiring
	channels		(as needed) administrator
			control of data transmission
			from external Interfaces to
			Shared-medium Interfaces
O.AUDIT.LOGGED	Logging and	FAU_GEN.1	Enforces audit policies by
	authorized access		requiring logging of relevant
	to audit events		events.

# 6.10.7. Dependencies of Security Functional Requirements

Table 52 describes the functional requirements that are depended on by security functional requirements.

**Table 52** Dependencies of Security Functional Requirements

SED <sub>a</sub>	Required	Fulfilled	Un fulfilled Dependence in ST
SFRs	Dependence	Dependence in ST	Un-fulfilled Dependence in ST
FAU_GEN.1	FPT_STM.1	FPT_STM.1	None
FAU_GEN.2	FAU_GEN.1	FAU_GEN.1,	None
	FIA_UID.1	FIA_UID.1	
FAU_SAR.1	FAU_GEN.1	FAU_GEN.1	None
FAU_SAR.2	FAU_SAR.1	FAU_SAR.1	None
FAU_STG.1	FAU_GEN.1	FAU_GEN.1	None
FAU_STG.4	FAU_STG.1	FAU_STG.1	None
FDP_ACC.1(a)	FDP_ACF.1	FDP_ACF.1(a)	None
FDP_ACC.1(b)	FDP_ACF.1	FDP_ACF.1(b)	None
FDP_ACF.1(a)	FDP_ACC.1	FDP_ACC.1(a),	None
	FMT_MSA.3	FMT_MSA.3(a)	
FDP_ACF.1(b)	FDP_ACC.1	FDP_ACC.1(b),	None
	FMT_MSA.3	FMT_MSA.3(b)	
FDP_RIP.1	None	None	None
FIA_ATD.1	None	None	None
FIA_UAU.1	FIA_UID.1	FIA_UID.1	None
FIA_UAU.7	FIA_UAU.1	FIA_UAU.1	None
FIA_UID.1	None	None	None
FIA_USB.1	FIA_ATD.1	FIA_ATD.1	The user security attribute is associated with
			the subject every time the user enters the value
			to the e-Filing Box Password. Thus the user
			attribute definition relevant to the e-Filing Box
			Password is not required.
FIA_AFL.1	FIA_UAU.1	FIA_UAU.1	None
FIA_SOS.1	None	None	None
FMT_MSA.1(a)	FDP_ACC.1	FDP_ACC.1(a),	None
	FMT_SMR.1	FMT_SMR.1,	
	FMT_SMF.1	FMT_SMF.1	
FMT_MSA.1(b)	FDP_ACC.1	FDP_ACC.1(b),	None
	FMT_SMR.1	FMT_SMR.1,	
	FMT_SMF.1	FMT_SMF.1	
FMT_MSA.3(a)	FMT_MSA.1	FMT_MSA.1(a),	None
F) (T) 1 (C) 1 (C)	FMT_SMR.1	FMT_SMR.1	
FMT_MSA.3(b)	FMT_MSA.1	FMT_MSA.1(b),	None
DAT ATD 1	FMT_SMR.1	FMT_SMR.1	N
FMT_MTD.1	FMT_SMR.1	FMT_SMR.1	None
FMT_SMF.1	None	None	None
FMT_SMR.1	FIA_UID.1	FIA_UID.1	None
FMT_MOF.1	FMT_SMR.1	FMT_SMR.1,	None
EDT CTM 1	FMT_SMF.1	FMT_SMF.1	N
FPT_STM.1	None	None	None



SFRs	Required Dependence	Fulfilled Dependence in ST	Un-fulfilled Dependence in ST
FPT_TST.1	None	None	None
FTA_SSL.3	None	None	None
FPT_FDI_EXP.1	FMT_SMF.1 FMT_SMR.1	FMT_SMF.1, FMT_SMR.1	None
FCS_COP.1	[ FDP_ITC.1 or FDP_ITC.2 or FCS_CKM.1 ] FCS_CKM.4	None	Because the HDD Encryption Key for each machine has been already created and retained, the HDD Encryption Key will not be created nor disposed during operating the TOE. It is also impossible to read or modify the HDD Encryption Key.
FTP ITC.1	None	None	None

#### 6.10.8. Security Assurance Requirements Rationale

This TOE is a digital multi functional peripheral which is commercially available. Because this TOE is supposed to be used in a general office, chance of an attack will be restricted. Thus, threat agents which have basic attack ability is assumed for this TOE. In order to counter the threat agents, it is decided to evaluate the range covered by analysis of the security policies for the TOE development (organized analysis and test of the design, and safety development environment). Failure report procedure for failure found after the operation starts is structured so that the TOE operates continuously and securely. Therefore, EAL3+ALC\_FLR.2 warranty package is applicable for the evaluation warranty level to this TOE. In addition, because SAR is the same as PP in this ST, dependency property is satisfied.



# 7. TOE SUMMARY SPECIFICATION

This section provides the mapping between the TOE Security Functional Requirements (SFRs) and the security functions implemented in the TOSHIBA e-STUDIO206L/256/306/356/456/506/256SE/306SE/356SE/456SE/506SE Multifunctional Digital Systems product. Table 53 shows the correspondences between SFRs and TOE security functions.

Table 53 Correspondences between SFRs and TOE Security Functions

	Security Function							
SFRs	User Authentication	User Access Control	Data Encryption	Audit Data Generation and Review	Secure Erase	Secure Channel	TSF Self Protection	TSF Data Protection
FAU_GEN.1				1				
FAU_GEN.2				1				
FAU_SAR.1				1				
FAU_SAR.2				1				
FAU_STG.1				1				
FAU_STG.4				✓				
FCS_COP.1			✓					
FDP_ACC.1(a)		✓						
FDP_ACC.1(b)		1						
FDP_ACF.1(a)		1						
FDP_ACF.1(b)		1						
FDP_RIP.1					/			
FPT_FDI_EXP.1						✓		
FPT_TST.1							✓	
FPT_STM.1				✓				
FIA_UID.1	1							
FIA_UAU.1	1							
FIA_UAU.7	1							
FIA_ATD.1		1						
FIA_USB.1		✓						
FIA_AFL.1	1							
FIA_SOS.1	1							<b>√</b>
FTA_SSL.3	1							
FTP_ITC.1						<b>\</b>		
FMT_SMR.1								1
FMT_MOF.1								1
FMT_MTD.1								1
FMT_SMF.1								1
FMT_MSA.1(a)								1
FMT_MSA.1(b)								1
FMT_MSA.3(a)								1
FMT_MSA.3(b)								1



#### **FAU GEN.1** is realized by the following:

The TOE creates the audit log when an audit event occurs, and records it in the audit log file as shown in Table 54.

Table 54 Logged Event and Audit Log

Logged Events	Audit Log
Start-up/finish of the audit function	• Date/Time
Success/Failure of Login	<ul> <li>Error Level</li> </ul>
(Based on verification of User ID or Password)	<ul> <li>Message</li> </ul>
Release of login denied	<ul> <li>Error Code</li> </ul>
Login refusal by the certification trial number	<ul> <li>User Name</li> </ul>
of times over	
Failure of login password modify	
Success of Modify/Reading/Deletion demand	
of User documents	
Success of Modify/Deletion demand of	
Address Book	
Reading/Modify/Deletion demand of Queue	
Success/Failure of Encryption	
Success/Failure of Decryption	
Success of Print function demand	
Success of Scan function demand	
Success of Copy function demand	
Success of e-Filing function demand	
Termination of JOB	
Modify the time	
Termination of session due to time limit	
Failure of SSL comunication	
Identification of the initiator and target of	
failed SSL communication	
Failure of binding User Token	
Use of the management functions	

The TOE appends the following data to the event to be audited.

Date/Time: A time when error/event occurred

• Error Level: Event category and degree of importance

Message: A sentence which explains the contents of the event

• Error Code: An event is defined as a code and expressed as 4-digit hexadecimal.

• User Name: Logged in User Name

#### **FAU GEN.2** is realized by following:

When each event to be audited occurs, the TOE appends the User ID of a user who caused the event to the audit log.

#### **FAU SAR.1** is realized by following:

- The TOE provides a function by which U.NORMAL can refer to only the Job Log which is executed by the U.NORMAL on the control panel and TopAccess in the text format.
- The TOE provides a function by which U.ADMINISTRATOR or U.AUDITOR can refer to all log informations on TopAccess in the text format.
- The TOE provides a function by which U.ADMINISTRATOR or U.AUDITOR can refer to all Job logs on the control panel in the text format.
- The TOE provides a function by which U.ADMINISTRATOR can refer to all log informations by exporting in the format of XML or CSV.
- The TOE provides a function by which U.FAXOPERATOR can refer to the Internet Fax Transmission Log which is executed by the U.FAXOPERATOR on the control panel and TopAccess in the text format.



#### **FAU\_SAR.2** is realized by following:

- The TOE denies a read operation of the Jog log which is not executed by himself to the U.NORMAL.
- The TOE denies a read operation of the Internet Fax transmission log which is not executed by himself to the U.FAXOPERATOR.
- The TOE prohibits U.ACCOUNTMANAGER from accessing all Job logs and all Message logs.
- The TOE permits U.ADMINISTRATOR or U.AUDITOR to execute read operation for all Job logs and all Message logs.

#### FAU STG.1 is realized by following:

- The TOE provides only U.ADMINISTRATOR with an operation function to delete all Job logs and Message logs.
- The TOE does not provide an interface which executes modification operation to all Job logs and all Message logs.

#### **FAU STG.4** is realized by following:

The TOE can record a new audit log data without any damage by overwriting the oldest audit log data when the audit log becomes full.

#### **FCS\_COP.1** is realized using the following:

The TOE provides a function that encrypts D.DOC which is written in HDD with FIPS PUB 197-compliant AES encryption algorithm using 128 bit-length encryption key and decrypts D.DOC when retrieving it from the HDD.

#### FDP ACC.1(a), FDP ACF.1(a) are realized by using a combination of the following:

#### Common Access Control SFP

- The TOE permits the U.NORMAL who has a user ID for executing a D.DOC job operation to delete the target D.DOC. The D.DOC job operations include Copy, Print (except internet Fax reception), and Scan (including Internet Fax transmission).
- The TOE permits deletion operation of target D.DOC regarding Copy, Print (except Internet Fax reception) and Scan (including Internet Fax transmission) to the U.ADMINISTRATOR.
- The TOE permits deletion operation and modification operation of Address Book which is used for Scanning and e-Filing to the U.ADMINISTRATOR.

#### CPY Access Control SFP

• The TOE does not execute access restriction for D.DOC by which the U.NORMAL executes Copy operation.

#### PRT Access Control SFP

- The TOE denies Print operation of targeted D.DOC for the U.NORMAL who does not have the User ID which stores the D.DOC to be printed to the TOE.
- The TOE permits Print operation of Internet Fax-received document for the U.FAXOPERATOR.
- The TOE denies an operation to delete a print job from the Print Hold Queue for the U.NORMAL who does not have the User ID which saved the targeted D.DOC to the TOE.
- The TOE permits an operation to delete a print job in the Print Hold Queue for the U.ADMINISTRATOR.
- The TOE denies modification operation of the Print Job in the Print Hold Queue by any U.USER.
- The TOE denies modification operation and deletion operation of the Internet Fax reception Print Job in the Print Hold Queue by any U.USER.

#### SCN Access Control SFP

- The TOE permits an operation to transfer target D.DOC to the file server for the U.NORMAL who has the User ID which executed scanning job operation by copying.
- The TOE permits an operation to transfer target D.DOC to outside, such as the file server, for the U.NORMAL who has the User ID which executed scanning job operation.
- The TOE permits U.FAXOPERATOR to transfer target D.DOC of Internet Fax to the mail server.

#### **DSR Access Control SFP**

 The TOE permits preview operation, print operation, deletion operation, modification operation, and export operation to the client PC of D.DOC for the U.NORMAL or U.ADMINISTRATOR when the e-Filing Box



Password entered by the U.NORMAL or U.ADMINISTRATOR matches the e-Filing Box Password of the D.DOC or the password of the Built-in Administrator Account.

- The TOE permits deletion operation of D.DOC regarding e-Filing for the U.ADMINISTRATOR.
- The TOE permits back up operation, restore operation, and delete operation of D.DOC with e-Filing Back Up/Restore Utility for the U.ADMINISTRATOR of the Built-in Administrator Account.

#### FDP ACC.1(b), FDP ACF.1(b) are realized by using a combination of the following:

The TOE controls the access to F.PRT, F.SCN, F.CPY, and F.DSR. These functions will be available to a user when U.ADMINISTRATOR allocates the Role expressly.

- The TOE permits to execute printing for the U.NORMAL or U.FAXOPERATOR if the Allocation Role of the U.NORMAL or U.FAXOPERATOR is included in the Permission Role of F.PRT.
- The TOE permits to execute scanning for the U.NORMAL or U.FAXOPERATOR if the Allocation Role of the U.NORMAL or U.FAXOPERATOR is included in the Permission Role of F.SCN.
- The TOE permits to execute copying functions for the U.NORMAL if the Allocation Role of the U.NORMAL is included in the Permission Role of F.CPY.
- The TOE permits to execute document storage and retrieval for the U.NORMAL if the Allocation Role of the U.NORMAL is included in the Permission Role of F.DSR.
- The TOE permits access to F.PRT, F.SCN, F.CPY, and F.DSR for U.ADMINISTRATOR of Built-in Administrator Account explicitly.

#### **FDP RIP.1** is realized by the following:

The TOE frees assignment of the storage area on the HDD after overwriting 00h, FFh and random data on a deleted D.DOC in order. The TOE provides a function which deletes remaining information of the deleted D.DOC so as to prevent it from being restored and decrypted by this overwriting method.

#### **FPT\_FDI\_EXP.1** is realized using the following:

The TOE controls not to permit to relay data entered from an external interface to the TOE to the Shared medium interface. This function prevents direct access to the Shared medium interface from an external interface of the TOE.

#### **FPT TST.1** is realized by the following:

The TOE executes TSF self test upon U.ADMINISTRATOR's request, verify integrity of all TSF execution codes and also verify integrity of HDD encryption key, which is TSF data, in order to verify TSF normal operation. In the case that abnormality is found on the test, an error message appears on the control panel and all functions other than the control panel are disabled so that the user cannot use the TOE.

#### **FPT STM.1** is realized by the following:

The TOE provides a time stamp (year, month, day, hour, minute, and second) for recording to the audit log.

#### FIA UID.1, FIA UAU.1 are realized using the following mechanism:

The TOE requires a user to be identified and authenticated. The user identification and authentication is performed against an internal user accounts' database, in case an internal user management function is used. If User ID and Password do not match the internally stored credentials then access is denied and the user is prompted again. However, when print data from the printer driver is stored in the TOE, identification by the entered user ID is required to succeed before the storage. When storing emails from the mail server to the TOE, the TOE stores them without the identification and the authentication.

#### **FIA** UAU.7 is realized using the following:

The TOE displays dummy characters (e.g. "\*") in place of the input characters on the operation screen when the user inputs the password.

#### **FIA\_ATD.1** is realized using the following:

• The TOE associates the User ID, the Allocation Role, and the Role to the User as the security attribute, registers and retains it.



 The TOE recognizes the Allocation Role and Role from the User ID of a user whose identity is authenticated, and allows only U. ADMINISTRATOR and U.ACCOUNTMANAGER to modify the Allocation Role and modify and delete the Role.

#### **FIA USB.1** is realized using the following:

- The TOE associates the User ID, the Allocation Role, and the Role with the user who has succeeded in identity authentication.
- The TOE associates the e-Filing Box Password which is entered when accessing the e-Filing Box.

#### **FIA AFL.1** is realized using the following:

The TOE provides a function that locks a user out when the user fails in authentication.

• The TOE counts the number of failures during the specified period of time set by the U.ADMINISTRATOR per each User ID that tries to log in, and resets the number of failures to 0 when the user succeeds in login. When the number of failures of successive user authentication exceeds the allowable number of times set by U.ADMINISTRATOR (1 through 30 times), the TOE locks the User ID out for a certain period of time.

The TOE provides a function to unlock the lockout of the User ID which is locked out.

- Automatic unlocking:
  - The lockout is automatically unlocked when the time reaches the unlock time set by U.ADMINISTRATOR per each User ID.
- Unlocking by U.ADMINISTRATOR:

Unlocking of lockout by specifying the User ID which is under account lockout state by U.ADMINISTRATOR.

#### **FIA SOS.1** is realized using the following:

The TOE provides a function to inspect User Password at the time of registration/change of User Password or login of the user as shown in Table 25.

#### FTA\_SSL.3 is realized using the following:

If a user does not operate on the control panel on the TOE for the set period of times, the TOE forcibly logs out. The set period is settable from 15 through 150 seconds. In addition, the TOE forcibly terminates the network session and logs out when the set period of time has passed after the final operation of the TOE using browsers or Client Utilities. The set period is settable from 5 through 999 minutes.

#### FTP ITC.1 is realized by the following:

The TOE executes SSL communication so as to protect data during communication with the Client PC and among each types of server. For Scan job, e-mail reception, and Internet Fax transmission, TSF requests to start SSL communication when accessing the email server or saving a file to the filing box of the remote file server, and TSF starts communication after receiving the request to start SSL communication from the Client PC when accessing from the Client PC using Client Utility Software or the web browser.

### **FMT\_SMR.1** is realized using the following:

The TOE retains Role associated with U.ADMINISTRATOR, U.ACCOUNTMANAGER, U.NORMAL, U.AUDITOR, and U.FAXOPERATOR and associates the Role to the appropriate user when registering a user.

#### FMT MOF.1 is realized using the following:

The TOE provides a function to refer to Secure Channel function setting and to switch Enable/Disable setting only for U.ADMINOSTRATOR.

## FMT MTD.1 is realized using the following:

The TOE provides U.ADMINISTRATOR with the following operation functions.

- Query, Deletion and Export of all Jog Logs
- Query, Deletion and Export of all Message Logs
- Modification and Export of U.ADMINISTRATOR's User Password
- Modification and Export of U.ACCOUNTMANAGER's User Password
- Modification and Export of U.AUDITOR's User Password



- Modification and Export of U.FAXOPERATOR's User Password
- Modification and Export of U.NORMAL's User Password
- Modification of ACL information
- Modification of the allowable number of entry of Login Password
- Modification of Lockout Time
- · Status Clear for Locked-out Account
- Modification of Auto Logout Time
- Modification of Date and Time Information
- Modification of User Password Policy Information

The TOE provides U.AUDITOR with the following operation functions.

- · Query of all Jog Logs
- · Query of all Message Logs
- Modification of the own User Password

The TOE provides U.FAXOPERATOR with the following operation functions.

- Query of Internet Fax transmission own job log
- Modification of the own User Password

The TOE provides U.ACCOUNTMANAGER with the following operation functions.

- Modification and Expot of the U.ADMINISTRATOR's User Password
- Modification and Export of the U.ACCOUNTMANAGER's User Password
- Modification and Export of U.AUDITOR's User Password
- Modification and Export of U.FAXOPERATOR's User Password
- Modification and Export of U.U.NORMAL's User Password
- Modification of ACL Information
- Status Clear for Locked-out Account

The TOE provides U.NORMAL with the following operation functions.

- Query operation of own print log, scan log, and internet Fax transmission log...
- · Modification of the own User Password

The TOE does not provide a function to operate the HDD Encryption Key.

#### **FMT SMF.1** is realized using the following:

The TOE realizes FMT SMF.1 by providing the following security management functions.

### Management of Audit records:

- · Query, Delete and Export operations for all Job logs and all Message logs by the U.ADMINISTRATOR.
- Query operation for all Job logs and all Message logs by the U.AUDITOR.
- Query operation for Jog logs (Only Internet Fax transmission own job log) by the U.FAXOPERATOR.
- Query operation for own print log, scan log, and Internet Fax transmission log by the U.NORMAL.

# Management of Built-in Administrator Account's Password:

 Modification and Export operations for Built-in Administrator Account's Password by U.ADMINISTRATOR or U.ACCOUNTMANAGER.

#### Management of Allocation Role and Permission Role:

- Modification operation for the Allocation Role by the U.ADMINISTRATOR or U.ACCOUNTMANAGER.
- Modification operation for the Permission Role by the U.ADMINISTRATOR or U.ACCOUNTMANAGER.
- Modification operation for the ACL information by the U.ADMINISTRATOR or U.ACCOUNTMANAGER.

#### Management of time stamp setting:

Modification operation for Date and Time Information by the U.ADMINISTRATOR.

### Management of the User ID:

• Modification operation for the User ID by the U.ADMINISTRATOR or U.ACCOUNTMANAGER.



#### Management of User Password:

- Modification and Export operations for User Passwords for the U.ACCOUNTMANAGER, U.NORMAL, U.AUDITOR, U.FAXOPERATOR, and U.ADMINISTRATOR by the U.ADMINISTRATOR and U.ACCOUNTMANAGER.
- Modification operation for own User Password by the U.NORMAL.
- Modification operation for own User Password by the U.AUDITOR.
- Modification operation for own User Password by the U.FAXOPERATOR.

### Management of user authentication failure handling:

- Modification operation for Allowable number of entry for Login Password by the U.ADMINISTRATOR.
- Modification operation for Lockout Time by the U.ADMINISTRATOR.
- · Clear operation for Locked-out Account Status by the U.ADMINISTRATOR or U.ACCOUNTMANAGER.

#### Management of user password policy:

Modification operation for the User Password policy Information by the U.ADMINISTRATOR.

#### Specification of the default time of user inactivity after which termination of the interactive session occurs:

Modification operation for Auto Logout Time by the U.ADMINISTRATOR.

#### Management of Network settings:

• Enable/Disable operation for the Secure Channel by the U.ADMINISTRATOR.

# FMT\_MSA.1(a) is realized using the following:

- The TOE denies any operation regarding the User ID as the Object attribute.
- The TOE permits U.NORMAL and U.ADMINISTRATOR to delete and modify the e-Filing Box Password as the object attribute.
- The TOE permits U.ADMINISTRATOR and U.ACCOUNTMANAGER to modify the User ID as the subject attribute.
- The TOE permits U.ADMINISTRATOR and U.ACCOUNTMANAGER to delete and modify the Role as the subject attribute.

#### **FMT\_MSA.1(b)** is realized using the following:

The TOE permits U.ADMINISTRATOR and U.ACCOUNTMANAGER to modify the Allocation Role which is the subject object attribute and Permission Role which is the object security attribute.

### **FMT\_MSA.3(a)** is realized using the following:

The TOE performs access control to give the default value of the security attribute when D.DOC or D.FUNC which is related to +CPY, +PRT, +SCN, and +DSR is created as shown in Table 30. The TOE does not provide a function to specify the alternative initial value which overwrites the default value when these objects are created.

#### **FMT\_MSA.3(b)** is realized using the following:

The TOE performs access control to give the default value of the security attribute when CPY, PRT, SCN, and DSR functions are created as shown in Table 31. The TOE does not provide a function to specify the alternative initial value which overwrites the default value when these functions are created.



# **Annex - Acronyms**

Table 55 List of Acronyms

Acronym	Definition			
AES	Advanced Encryption Standard			
CC	Common Criteria for Information Technology Security Evaluation			
CEM	Common Evaluation Methodology for Information Technology Security			
DoD	United States Department of Defense			
EAL	Evaluation Assurance Level			
HDD	Hard Disk Drive			
PP	Protection Profile			
SAR	Security Assurance Requirement			
SFP	Security Function Policy			
SFR	Security Functional Requirement			
SMTP	Simple Mail Transfer Protocol			
SSL	Secure Socket Layer			
ST	Security Target			
TOE	Target of Evaluation			
TSF	TOE Security Functionality			
TSP	TOE Security Policy			