



Certification Report

TOMITA Tatsuo, Chairman Information-technology Promotion Agency, Japan 2-28-8 Honkomagome, Bunkyo-ku, Tokyo

IT Product (TOE)

Reception Date of Application (Reception Number)	2021-09-07 (ITC-1790)
Certification Identification	JISEC-C0754
	RICOH IM C530F/C530FB,
	SAVIN IM C530FB,
Product Name	LANIER IM C530FB,
Product Name	nashuatec IM C530F/C530FB,
	Rex Rotary IM C530F/C530FB,
	Gestetner IM C530F/C530FB
Version and Release Numbers	E-1.00
Product Manufacturer	RICOH COMPANY, LTD.
G 6 CF III	Product specific Security Target,
Conformance of Functionality	CC Part 2 Extended
Assurance Package	EAL2
Name of IT Security Evaluation Facility	ECSEC Laboratory Inc., Evaluation Center

This is to report that the evaluation result for the above TOE has been certified as follows. 2022-07-26

YANO Tatsuro, Technical Manager IT Security Technology Evaluation Department IT Security Center

Evaluation Criteria, etc.: This TOE is evaluated in accordance with the following standards prescribed in the "IT Security Evaluation and Certification Scheme Document."

- Common Criteria for Information Technology Security Evaluation Version 3.1 Release 5
- Common Methodology for Information Technology Security Evaluation Version 3.1 Release 5

Evaluation Result: Pass

"RICOH IM C530F/C530FB, SAVIN IM C530FB, LANIER IM C530FB, nashuatec IM

C530F/C530FB, Rex Rotary IM C530F/C530FB, Gestetner IM C530F/C530FB version E-1.00" has been evaluated based on the standards required, in accordance with the provisions of the "Requirements for IT Security Certification" by Information-technology Promotion Agency, Japan, and has met the specified assurance requirements.

Notice:

This document is the English translation version of the Certification Report published by the Certification Body of Japan Information Technology Security Evaluation and Certification Scheme.

Table of Contents

1.	Exe	ecutive Summary	4
1.	.1	Product Overview	4
	1.1.	1 Protection Profile or Assurance Package	4
	1.1.	2 TOE and Security Functionality	4
	1.1.	3 Disclaimers	5
1.	.2	Conduct of Evaluation	6
1.	.3	Certification	6
2.	Ide	ntification	7
3.	Sec	urity Policy	8
3.	.1	Security Function Policies	9
	3.1.	1 Threats and Security Function Policies	9
	3.1.	2 Organisational Security Policies and Security Function Policies	11
4.	Ass	cumptions and Clarification of Scope	13
4.	.1	Usage Assumptions	13
4	.2	Environmental Assumptions	13
4	.3	Clarification of Scope	15
5.	Arc	hitectural Information	16
5.	.1	TOE Boundary and Components	16
5.	.2	IT Environment	17
6.	Doc	eumentation	18
7.	Eva	aluation conducted by Evaluation Facility and Results	20
7.	.1	Evaluation Facility	20
7.	.2	Evaluation Approach	20
7.	.3	Overview of Evaluation Activity	20
7.	.4	IT Product Testing	21
	7.4.	1 Developer Testing	21
	7.4.	2 Evaluator Independent Testing	23
	7.4.	3 Evaluator Penetration Testing	24
7.	.5	Evaluated Configuration	27
7.	.6	Evaluation Results	28
7.	.7	Evaluator Comments/Recommendations	28
8.	Cer	tification	29
8.	.1	Certification Result	29
8.	.2	Recommendations	29
9.	Anr	nexes	30
10.	\mathbf{S}	ecurity Target	30
11.	G	lossary	31
12.	В	Bibliography	32

1. Executive Summary

This Certification Report describes the content of the certification result in relation to IT Security Evaluation of "RICOH IM C530F/C530FB, SAVIN IM C530FB, LANIER IM C530FB, nashuatec IM C530F/C530FB, Rex Rotary IM C530F/C530FB, Gestetner IM C530F/C530FB version E-1.00" (hereinafter referred to as the "TOE") developed by RICOH COMPANY, LTD., and the evaluation of the TOE was finished on 2022-07-19 by ECSEC Laboratory Inc., Evaluation Center (hereinafter referred to as the "Evaluation Facility"). It is intended to report to the sponsor, RICOH COMPANY, LTD., and provide security information to procurement entities and consumers who are interested in the TOE.

Readers of the Certification Report are advised to read the Security Target (hereinafter referred to as the "ST") described in Chapter 10. Especially, details of security functional requirements, assurance requirements and rationale for sufficiency of these requirements of the TOE are described in the ST.

This Certification Report assumes "general consumers and procurement entities who purchase the TOE that is commercially available" to be readers. Note that the Certification Report presents the certification result based on assurance requirements to which the TOE conforms, and does not guarantee an individual IT product itself.

1.1 Product Overview

An overview of the TOE functions and operational conditions is described as follows. Refer to Chapter 2 and subsequent chapters for details.

1.1.1 Protection Profile or Assurance Package

Assurance Package of the TOE is EAL2.

1.1.2 TOE and Security Functionality

The TOE is a Multifunction Product (hereinafter referred to as "MFP"), which provides the functions of copy, printer, scanner and fax.

The TOE provides security functions in order to prevent unauthorised disclosure or alteration of the documents processed by MFP and the setting information affecting security.

For these security functionalities, the evaluation for the validity of the design policy and the correctness of the implementation is conducted in the scope of the assurance package.

The next clause describes the assumed threats and assumptions in the TOE.

1.1.2.1 Threats and Security Objectives

The TOE assumes the following threats.

There are threats of unauthorised disclosure and alteration of assets such as documents processed by the TOE and the setting information relevant to security functions due to unauthorised access to the TOE or the communication data on the network.

To counter such threats, the TOE provides security functions such as identification and authentication, access control, encryption, etc.

1.1.2.2 Configuration and Assumptions

The TOE is assumed to be operated under the following assumptions.

It is assumed that the TOE is located in an environment where physical components and interfaces of the TOE are protected from the unauthorised access. For the operation, the TOE shall be properly configured, maintained, and managed according to the guidance documents.

1.1.3 Disclaimers

The following operation is not ensured by this evaluation:

- Operational environments and configurations different from those described in "4.2 Environmental Assumptions" $\,$
- The TOE with settings different from those described in "7.5 Evaluated Configuration"

1.2 Conduct of Evaluation

Under the IT Security Evaluation and Certification Scheme that the Certification Body operates, the Evaluation Facility conducted IT security evaluation and completed in 2022-07, based on functional requirements and assurance requirements of the TOE according to the publicised documents "IT Security Evaluation and Certification Scheme Document"[1], "Requirements for IT Security Certification"[2], and "Requirements for Approval of IT Security Evaluation Facility"[3] provided by the Certification Body.

1.3 Certification

The Certification Body verified the Evaluation Technical Report [13] prepared by the Evaluation Facility as well as evaluation documentation, and confirmed that the TOE evaluation was conducted in accordance with the prescribed procedure. The certification oversight reviews were also prepared for those concerns found in the certification process. The Certification Body confirmed that all the concerns were fully resolved, and that the TOE evaluation had been appropriately conducted in accordance with the CC ([4][5][6] or [7][8][9]) and the CEM (either of [10][11]). The Certification Body prepared this Certification Report based on the Evaluation Technical Report and fully concluded certification activities.

2. Identification

The TOE is identified as follows:

TOE Name: RICOH IM C530F/C530FB,

SAVIN IM C530FB, LANIER IM C530FB,

nashuatec IM C530F/C530FB, Rex Rotary IM C530F/C530FB, Gestetner IM C530F/C530FB

TOE Version: E-1.00

Developer: RICOH COMPANY, LTD.

The TOE consists of only the MFP. The TOE components are listed in Table 2-1.

Table 2-1 TOE Components

MFP	
Product Name	Model Code
IM C530F	D0CT-27
IM C530FB	D0CS-17
IM C530FB	D0CS-27

The TOE version is a combination of multiple software and hardware versions in the TOE. Refer to Chapter 1.2 of the ST for the TOE version in detail.

Users can verify that a product is the TOE, which is evaluated and certified, by the following means.

- Confirm that the product name and model code displayed on the product exterior match those listed in Table 2-1.
- Operate as described in the product guidance, and confirm that the software and hardware names, versions and the part numbers displayed on the operation panel of the product match those listed in Chapter 1.2 of the ST.

3. Security Policy

This chapter describes security function policies that the TOE adopts to counter threats, and organisational security policies.

The TOE provides the security functions to counter the unauthorised access to the stored documents in the MFP, and to protect the communication data on the network.

For meeting the organisational security policies, the TOE provides the functions to encrypt the stored data in the TOE, and to prevent the unauthorised access through telephone lines via fax I/F.

For each setting that is relevant to the above security functions, only administrators are allowed to set configurations in order to prevent the deactivation and unauthorised use of the security functions.

Table 3-1 describes users of the TOE. The TOE users are classified into normal user and administrator, and administrators are classified into supervisor and MFP administrator.

User Definition Explanation A user who is allowed to use the TOE. A Normal user normal user is provided with a login user name and can use normal functions of MFP. Administrator A user who is authorised to modify the login Supervisor password of the MFP administrator and to release the lockout status of the MFP administrator. MFP A user who is allowed to manage the TOE administrator and performs the management operations such as normal user management, device management, file management, and network management.

Table 3-1 TOE Users

Tables 3-2 and 3-3 describes assets to be protected by the security functions of the TOE.

Type Definition

User document data Information contained in the user's document in electronic or hard copy format.

User job data Information related to the user's document or document processing job.

Table 3-2 TOE Assets (user data)

Table 3-3 TOE Assets (TSF data)

Туре	Definition
TSF confidential data	Data that requires integrity and confidentiality among the data used by security functions. For the TOE, it includes Login password, audit log, and eMMC cryptographic key.
TSF protected data	Data that requires only integrity among the data used by security functions. For the TOE, it includes login user name, minimum character number of password, access control related settings, etc., which are setting values for security functions, excluding the TSF confidential data.

3.1 Security Function Policies

The TOE possesses the security functions to counter the threats described in Section 3.1.1 and to satisfy the organisational security policies described in Section 3.1.2.

3.1.1 Threats and Security Function Policies

3.1.1.1 Threats

The TOE assumes the threats described in Table 3-4 and provides the security functions to counter them.

Table 3-4 Assumed Threats

Identifier	Threat
T.DOCUMENT_DATA_DIS	User document data under the TOE management may
(User document data	be disclosed by persons without a login user name, or by
disclosure)	persons with a login user name but without an access
	permission to the document.
T.DOCUMENT_DATA_ALT	User document data under the TOE management may
(User document data	be altered by persons without a login user name, or by
alteration)	persons with a login user name but without an access
	permission to the document.
T.JOB_ALT	User job data under the TOE management may be
(User job data alteration)	altered by persons without a login user name, or by
	persons with a login user name but without an access
	permission to the user job data.
T.PROTECT_DATA_ALT	TSF Protected Data under the TOE management may
(Alteration of TSF protected	be altered by persons without a login user name, or by
data)	persons with a login user name but without an access
	permission to the TSF Protected Data.

T.CONFIDENTIAL_DATA_DIS	TSF Confidential Data under the TOE management
(Disclosure of TSF confidential	may be disclosed to persons without a login user name,
data)	or to persons with a login user name but without an
	access permission to the TSF Confidential Data.
T.CONFIDENTIAL_DATA_ALT	TSF Confidential Data under the TOE management
(Alteration of TSF confidential	may be altered by persons without a login user name, or
data)	by persons with a login user name but without an access
	permission to the TSF Confidential Data.

^{* &}quot;Persons with a login user name" mean persons who are allowed to use the TOE.

3.1.1.2 Security Function Policies against Threats

The TOE counters the threats described in Table 3-4 with the following security function policies. The details of each security function are described in Chapter 5.

1) Countermeasure against the threats "T.DOCUMENT_DATA_DIS", "T. DOCUMENT_DATA_ALT" and "T.JOB_ALT"

These are threats to the user data described in Table 3-2. The TOE counters the threats with "Identification and Authentication Function", "Document Access Control Function" and "Network Protection Function".

"Identification and Authentication Function" allows only users who have succeeded in the identification and authentication to use the TOE.

"Document Access Control Function" performs access control when users try to access the user data and allows only authorised users to access the user data.

"Network Protection Function" performs encrypted communications to protect communication data when the TOE communicates to client computers and various servers.

With the above functions, the TOE prevents unauthorised disclosure and alteration of the user data due to unauthorised use of the TOE or unauthorised access to the communication data.

2) Countermeasure against the threats "T.PROTECT_DATA_ALT", "T.CONFIDENTIAL_DATA_DIS" and "T.CONFIDENTIAL_DATA_ALT"

These are threats to the TSF data described in Table 3-3. The TOE counters the threats with "Identification and Authentication Function", "Security Management Function" and "Network Protection Function".

"Identification and Authentication Function" and "Security Management Function" allow only authorised users to access the TSF data.

"Network Protection Function" performs encrypted communications to protect communication data when the TOE communicates to client computers and various servers.

With the above functions, the TOE prevents unauthorised disclosure and alteration of the TSF data due to unauthorised use of the TOE or unauthorised access to the communication data.

3.1.2 Organisational Security Policies and Security Function Policies

3.1.2.1 Organisational Security Policies

Organisational security policies required for the TOE are described in Table 3-5.

Table 3-5 Organisational Security Policies

Identifier	Organisational Security Policy
P.AUTHORIZATION	Only users with operation permission of the TOE shall
(User identification and	be authorised to use the TOE.
authentication)	
P.VALIDATION	The TOE shall have procedures to self-verify executable
(Software verification)	code in the TSF.
P.AUDIT	To maintain operational accountability and security,
(Management of audit log	records that provide an audit trail of TOE security-
records)	relevant events shall be created, maintained, protected
	from disclosure or alteration by unauthorised persons,
	and shall be confirmed by authorised persons.
P.FAX	For provision of the fax function over the telephone line
(Management of external	by the TOE, the separation between the telephone line
interfaces)	and the LAN shall be ensured.
P.ENCRYPTION	The data recorded in the TOE's eMMC shall be
(eMMC encryption)	encrypted.

3.1.2.2 Security Function Policies to Organisational Security Policies

The TOE provides the following security functions to meet the organisational security policies described in Table 3-5. The details of each security function are described in Chapter 5.

1) Means to support Organisational Security Policy, "P.AUTHORIZATION"

The TOE implements this policy by "Identification and Authentication Function".

"Identification and Authentication Function" allows only users who have succeeded in the identification and authentication to use the TOE.

2) Means to support Organisational Security Policy, "P.VALIDATION"

The TOE implements this policy by "Integrity Verification Function".

"Integrity Verification Function" verifies the integrity of the executable codes of security

functions at the TOE start up.

3) Means to support Organisational Security Policy, "P.AUDIT"

The TOE implements this policy by "Audit Function".

"Audit Function" records events relevant to security functions as an audit log. The audit log stored in the TOE can be read and deleted only by identified and authenticated administrators.

4) Means to support Organisational Security Policy, "P.FAX"

The TOE implements this policy by "Fax Line Separation Function".

"Fax Line Separation Function" prohibits communication via the fax interface except for the transmission and reception of user data using the fax protocol.

5) Means to support Organisational Security Policy, "P.ENCRYPTION"

The TOE implements this policy by "Stored Data Protection Function".

"Stored Data Protection Function" encrypts the data stored in the TOE's internal storage (eMMC).

4. Assumptions and Clarification of Scope

This chapter describes the assumptions and the operational environment to operate the TOE as useful information for the assumed readers to determine whether to use the TOE.

4.1 Usage Assumptions

Table 4-1 describes assumptions to operate the TOE. The effective performances of the TOE security functions are not assured unless these assumptions are satisfied.

Table 4-1 Assumptions in Use of the TOE

Identifier	Assumptions
A.PHYSICAL_PROTECTION	The MFP administrator shall install the TOE in a
(Access management)	secure and monitored area in accordance with the
	guidance documents and restrict a chance of physical
	access by unspecified number of persons.
A.NETWORK_PROTECTION	The MFP administrator shall install the TOE in an
(Network management)	operational environment protected from any external
	attempt to directly access the TOE's LAN interfaces.
A.USER	The MFP administrator shall train normal users
(User training)	according to the guidance documents and ensure that
	normal users are aware of the security policies and
	procedures of their organisation and have the
	competence to follow those policies and procedures.
A.ADMIN	The MFP administrator shall be aware of the security
(Administrator training)	policies and procedures of their organisation and have
	the competence to correctly configure and operate the
	TOE in accordance with the guidance documents
	following those policies and procedures.
A.TRUSTED_ADMIN	Persons who do not use their privileged access rights for
(Trusted administrator)	malicious purposes according to the guidance
	documents shall be appointed as administrators.

4.2 Environmental Assumptions

Figure 4-1 shows the assumed operational environment of the TOE. The TOE is installed in a general office and connected to a local area network (hereinafter referred to as "LAN") and the telephone line to use. Users use the TOE through the operation panel of the TOE itself and client computers that are also connected to the LAN.

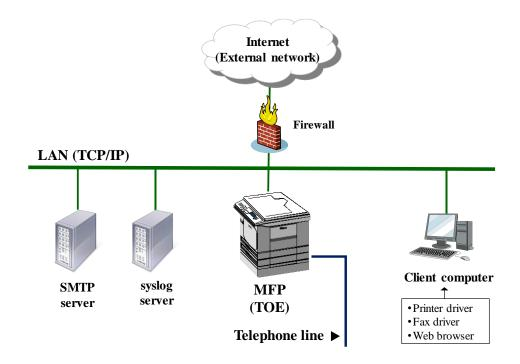


Figure 4-1 Operational Environment of the TOE

The components of the operational environment of the TOE are as follows:

1) Client computer

It is a general-purpose computer used by users. Web browser, PCL6 Driver (version 1.1.0.0 or later) and LAN Fax Driver (version 9.5.0.0 or later) provided by Ricoh are required. The following software is used in this evaluation.

- OS: Windows 8.1, Windows 10
- Web browser: Internet Explorer 11, Microsoft Edge 44
- Printer driver: PCL6 Driver 1.1.0.0
- Fax driver: LAN Fax Driver 9.5.0.0

2) SMTP server

It is a server used to send the user document data scanned by the TOE. Software that supports SMTP protocol with TLS is required. The following software is used in this evaluation.

- OS: Linux (Ubuntu 18.04.3 LTS)
- SMTP software: postfix 3.3.0

3) syslog server

It is a server to store the audit logs generated by the TOE. It is used when audit log transfer is enabled in the TOE settings. Software that supports syslog protocol with TLS is required. The following software is used in this evaluation.

- OS: Linux (Ubuntu 18.04.2 LTS)
- syslog software: rsyslogd 8.32.0

Although the reliability of hardware and software other than the TOE shown in this configuration is outside the scope of this evaluation, it is assumed to be trustworthy.

4.3 Clarification of Scope

There are the following restrictions on the functions provided by the TOE or ensured by this evaluation.

1) Servers and client computers

The secure operation of servers and client computers cooperating with the TOE is the responsibility of the administrators of these devices.

2) Residual Data Overwrite Function

The Residual Data Overwrite Function that overwrites and deletes the data stored in the TOE's internal storage (eMMC) is not ensured by this evaluation.

Architectural Information

This chapter explains the scope and the main components of the TOE.

5.1 TOE Boundary and Components

Figure 5-1 shows the composition of the TOE. The TOE is the entire MFP product.

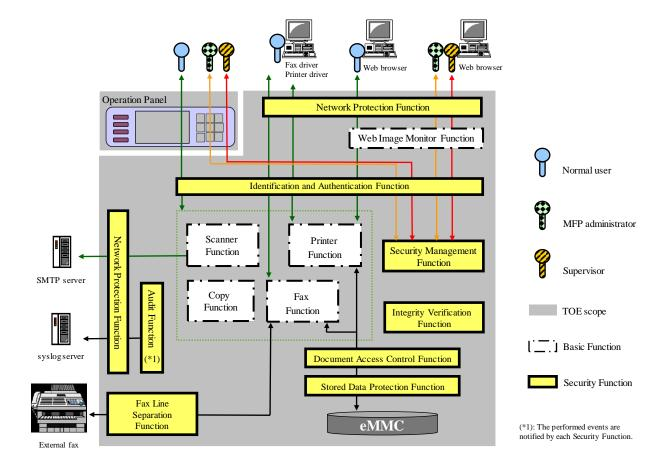


Figure 5-1 TOE Components

The TOE functions consist of security functions and basic functions. The TOE security functions are described below. Refer to Chapter 11 for the basic functions.

1) Identification and Authentication Function

This function is to identify and authenticate a user by the login user name and login password when the user uses the TOE from the TOE operation panel or a client computer (Web browser, printer driver, or fax driver).

In addition, the following functionalities are provided to reinforce the identification and authentication.

- Account lockout after consecutive failed authentication attempts
- Restriction on minimum number of password characters and mandatory character types
- Session termination when no operation is performed for a certain period of time after successful authentication

2) Document Access Control Function

This function is to control access to data when a user operates user document data and user job data with any of the basic MFP functions. Access control is performed based on the owner information of the user document data and the user job data, as well as user's identification information and role.

3) Stored Data Protection Function

This function is to encrypt the data stored in the TOE's internal storage (eMMC). The encryption algorithm uses AES with a key length of 256 bits.

4) Network Protection Function

This function is to protect communication data between the TOE and IT devices with the cryptographic communication protocol TLS 1.2.

5) Fax Line Separation Function

This function is to prohibit communications via the fax interface except for the transmission and reception of user data using the fax protocol.

6) Security Management Function

This function is to restrict the settings, etc. of the security functions to the MFP administrator. However, all users can change their own login password, and the supervisor can change the login password of the MFP administrator.

7) Integrity Verification Function

This function is to verify the integrity of the executable codes of the security functions at the time of TOE start-up. The verification uses hash values or digital signatures of various software in the TOE.

8) Audit Function

This function is to record audit events relevant to security functions as an audit log. The audit log stored in the TOE can be read or deleted only by the identified and authenticated MFP administrator. The audit log can be sent to the syslog server by the TOE settings.

5.2 IT Environment

The TOE communicates with servers and client computers via the LAN. The network protection function of the TOE works in cooperation with those IT devices and uses the following protocols:

- Client computer (Web browser): HTTP over TLS
- Client computer (printer driver): IPP over TLS
- Client computer (Fax driver): IPP over TLS
- SMTP server: SMTP over TLS
- syslog server: Syslog over TLS

6. Documentation

The identification of documents attached to the TOE is listed in Table 6-1 to Table 6-2. There are two sets of the guidance documents depending on the sales area. TOE users are required to fully understand and comply with the following documents in order to satisfy the assumptions.

Table 6-1 Product-attached documents (English 1)

Document Name	Version
Product Warranty Registration	D0BW-7035
For Users of This Product	D0BW-7050A
IM C530FB / IM C530F MULTIFUNCTION PRINTER	D0CS-7015
LIMITED WARRANTY - FOR U.S. ONLY	
Notes for Users	D0CS-7017
Notes for Users	D0CS-7118
Notes for Using This Machine Safely	D256-7819A
SOFTWARE LICENSE AGREEMENT	D256-7840A
Safety Information	D0CS-7307
User Guide Selected Version	D0CS-7303
Security Reference	D0CS7305
Setup	D0CS7291
Introduction and Basic Operations	D0CS7292
Сору	D0CS7293
Fax	D0CS7294
Scan	D0CS7295
Printer	D0CS7296
Maintenance	D0CS7297
Troubleshooting	D0CS7298
Settings	D0CS7299
Specifications	D0CS7300
Security	D0CS7301
Driver Installation Guide	D0CS7302
Notes on Security Functions	D0CS-7027
	2022.03.02
Notes for Administrators: Using This Machine in a Network	D0CS-7025
Environment Compliant with Common Criteria	2022.07.14
Help	83NHENENZ1
	.10 v228

Table 6-2 Product-attached documents (English 2)

Document Name	Version
For Users of This Product	D0BW-7050A
Notes for Users	D0CS-7017
Notes for Users	D0CS-7116
Notes for Users	D0CS-7117
Notes for Users	D0CS-7290
Notes for Using This Machine Safely	D256-7819A
SOFTWARE LICENSE AGREEMENT	D256-7840A
Safety Information	D0CS-7306
User Guide Selected Version	D0CS-7303
Security Reference	D0CS7305
Setup	D0CS7291
Introduction and Basic Operations	D0CS7292
Сору	D0CS7293
Fax	D0CS7294
Scan	D0CS7295
Printer	D0CS7296
Maintenance	D0CS7297
Troubleshooting	D0CS7298
Settings	D0CS7299
Specifications	D0CS7300
Security	D0CS7301
Driver Installation Guide	D0CS7302
Notes on Security Functions	D0CS-7027
	2022.03.02
Notes for Administrators: Using This Machine in a Network	D0CS-7025
Environment Compliant with Common Criteria	2022.07.14
Help	83NHENENZ1
	.10 v228

7. Evaluation conducted by Evaluation Facility and Results

7.1 Evaluation Facility

ECSEC Laboratory Inc., Evaluation Center that conducted the evaluation as the Evaluation Facility is approved under JISEC and is accredited by NITE (National Institute of Technology and Evaluation), the Accreditation Body, which joins Mutual Recognition Arrangement of ILAC (International Laboratory Accreditation Cooperation). It is periodically confirmed that the above Evaluation Facility meets the requirements on the appropriateness of the management and evaluators for maintaining the quality of evaluation.

7.2 Evaluation Approach

Evaluation was conducted by using the evaluation methods prescribed in the CEM in accordance with the assurance requirements in the CC Part 3. Details for evaluation activities were reported in the Evaluation Technical Report. The Evaluation Technical Report explains the summary of the TOE as well as the content of the evaluation and the verdict of each work unit in the CEM.

7.3 Overview of Evaluation Activity

The history of the evaluation conducted is described in the Evaluation Technical Report as follows.

The evaluation started in 2021-09 and concluded upon completion of the Evaluation Technical Report dated 2022-07. The Evaluation Facility received a full set of evaluation deliverables necessary for evaluation provided by the developer, and examined the evidence in relation to a series of evaluation conducted. Additionally, the evaluator examined implementation status of the requirements for each work unit of configuration management and delivery by visiting the development site and remote inspection to the manufacturing sites from 2021-11 to 2022-02.

Furthermore, the evaluator conducted the sampling check of the developer testing and the evaluator testing by using the developer testing environment at the Evaluation Facility or the developer site from 2021-12 to 2022-07.

Concerns in the evaluation process that the Certification Body found were described as the certification oversight reviews, and they were sent to the Evaluation Facility. After the Evaluation Facility and the developer examined them, those were reflected in the Evaluation Technical Report.

7.4 IT Product Testing

The evaluator confirmed the validity of the testing that the developer had performed. As the verification results of the evidence shown in the evaluation process and the testing performed by the developer, the evaluator performed the reproducibility testing, additional testing and penetration testing based on vulnerability assessments judged to be necessary.

7.4.1 Developer Testing

The evaluator evaluated the integrity of the developer testing that the developer had performed and the documentation of actual test results. The content of the developer testing evaluated by the evaluator is explained as follows.

1) Developer Testing Environment

Figure 7-1 shows the testing configuration performed by the developer, and Table 7-1 lists the main configuration items.

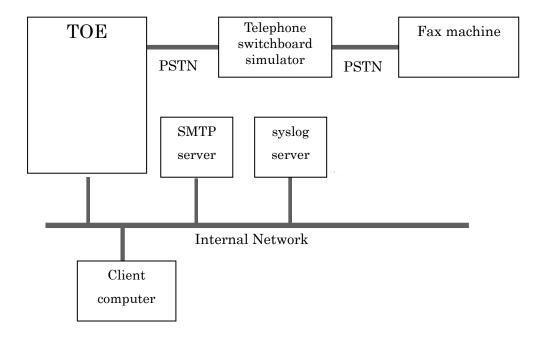


Figure 7-1 Configuration of the Developer Testing

Table 7-1 Test Configurations

Configuration Item	Detail
TOE	- IM C530FB (D0CS-17)
	- IM C530F (D0CT-27)
Client computer	OS: Windows 8.1, Windows 10
	Web browser: Internet Explorer 11, Microsoft Edge 44
	Printer driver: PCL6 Driver 1.1.0.0
	FAX driver: LAN Fax Driver 9.5.0.0

Configuration Item	Detail
SMTP server	OS: Linux (Ubunts18.04.3 LTS) SMTP server: postfix 3.3.0
syslog server	OS: Linux (Ubunts18.04.2 LTS) syslog server: rsyslogd 8.32.0
Telephone switchboard simulator	XF-A150 (Panasonic Corporation), X-1008 (Ad Systems Inc.), TELEPHONE LINE SIMULATOR BELLKKO Type B (Let's Corporation, Ltd.)
Fax machine	RICOH IM C5500, RICOH IM C6000F

The TOE items tested by the developer are part of the multiple models included in the TOE. The evaluator judged that the security functions of the all TOE models could be deemed to have been tested by testing the representative models considering differences in sales regions and the capability of finisher attachment.

Therefore, the evaluator judged that the developer testing was performed in the TOE testing environment consistent with the TOE configuration identified in the ST.

2) Summary of the Developer Testing

A summary of the developer testing is as follows.

a. Developer Testing Outline

An outline of the developer testing is as follows.

<Developer Testing Approach>

The external interfaces of the TOE are stimulated by operating the operation panel of the TOE or the client computer, and the response, the behaviour of the TOE, the communication data and the audit log are confirmed. For behaviours that cannot be confirmed on the external interface of the TOE, the developer interface of the TOE is used to confirm the internal operation of the TOE.

<Content of the Performed Developer Testing>

The expected values of testing results described in testing specifications which are provided in advance by the developer were compared to the values of the actual developer testing results described in the testing result reports which are also provided by the developer. As a result, it was found that the values of the actual testing results are in conformity to those of the expected testing results.

b. Scope of the Performed Developer Testing

The developer testing was performed on 253 items by the developer.

By the coverage analysis, it was verified that all security functions and external interfaces described in the functional specification had been tested.

c. Result

The evaluator confirmed the approach of the performed developer testing and the validity of tested items, and confirmed consistencies between the testing approach described in the testing plan and the actual testing approach.

The evaluator confirmed consistencies between the expected test results by the developer and the actual test results performed by the developer.

7.4.2 Evaluator Independent Testing

The evaluator performed the sample testing to reconfirm the implementation of security functions using the test items extracted from the developer testing. In addition, the evaluator performed the evaluator independent testing (hereinafter referred to as the "independent testing") to gain further confidence that security functions are certainly implemented, based on the evidence shown in the process of the evaluation.

The independent testing performed by the evaluator is explained as follows.

1) Independent Testing Environment

The configuration of the independent testing performed by the evaluator was the same as the configuration of the developer testing as shown in Figure 7-1.

2) Summary of the Independent Testing

A summary of the independent testing is as follows.

a. Viewpoints of the Independent Testing

Viewpoints of the independent testing are described below, which are devised by the evaluator based on the analysis of developer testing and the evaluation documentation provided.

<Independent Testing Viewpoints>

- 1. Confirm variations of input data and operations that are different from the developer testing.
- 2. Confirm execution timing of several TSFs and execution combinations that are not tested by the developer.
- 3. Select the testing items for the sampling testing from the following viewpoints:
 - The testing items are selected to include all of security functions and TSF interfaces.
 - The testing items are selected to cover the different testing approaches and testing environments.
 - The testing items that contribute to the vulnerability evaluation are selected.

b. Independent Testing Outline

An outline of the independent testing that the evaluator performed is as follows.

<Independent Testing Approach>

The independent testing was performed using the same testing approach as the developer testing.

<Content of the Performed Independent Testing>

Based on the viewpoints of the independent testing, 15 items for the independent testing and 38 items for the sampling testing were performed.

The outline of the main independent testing corresponding to the viewpoints is described in Table 7-2.

Table 7-2 Outline of the Performed Independent Testing

Viewpoints for the Independent Testing	Outline of the Independent Testing
1	- Confirm that the user account lock, the access control, fax
	reception etc. are as specified under the changed
	conditions.
	- Confirm that the input character limit and display
	customisation of the operation panel are as specified.
	- Confirm that the disabled functions and interfaces are
	actually disabled.
	- Confirm that the TLS processing with expired certificates
	is as specified.
	- Confirm that the procedure and behaviour to reset the TOE
	in the initial state is as specified.
2	- Confirm that the behaviour of the auto logout for multiple
	logins and for changing its settings during login is as
	specified.
	- Confirm that the behaviour when operating the same data
	from multiple interfaces is as specified.

c. Result

All the independent testing performed by the evaluator was correctly completed, and the evaluator confirmed the behaviour of the TOE. The evaluator confirmed consistencies between the expected behaviour and all the test results.

7.4.3 Evaluator Penetration Testing

The evaluator devised and performed the necessary evaluator penetration testing (hereinafter referred to as the "penetration testing") on the potentially exploitable vulnerabilities of concern under the assumed environment of use and attack level from the evidence shown in the process of the evaluation.

The penetration testing performed by the evaluator is explained as follows.

1) Summary of the Penetration Testing

A summary of the penetration testing performed by the evaluator is as follows.

a. Vulnerability of Concern

The evaluator searched into the provided documentation and the publicly available information for the potential vulnerabilities, and then identified the following vulnerabilities which require the penetration testing.

- 1. Unauthorised access to the TOE may be caused by unexpected interfaces.
- 2. Security functions may be bypassed in case of entering data, for interfaces, which have the values and formats that are unintended by the TOE.
- 3. There may be some vulnerabilities when implementing secure channels, and consequently the security functions of the TOE may be bypassed.
- 4. Security functions may be bypassed by maintaining the TOE overloaded.

b. Penetration Testing Outline

The evaluator performed the following penetration testing to identify potentially exploitable vulnerabilities.

<Penetration Testing Environment>

The penetration testing configuration is identical with those of the developer testing shown in Figure 7-1, and evaluator independent testing.

Table 7-3 lists key tools used in the penetration testing.

Table 7-3 Penetration Testing Tools

Name (Version)	Outline
ZAP (2.7.0)	Inspection tool of Web vulnerabilities with Proxy traffic
nmap (7.70)	Port Scanning Tool
Nessus (8.8.0)	Vulnerability Scanning Tool
Plugin 202112010205	
Burp Suite Professional	Inspection tool of Web vulnerabilities with Proxy traffic
(1.7.37)	
Wireshark	Packet Capture Tool
(2.2.5, 3.0.11)	
OpenSSL (1.0.1j)	Software library that provides the SSL/TLS protocol
PRET (0.40)	A tool to inspect various vulnerabilities in print
	processing.

<Content of the Performed Penetration Testing>

Table 7-4 describes outline of the penetration testing corresponding to the vulnerabilities of concern.

Table 7-4 Outline of the Performed Penetration Testing

Vulnerability	Outline of the Penetration Testing
1	- Confirm that there are no unexpected available interfaces by
	using the port scanning tool, the vulnerability scanning tool,
	etc.
2	- Confirm that there are no known vulnerabilities on Web
	interfaces of the TOE by using Web browser and proxy tool.
	- Confirm that there are no known vulnerabilities in the print
	processing of the TOE using the inspection tool for the print
	processing.
	- Confirm that unintended behaviour is not observed even if
	character strings that may cause unauthorized processing are
	entered into the operation panel of the TOE.
3	- Confirm that there are no implementation-specific
	vulnerabilities in the TLS processing of the TOE.
	- Confirm that parameters are not easily predicted by verifying
	the randomness of numbers as parameters used in Web
	interfaces.
4	- Confirm that the TOE is not unsecured due to insufficient
	resources.

c. Result

In the penetration testing performed by the evaluator, the evaluator did not find any exploitable vulnerabilities that attackers who have the assumed attack potential could exploit.

7.5 Evaluated Configuration

The configuration conditions of the TOE, which are the prerequisites for this evaluation, are described in the guidance documents listed in Chapter 6. In order to use the TOE securely as ensured by the evaluation, the TOE must be set as described in the guidance documents. Different settings from those described in the guidance documents are not subject to the assurance of this evaluation.

7.6 Evaluation Results

The evaluator had concluded that the TOE satisfies all work units prescribed in the CEM as per the Evaluation Technical Report.

In the evaluation, the following were confirmed.

- Security functional requirements: Common Criteria Part 2 Extended
- Security assurance requirements: Common Criteria Part 3 Conformant

As a result of the evaluation, the verdict "PASS" was confirmed for the following assurance components.

- All assurance components of EAL2 package

The result of the evaluation is only applied to those which are composed by the TOE corresponding to the identification described in Chapter 2.

7.7 Evaluator Comments/Recommendations

There is no evaluator recommendation to be addressed to procurement entities.

8. Certification

The Certification Body performed the certification from the following viewpoints based on the materials submitted by the Evaluation Facility during the evaluation process.

- 1. The submitted documentation was sampled, the content was examined, and the related work units shall be evaluated as presented in the Evaluation Technical Report.
- 2. Rationale of the evaluation verdict by the evaluator presented in the Evaluation Technical Report shall be adequate.
- 3. The evaluator's evaluation methodology presented in the Evaluation Technical Report shall conform to the CEM.

Concerns found in the certification process were prepared as the certification oversight reviews, and they were sent to the Evaluation Facility.

The Certification Body confirmed such concerns pointed out in the certification oversight reviews were solved in the ST and the Evaluation Technical Report and issued this Certification Report.

8.1 Certification Result

As a result of verification of the Evaluation Technical Report and related evaluation documentation submitted by the Evaluation Facility, the Certification Body determined that the TOE evaluation satisfies all assurance requirements for EAL2 in the CC Part 3.

8.2 Recommendations

Procurement entities who are interested in the TOE are advised to refer to the description of "4.2 Environmental Assumptions" and "7.5 Evaluated Configuration" and to see whether or not the evaluated scope of the TOE and the operational requirements meet the operational conditions assumed by each individual.

9. Annexes

There is no annex.

10. Security Target

The Security Target [12] of the TOE is provided as a separate document from this Certification Report.

RICOH IM C530F/C530FB, SAVIN IM C530FB, LANIER IM C530FB, nashuatec IM C530F/C530FB, Rex Rotary IM C530F/C530FB, Gestetner IM C530F/C530FB Security Target, Version 1.00, July 15, 2022, RICOH COMPANY, LTD.

11. Glossary

The abbreviations relating to the CC used in this report are listed below.

CC	Common Criteria for Information Technology Security Evaluation
CEM	Common Methodology for Information Technology Security Evaluation
EAL	Evaluation Assurance Level
ST	Security Target
TOE	Target of Evaluation
TSF	TOE Security Functionality

The abbreviations relating to the TOE used in this report are listed below.

eMMC	Embedded Multi-Media Card
MFP	Multifunction Product

The definitions of terms used in this report are listed below.

Copy function	A function to scan paper documents by the operation of the TOE operation panel and duplicate them.
Fax function	A function to send and receive faxes using the telephone line.
Printer function	A function to receive user document data sent from the printer driver of a client computer and print them by operating the TOE operation panel.
Scanner function	A function to scan paper documents by the operation of the TOE operation panel and send the scanned user document data by E-mail.
Web Image Monitor function	A function to operate the TOE from a Web browser of a client computer.

12. Bibliography

- [1] IT Security Evaluation and Certification Scheme Document, October 2020, Information-technology Promotion Agency, Japan, CCS-01
- [2] Requirements for IT Security Certification, October 2020, Information-technology Promotion Agency, Japan, CCM-02
- [3] Requirements for Approval of IT Security Evaluation Facility, October 2020, Information-technology Promotion Agency, Japan, CCM-03
- [4] Common Criteria for Information Technology Security Evaluation Part 1: Introduction and general model, Version 3.1 Revision 5, April 2017, CCMB-2017-04-001
- [5] Common Criteria for Information Technology Security Evaluation Part 2: Security functional components, Version 3.1 Revision 5, April 2017, CCMB-2017-04-002
- [6] Common Criteria for Information Technology Security Evaluation Part 3: Security assurance components, Version 3.1 Revision 5, April 2017, CCMB-2017-04-003
- [7] Common Criteria for Information Technology Security Evaluation Part 1: Introduction and general model, Version 3.1 Revision 5, April 2017, CCMB-2017-04-001, (Japanese Version 1.0, July 2017)
- [8] Common Criteria for Information Technology Security Evaluation Part 2: Security functional components, Version 3.1 Revision 5, April 2017, CCMB-2017-04-002, (Japanese Version 1.0, July 2017)
- [9] Common Criteria for Information Technology Security Evaluation Part 3: Security assurance components, Version 3.1 Revision 5, April 2017, CCMB-2017-04-003, (Japanese Version 1.0, July 2017)
- [10] Common Methodology for Information Technology Security Evaluation: Evaluation methodology, Version 3.1 Revision 5, April 2017, CCMB-2017-04-004
- [11] Common Methodology for Information Technology Security Evaluation: Evaluation methodology, Version 3.1 Revision 5, April 2017, CCMB-2017-04-004, (Japanese Version 1.0, July 2017)
- [12] RICOH IM C530F/C530FB, SAVIN IM C530FB, LANIER IM C530FB, nashuatec IM C530F/C530FB, Rex Rotary IM C530F/C530FB, Gestetner IM C530F/C530FB Security Target, Version 1.00, July 15, 2022, RICOH COMPANY, LTD.
- [13] RICOH IM C530F/C530FB, SAVIN IM C530FB, LANIER IM C530FB, nashuatec IM C530F/C530FB, Rex Rotary IM C530F/C530FB, Gestetner IM C530F/C530FB Evaluation Technical Report, Version 1.3, July 19, 2022, ECSEC Laboratory Inc., Evaluation Center