# Fuji Xerox ApeosPort-IV C4430 DocuCentre-IV C4430 Series Controller Software for Asia Pacific

Security Target

Version 1.0.9

This document is a translation of the evaluated and certified security target written in Japanese.



# - Table of Contents -

1.	ST	IN	TRODUCTION	1
1	.1.	ST	Reference	1
1	.2.		E Reference	
1	.3.	ТО	E Overview	1
	1.3.1		TOE Type and Major Security Features	1
	1.3.2	2.	Environment Assumptions	
	1.3.3		Required Non-TOE Hardware and Software	
1			E Description	
	1.4.1		User Assumptions	
	1.4.2		Logical Scope and Boundary	
	1.4.3		Physical Scope and Boundary	
	1.4.4	١.	Guidance	. 16
2.	CC	\NIE	ORMANCE CLAIMS	17
۷.	CC	אוע	ORMANCE CLAIMS	Ι/
2	2.1.	CC	Conformance Claims	.17
2	2.2.	PP	Claims, Package Claims	.17
	2.2.1		PP Claims	. 17
	2.2.2	<u>.</u>	Package Claims	. 17
	2.2.3	3.	Conformance Rationale	. 17
_	<b>6</b> -		DITY DD OD! EM DEFINITION	4.0
3.	SE	CU	RITY PROBLEM DEFINITION	18
3	3.1.	Thi	reats	.18
	3.1.1		Assets Protected by TOE	
	3.1.2	2.	Threats	
3	3.2.	Org	ganizational Security Policies	.21
3	3.3.	Ass	sumptions	.21
4.	SE	CU	RITY OBJECTIVES	22
,	l.1.	Sa	curity Objectives for the TOE	22
	1.2.		curity Objectives for the Environment	
	1.3.		curity Objectives Rationale	
_			carrey Objectives Rationale	
5.	FX	TF	NDED COMPONENTS DEFINITION	27
٠.				
5	5.1.	Ext	tended Components	.27

6. SE	CURITY REQUIREMENTS	28
6.1.	Security Functional Requirements	33
6.1.1	. Class FAU: Security audit	33
6.1.2	. Class FCS: Cryptographic support	38
6.1.3	. Class FDP: User data protection	39
6.1.4	. Class FIA: Identification and authentication	44
6.1.5	, 3	
6.1.6		
6.1.7	1 ,	
6.2.	Security Assurance Requirements	
6.3.	Security Requirement Rationale	
6.3.1	, 1	
6.3.2	, ,	
6.3.3	. Security Assurance Requirements Rationale	66
7. TO	E SUMMARY SPECIFICATION	67
7.1.	Security Functions	67
7.1.1		
	. Hard Disk Data Overwrite (TSF_IOW)	68
7.1.2		
7.1.2 7.1.3	. Hard Disk Data Encryption (TSF_CIPHER)	68 69
	. Hard Disk Data Encryption (TSF_CIPHER) User Authentication (TSF_USER_AUTH)	68 69
7.1.3	<ul><li>Hard Disk Data Encryption (TSF_CIPHER)</li><li>User Authentication (TSF_USER_AUTH)</li><li>System Administrator's Security Management (TSF_FMT)</li></ul>	68 69 74
7.1.3 7.1.4	<ul> <li>Hard Disk Data Encryption (TSF_CIPHER)</li> <li>User Authentication (TSF_USER_AUTH)</li> <li>System Administrator's Security Management (TSF_FMT)</li> <li>Customer Engineer Operation Restriction (TSF_CE_LIMIT)</li> <li>Security Audit Log (TSF_FAU)</li> </ul>	68 74 76
7.1.3 7.1.4 7.1.5	<ul> <li>Hard Disk Data Encryption (TSF_CIPHER)</li> <li>User Authentication (TSF_USER_AUTH)</li> <li>System Administrator's Security Management (TSF_FMT)</li> <li>Customer Engineer Operation Restriction (TSF_CE_LIMIT)</li> <li>Security Audit Log (TSF_FAU)</li> </ul>	68 74 76
7.1.3 7.1.4 7.1.5 7.1.6	<ul> <li>Hard Disk Data Encryption (TSF_CIPHER)</li></ul>	68 74 76 77
7.1.3 7.1.4 7.1.5 7.1.6 7.1.7	<ul> <li>Hard Disk Data Encryption (TSF_CIPHER).</li> <li>User Authentication (TSF_USER_AUTH).</li> <li>System Administrator's Security Management (TSF_FMT).</li> <li>Customer Engineer Operation Restriction (TSF_CE_LIMIT).</li> <li>Security Audit Log (TSF_FAU).</li> <li>Internal Network Data Protection (TSF_NET_PROT).</li> </ul>	68 74 76 77 79
7.1.3 7.1.4 7.1.5 7.1.6 7.1.7 7.1.8 8. AC	<ul> <li>Hard Disk Data Encryption (TSF_CIPHER)</li> <li>User Authentication (TSF_USER_AUTH)</li> <li>System Administrator's Security Management (TSF_FMT)</li> <li>Customer Engineer Operation Restriction (TSF_CE_LIMIT)</li> <li>Security Audit Log (TSF_FAU)</li> <li>Internal Network Data Protection (TSF_NET_PROT)</li> <li>Fax Flow Security (TSF_FAX_FLOW)</li> </ul> RONYMS AND TERMINOLOGY Acronyms	6874767982
7.1.3 7.1.4 7.1.5 7.1.6 7.1.7 7.1.8 8. AC	<ul> <li>Hard Disk Data Encryption (TSF_CIPHER)</li> <li>User Authentication (TSF_USER_AUTH)</li> <li>System Administrator's Security Management (TSF_FMT)</li> <li>Customer Engineer Operation Restriction (TSF_CE_LIMIT)</li> <li>Security Audit Log (TSF_FAU)</li> <li>Internal Network Data Protection (TSF_NET_PROT)</li> <li>Fax Flow Security (TSF_FAX_FLOW)</li> </ul> RONYMS AND TERMINOLOGY	6874767982

# - List of Figures and Tables -

Figure 1: Intended Operational Environment	5
Figure 2: MFD Units and TOE Logical Scope	8
Figure 3: Authentication Flow for Private Print and Mailbox	11
Figure 4: MFD Units and TOE Physical Scope	15
Figure 5: Assets under and not under Protection	19
Table 1: Function Types and Functions provided by the TOE	2
Table 2: User Role Assumptions	7
Table 3: TOE Basic Functions	8
Table 4: Categories of TOE Setting Data	19
Table 5: Threats Addressed by the TOE	20
Table 6: Organizational Security Policy	21
Table 7: Assumptions	21
Table 8: Security Objectives for the TOE	22
Table 9: Security Objectives for the Environment	23
Table 10: Correspondences between Security Objectives and Assumptions / Thre	eats /
Organizational Security Policies	23
Table 11: Security Objectives Rationale for Security Problem	24
Table 12: Auditable Events of TOE and Individually Defined Auditable Events	33
Table 13: Operations between Subjects and Objects Covered by MFD Access Cont	rol SFP
	39
Table 14: Rules for Access Control	40
Table 15: Rules for Explicit Access Authorization	41
Table 16: Subjects, Information, and Operations to cause the information flow	42
Table 17: List of Security Functions	49
Table 18: Security Attributes and Authorized Roles	50
Table 19 Initialization property	51
Table 20: Operation of TSF Data	52
Table 21: Security Management Functions Provided by TSF	53
Table 22: EAL3 Assurance Requirements	57
Table 23: Correspondences between Security Functional Requirements and Secu	ırity
Objectives	58
Table 24: Security Objectives to SFR Rationale	59
Table 25: Dependencies of Functional Security Requirements	63
Table 26: Correspondences between Security Functional Requirements and TOE S	ecurity
Functions	67
Table 27: Management of security attributes	71
Table 28: Access Control	72
Table 29: Details of Security Audit Log Data	77

# ST INTRODUCTION

This chapter describes Security Target (ST) Reference, TOE Reference, TOE Overview, and TOE Description.

#### 1.1. ST Reference

This section provides information needed to identify this ST.

ST Title:	Fuji Xerox ApeosPort-IV C4430 DocuCentre-IV C4430 Series Controller
	Software for Asia Pacific Security Target
ST Version:	V 1.0.9
Publication Date:	April 27, 2011
Author:	Fuji Xerox Co., Ltd.

## 1.2. TOE Reference

This section provides information needed to identify this TOE.

The TOE resides within the ApeosPort-IV C4430 and DocuCentre-IV C4430.

The TOE is identified by the following TOE name and ROM version:

TOE	Fuji Xerox ApeosPort-IV C4430 DocuCentre-IV C4430 Series Controller
Identification:	Software for Asia Pacific
Version:	Controller ROM Ver. 1.101.2
Manufacturer:	Fuji Xerox Co., Ltd.

## 1.3. TOE Overview

## 1.3.1. TOE Type and Major Security Features

## 1.3.1.1. TOE Type

This TOE, categorized as an IT product, is the controller software for MFD and has copy, print, and scan functions.

The TOE is provided as the firmware product which controls the whole MFD and protects the following against threats: the document data stored on the internal HDD, the used document data, the security audit log data, the document data exists on the internal network between TOE and the remote, and the TOE setting data. The TOE is stored on the controller ROM which is on the controller board.

## 1.3.1.2. Function Types

Table 1 shows the Function types and Functions provided by the TOE.

<u>Table 1: Function Types and Functions provided by the TOE</u>

Function types	Functions provided by the TOE
	- Control Panel
	- CWIS
	- Copy
	- Print
Basic Function	- Scan
	- Network Scan
	- Fax
	- Direct Fax (with local authentication only)
	- Internet Fax
	- Hard Disk Data Overwrite
	- Hard Disk Data Encryption System
	- User Authentication
Security Function	- Administrator's Security Management
Security Function	- Customer Engineer Operation Restriction
	- Security Audit Log
	- Internal Network Data Protection
	- Fax Flow Security

- To use the Hard Disk Data Overwrite function and the Hard Disk Data Encryption function, installation of the optional internal HDD is mandatory and is a requirement for the TOE configuration.
- Optional Fax card is required to use the Fax function, Direct Fax function, Internet Fax function, and Fax Flow Security function.
- To use print, scan, and Direct Fax functions, the following items shall be installed to the external client for general user and that for system administrator: printer driver, scan driver, Network Scan Utility, and fax driver.
- There are two types of user authentication, local authentication and remote authentication, and the TOE behaves with either one of the authentication types depending on the setting.
   In this ST, the difference of the TOE behavior is described if the TOE behaves differently depending on the type of authentication being used. Unless specified, the behavior of the TOE is the same for both authentication types.

There are two types of remote authentication, LDAP authentication and Kerberos authentication. To set SA (system administrator privilege) as user role assumption in Kerberos authentication, LDAP server is also necessary.

Note) DocuCentre-IV does not have remote authentication function and S/MIME function. Each function of remote authentication, S/MIME, E-mail, and Internet Fax that are written in the following sections is subject to evaluation of ApeosPort-IV only.

## 1.3.1.3. Usage and Major Security Features of TOE

The TOE is mainly used to perform the following functions:

- Copy function and Control Panel function are to read the original data from IIT and print it out
  from IOT according to the general user's instruction from the control panel. When more than
  one copy of an original data is ordered, the data read from IIT is first stored into the MFD
  internal HDD. Then, the stored data is read out from the HDD as needed so that the required
  number of copies can be made.
- Print function is to decompose and print out the print data transmitted by a general user client.
- CWIS (CentreWare Internet Service) is to retrieve the document data scanned by MFD from Mailbox.
  - It also enables a system administrator to refer to and rewrite TOE setting data via Web browser.
- Scan function and Control Panel function are to read the original data from IIT and store it into Mailbox within the MFD internal HDD, according to the general user's instruction from the control panel.
  - The stored document data can be retrieved via standard Web browser by using CWIS or Network Scan Utility (with local authentication only).
- Network Scan function and Control Panel function are to read the original data from IIT and transmit the document data to FTP server, SMB server, or Mail server, according to the information set in the MFD. This function is operated according to the general user's instruction from the control panel.
- Fax function and Control Panel function are to send and receive fax data. According to the
  general user's instruction from the control panel to send a fax, the original data is read from IIT
  and then sent to the destination via public telephone line. The document data is received from
  the sender's machine via public telephone line and then printed out from the recipient's IOT or
  stored in Mailbox..
- The Internet Fax function and Control Panel function are to send and receive fax data via the Internet, not public telephone line.
- The Direct Fax function and Control Panel function are to send data from a user client to the destination via public telephone line. The data is first sent to MFD as a print job and then to the destination without being printed out (with local authentication only).

The TOE provides the following security features:

- (1) Hard Disk Data Overwrite
  - To completely delete the used document data in the internal HDD, the data is overwritten with new data after any job of copy, print, scan, etc. is completed.
- (2) Hard Disk Data Encryption
  - The document data and the security audit log data are encrypted before being stored into the internal HDD when using any function of copy, print, scan, etc. or configuring various security function settings.
- (3) User Authentication
  - Access to the TOE functions is restricted to the authorized user and this function identifies and

authenticates users. A user needs to enter his/her ID and password from the fax driver, Network Scan Utility, ApeosWare Device Setup or CWIS of the general user client, or MFD control panel.

(4) System Administrator's Security Management

This function allows only the system administrator identified and authorized from the control panel or system administrator client to refer to and change the TOE security function settings.

(5) Customer Engineer Operation Restriction

A system administrator can prohibit CE from referring to / changing the TOE security function settings.

(6) Security Audit Log

The important events of TOE such as device failure, configuration change, and user operation are traced and recorded based on when and who used what function.

(7) Internal Network Data Protection

This function protects the communication data on the internal network such as document data, security audit log data, and TOE setting data. (The following general encryption communication- protocols are supported: SSL/TLS, IPSec, SNMP v3, and S/MIME.)

(8) Fax Flow Security

This function prevents unauthorized access to the TOE or the internal network via Fax card from public telephone line.

## 1.3.2. Environment Assumptions

This TOE is assumed to be used as an IT product at general office and to be linked to public telephone line, user clients, and the internal network protected from threats on the external network by firewall etc.

Figure 1 shows the general environment for TOE operation.

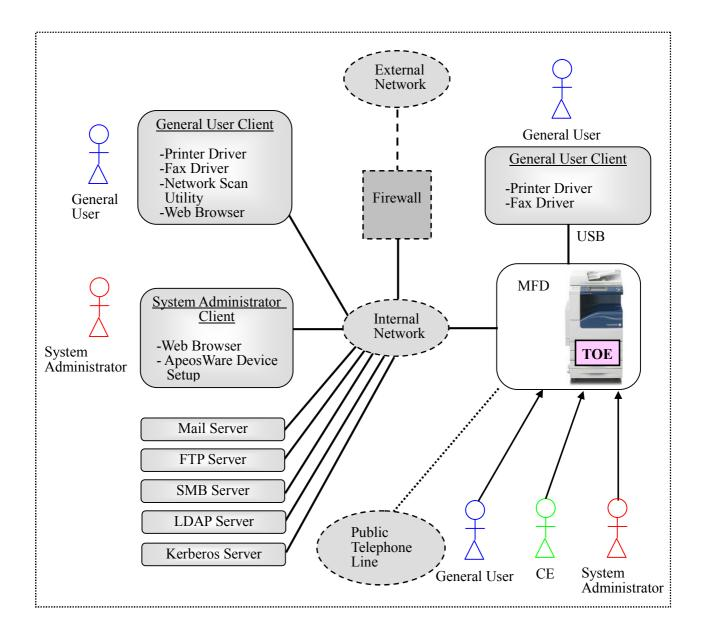


Figure 1: General Operational Environment

## 1.3.3. Required Non-TOE Hardware and Software

In the operational environment shown in Figure 1, the TOE (controller software) and the following non-TOE hardware/software exist.

#### (1) MFD:

The MFD is a user interface to provide MFD functions and the hardware for scan/print/copy functions. It includes the control panel, ADF, IIT, IOT, controller board, and Fax card (option).

#### (2) General user client:

The hardware is a general-purpose PC. When a client is linked to the MFD via the internal

network and when the printer driver, Network Scan Utility, and fax driver are installed to the client, the general user can request the MFD to print, fax, and retrieve the document data. The user can also request the MFD to retrieve the scanned document data via Web browser. Additionally, the user can change the settings which he/she registered to the MFD: Mailbox name, password, access control, and automatic deletion of document. When the client is linked to the MFD directly via USB and printer/fax driver is installed to the client, the user can request the MFD to print/fax the document data.

#### (3) System administrator client:

The hardware is a general-purpose PC. A system administrator can refer to and change TOE setting data via Web browser or ApeosWare Device Setup.

#### (4) Mail server:

The hardware/OS is a general-purpose PC or server. The MFD sends/receives document data to/from Mail server via mail protocol.

#### (5) FTP server:

The hardware/OS is a general-purpose PC or server. The MFD sends document data to FTP server via FTP.

#### (6) SMB server:

The hardware/OS is a general-purpose PC or server. The MFD sends document data to SMB server via SMB.

#### (7) LDAP server

The hardware/OS is a general-purpose PC or server. The MFD acquires identification and authentication information from LDAP server via LDAP. Also, it acquires SA information of user role assumptions.

#### (8) Kerberos server

The hardware/OS is a general-purpose PC or server. The MFD acquires identification and authentication information from Kerberos server via Kerberos.

The OS of (2) general user client and (3) system administrator client are assumed to be Windows XP, Windows Vista, and Windows 7.

# 1.4. TOE Description

This section describes user assumptions and logical/physical scope of this TOE.

# 1.4.1. User Assumptions

Table 2 specifies the roles of TOE users assumed in this ST.

<u>Table 2: User Role Assumptions</u>

User	Role Description
Administrator of the	An administrator or responsible official of the organization which
organization	owns and uses TOE.
General user	A user of TOE functions such as copy, print and fax.
System administrator (Key operator + System Administrator Privilege [SA])	A user who is authorized to manage the device using the system administrator mode. A system administrator can refer to and rewrite the TOE setting for device operation and that for security functions via TOE control panel, ApeosWare Device Setup, and Web browser.
Customer engineer (CE)	A user who can configure the TOE operational settings using the interface for CE.

# 1.4.2. Logical Scope and Boundary

The logical scope of this TOE consists of each function of the programs recorded on the controller ROM.

Figure 2 shows the logical architecture of the MFD.

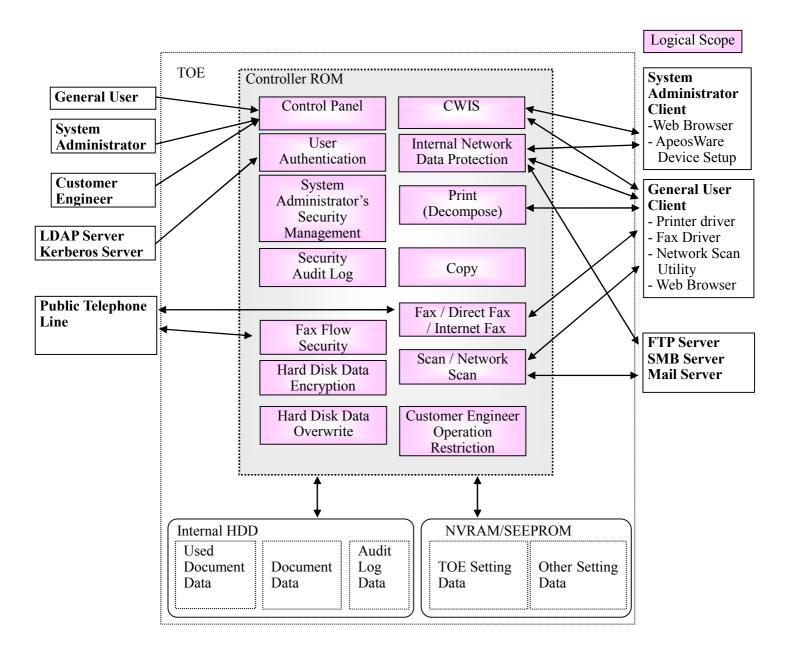


Figure 2: MFD Units and TOE Logical Scope

#### 1.4.2.1. Basic Functions

The TOE provides the functions of control panel, copy, print, scan, network scan, fax, Internet Fax, Direct Fax (with local authentication only), and CWIS to general user.

**Table 3: TOE Basic Functions** 

Function	Description
Control Panel	Control panel function is a user interface function for general user, CE, and
Function	system administrator to operate MFD functions.
Copy Function	Copy function is to read the original data from IIT and print it out from IOT

	,
	according to the general user's instruction from the control panel
	When more than one copy of an original is ordered, the data read from IIT is
	first stored into the MFD internal HDD. Then, the stored data is read out
	from the HDD as needed so that the required number of copies can be made.
Print Function	Print function is to print out the data according to the instruction from a
	general user client. The print data created via printer driver is sent to the
	MFD to be analyzed, decomposed, and printed out from IOT.
	The print function is of two types: the normal print in which the data is
	printed out from IOT directly after decomposed and the Store Print in which
	the bitmap data is temporarily stored in the internal HDD and then printed
	out from IOT according to the general user's instruction from the control
	panel.
Scan Function,	Scan function is to read the original data from IIT and then store it into the
Network Scan	internal HDD according to the general user's instruction from the control
Function	panel.
	A general user can retrieve the stored document data from a general user
	client via CWIS or Network Scan Utility (with local authentication only).
	Network scan function is to read the original data from IIT and automatically
	transmit it to a general user client, FTP server, Mail server, or SMB server
	according to the information set in the MFD. A general user can request this
	function from the control panel.
Fax Function	Fax function is to send and receive fax data. According to the general user's
	instruction from the control panel to send a fax, the original data is read from
	IIT and sent to the destination via public telephone line. The document data
	is received from the sender's machine via public telephone line.
Direct Fax (with local	Direct Fax (with local authentication only) function is to directly fax
authentication only)	document data to the destination. According to the instruction from a general
Function,	user client to send a fax, the print data created via fax driver is sent to the
Internet Fax Function	MFD, analyzed, and decomposed. Then, the data is converted to the format
internet i un i unetion	for fax sending and sent to the destination via public telephone line.
	Internet Fax function is to send and receive fax data as in the normal Fax
	function. According to the general user's instruction from the control panel to
	send a fax, the original data is read from IIT and sent to the destination via
	the Internet. The document data is received from the sender's machine via the
CWIC Francisco	Internet and printed out from the recipient's IOT.
CWIS Function	CWIS is to retrieve, from the internal HDD, the scanned document data and
	the received fax data according to the instruction from Web browser of a
	general user client.
	CWIS also enables System Administrator's Security Management by which a
	system administrator can access and rewrite TOE setting data. For this, a
	system administrator must be authenticated by his/her ID and password

entered from Web browser of a system administrator client.

## 1.4.2.2. Security Functions

The security functions provided by the TOE are the following.

#### (1) Hard Disk Data Overwrite

To completely delete the used document data in the internal HDD, the data is overwritten with new data after each job (copy, print, scan, Network Scan, Fax, Internet Fax, or Direct Fax) is completed. Without this function, the used document data remains and only its management data is deleted.

#### (2) Hard Disk Data Encryption

Some data such as the security audit log data and the document data in Mail Box remain in the internal HDD even if the machine is powered off. To solve this problem, the document data and security audit log data are encrypted before being stored into the internal HDD when operating any function of copy, print, scan, network scan, fax, Internet Fax, and Direct Fax (with local authentication only), or configuring various security function settings.

#### (3) User Authentication

Access to the MFD functions is restricted to the authorized user. A user needs to enter his/her ID and password from MFD control panel, fax driver, Network Scan Utility, ApeosWare Device Setup, or CWIS of the user client.

Only the authenticated user can use the following functions:

- a) Functions controlled by the MFD control panel:
  - Copy, fax (send), Internet Fax (send), scan, network scan, Mailbox, and print (This print function requires user ID preset from printer driver. A user must be authenticated from the control panel for print job.)
- b) Functions controlled by Network Scan Utility (with local authentication only) of user client: Function to retrieve document data from Mailbox
- c) Functions controlled by CWIS:

Display of device condition, display of job status and its log, function to retrieve document data from Mailbox, and print function by file designation

Among the above functions which require user authentication, some particularly act as security functions. The following are the security functions which prevent the unauthorized reading of document data in the internal HDD by an attacker who is impersonating an authorized user:

- The Store Print function (Private Print function) and the Mailbox function, which require user authentication from the control panel,
- The function to retrieve document data from Mailbox (Mailbox function) which requires user authentication by using CWIS or Network Scan Utility (with local authentication only), and the

Store Print function (Private Print function) by file designation using CWIS.

User Client Network Scan Web Browser Printer driver Utility (User ID Setting) (CWIS) (w/ local authentication only) TOE Authentication Authentication Classification Private Mailbox Scanned Data, Print Print Job Received Fax Data **Authentication from Control Panel Print** 

Figure 3 shows the authentication flow of the above functions.

Figure 3: Authentication Flow for Private Print and Mailbox

#### • Store Print Function (Private Print Function)

When the MFD is set to "Save as Private Charge Print," and a user sends a print request from the printer driver in which his/her user ID is preset, the print data is decomposed into bitmap data, classified according to the user ID, and temporarily stored in the corresponding Private Print area within the internal HDD.

The user can also enable this function by entering his/her ID and password from CWIS for authentication and by sending a print request with designating the files within a user client. To refer to the stored print data, a user needs to enter his/her ID and password from the control panel. Then, the data on the waiting list corresponding to the user ID is displayed. The user can request print or deletion of the data on the list.

#### • Mailbox Function

The scanned data and received fax data can be stored into Mailbox from IIT and Public Telephone Line(Fax card) which are not shown in Figure 3.

To store the scanned data into Mailbox, a user needs to enter his/her ID and password from the control panel. Then, the document data can be scanned from IIT and stored into the internal HDD

according to the user's instruction from the control panel.

To store the received fax data into Mailbox, user authentication is not required. Among the received fax data transmitted over public telephone line, the following data are automatically classified and stored into each corresponding Mailbox: the received fax data whose corresponding Mailbox is specified by the sender, the received fax data from a particular sender (the data is classified according to the sender's telephone number), and the received fax data from an unknown sender.

To refer to, retrieve, print, or delete the stored data in the Personal Mailbox corresponding to the each registered user's ID, user authentication is required; the MFD compares the user ID and password preset in the device against those entered by a user from the control panel, CWIS, or Network Scan Utility (with local authentication only).

#### (4) System Administrator's Security Management

To grant a privilege to a specific user, this TOE allows only the authenticated system administrator to access the System Administrator mode which enables him/her to refer to and set the following security functions from the control panel:

- Refer to and set Hard Disk Data Overwrite;
- Refer to and set Hard Disk Data Encryption;
- Set the cryptographic seed key for Hard Disk Data Encryption;
- Refer to and set use the password entered from MFD control panel in user authentication;
- Set the ID and password of key operator (only a key operator is privileged);
- Refer to and set the ID of SA / general user and set the password (with local authentication only);
- Refer to and set the set of access denial due to system administrator's authentication failures;
- Refer to and set the limit of user password length (for general user and SA) (with local authentication only);
- Refer to and set the SSL/TLS communication;
- Refer to and set the IPSec communication;
- Refer to and set the S/MIME communication;
- Refer to and set the User Authentication;
- Refer to and set the Store Print;
- Refer to and set the date and time;

Additionally, this TOE allows only the system administrator, who is authenticated from the system administrator client via Web browser using CWIS, to refer to and set the following security functions via CWIS:

- Set the ID the password of key operator (only a key operator is privileged);
- Refer to and set the ID of SA / general user and set the password (with local authentication only);
- Refer to the setting of access denial due to system administrator's authentication failures;
- Refer to and set the limit of user password length (for general user and SA) (with local

authentication only);

- Refer to and set Audit Log;
- Refer to and set the SSL/TLS communication;
- Refer to and set the IPSec communication;
- Refer to and set the SNMPv3 communication;
- Refer to and set the SNMPv3 authentication password;
- Refer to and set the S/MIME communication;
- Create/upload/download an X.509 certificate;
- Refer to and set the User Authentication;

Moreover, this TOE allows only the key operator (excluding SA), who is authenticated from the system administrator client via ApeosWare Device Setup, to refer to and set the following security functions:

- Set the ID and password of key operator;
- Refer to and set the ID of SA / general user and set the password (with local authentication only);
- Refer to and set the setting to use the password entered from MFD control panel in user authentication;
- Refer to and set User Authentication;
- Refer to and set date and time:

## (5) Customer Engineer Operation Restriction

This TOE allows only the authenticated system administrator to refer to or enable/disable the Customer Engineer Operation Restriction setting from the control panel and CWIS. For this, CE cannot refer to or change the setting of each function described in (4) System Administrator's Security Management.

#### (6) Security Audit Log

The important events of TOE such as device failure, configuration change, and user operation are traced and recorded based on when and who operated what function. Only a system administrator can supervise or analyze the log data by downloading it in the form of tab-delimited text file via Web browser using CWIS. To download the log data, SSL/TLS communication needs to be enabled.

#### (7) Internal Network Data Protection

The communication data on the internal network such as document data, security audit log data, and TOE setting data are protected by the following general encryption communication-protocols:

- SSL/TLS
- IPSec
- SNMP v3
- S/MIME

## (8) Fax Flow Security

A Fax card is an option and is connected to TOE controller board via internal interface. An attacker cannot access the TOE or the internal network from public telephone line via the Fax card.

# 1.4.2.3. Settings for the Secure Operation

System administrator shall set the following to enable security functions in 1.4.2.2.

- Overwrite Hard Disk
  - Set to [Enabled].
- Data Encryption
  - Set to [Enabled].
- Passcode Entry from Control Panel
  - Set to [Enabled].
- Maximum Login Attempts
  - Default [5] Times.
- SSL/TLS
  - Set to [Enabled]
- IPSec
  - Set to [Enabled]
- S/MIME
  - Set to [Enabled]
- Authentication
  - Set to [Login to Local Accounts] or [Remote Account]
- Store Print
  - Set to [Save As Private Charge Print]
- Audit Log
  - Set to [Enabled]
- SNMPv3
  - Set to [Enabled]
- Service Rep. Restricted Operation
  - Set to [Enabled]

## 1.4.3. Physical Scope and Boundary

The physical scope of this TOE is the controller board. Figure 4 shows configuration of each unit and TOE physical scope.

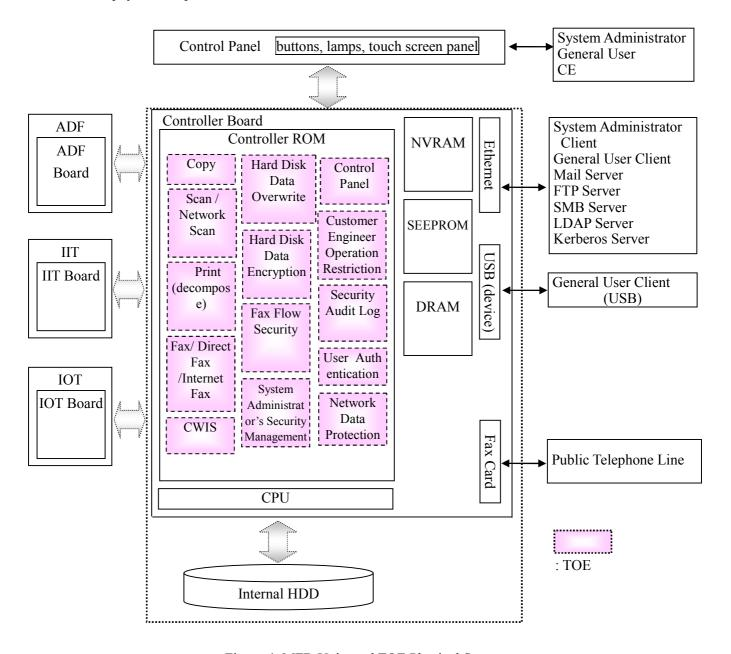


Figure 4: MFD Units and TOE Physical Scope

The MFD consists of the PWB units of controller board and control panel, IIT, and IOT, ADF. The controller board is connected to the control panel via the internal interfaces which transmit control data, to the IIT board and IOT board via the internal interfaces which transmit document data and control data, and to the Fax card via USB interface.

The controller board is a PWB which controls MFD functions of copy, print, scan, and fax. The board has a network interface (Ethernet), local interfaces (USB) and fax interface(Fax card) and is connected

to the IIT board and IOT board.

The control panel is a panel on which buttons, lamps, and a touch screen panel are mounted to enable MFD functions of copy, scan, and fax.

The IIT (Image Input Terminal) is a device to scan an original and send its data to the controller board for copy, print, scan, and fax functions.

The IOT (Image Output Terminal) is a device to output image data which was sent from the controller board.

The ADF(Auto Document Feeder) is a device to transfer original documents to IIT.

#### 1.4.4. Guidance

The following are the guidance documents for this TOE.

- ApeosPort-IV C4430 DocuCentre-IV C4430 Administrator Guide
- ApeosPort-IV C4430 DocuCentre-IV C4430 User Guide
- ApeosPort-IV C4430 DocuCentre-IV C4430 Security Function Supplementary Guide

# 2. CONFORMANCE CLAIMS

# 2.1. CC Conformance Claims

This ST and TOE conform to the following evaluation standards for information security (CC):

Common Criteria for Information Technology Security Evaluation

Part 1: Introduction and general model, Version 3.1 Revision 3 Japanese Version 1.0

Part 2: Security functional components, Version 3.1 Revision 3 Japanese Version 1.0

Part 3: Security assurance components, Version 3.1 Revision 3 Japanese Version 1.0

The security functional requirements of this ST conform to CC Part 2.

The security assurance requirements of this ST conform to CC Part 3.

# 2.2. PP Claims, Package Claims

#### 2.2.1. PP Claims

There is no applicable Protection Profile.

## 2.2.2. Package Claims

This ST conforms to EAL3.

#### 2.2.3. Conformance Rationale

There is no applicable PP rationale since this ST does not conform to PP.

# SECURITY PROBLEM DEFINITION

This chapter describes the threats, organizational security policies, and the assumptions for the use of this TOE.

#### 3.1. Threats

## 3.1.1. Assets Protected by TOE

This TOE protects the following assets (Figure 5):

(1) Right to use MFD functions

The general user's right to use each function of TOE is assumed as an asset to be protected.

(2) Document data stored for job processing

When a general user uses MFD functions of copy, print, fax, and scan, the document data is temporarily stored in the internal HDD for image processing, transmission, and Store Print. The user can retrieve the stored document data in the MFD from a general user client by CWIS function and Network Scan Utility (with local authentication only). The stored data includes general user's confidential information and is assumed as an asset to be protected.

#### (3) Used document data

When a general user uses MFD functions of copy, print, fax, and scan, the document data is temporarily stored in the internal HDD for image processing, transmission, and Store Print. When the jobs are completed or canceled, only the management information is deleted but the data itself remains. The residual data includes general user's confidential information and is assumed as an asset to be protected.

#### (4) Security audit log data

In the function of Security Audit Log, the important events such as device failure, configuration change and user operation are recorded based on when and who operated what function. For preventive maintenance and response to the events and detection of unauthorized access, only a system administrator can retrieve the log data stored in MFD by CWIS function. The log data is assumed as an asset to be protected.

#### (5) TOE setting data

A system administrator can set TOE security functions from the MFD control panel or system administrator client by the function of System Administrator's Security Management. The setting data stored in the TOE (see Table 4) can be a threat to other assets if used without authorization and is assumed as an asset to be protected.

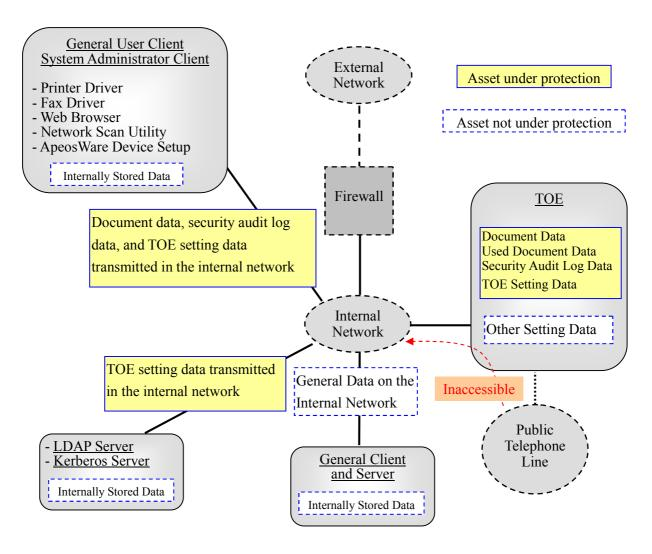


Figure 5: Assets under and not under Protection

Note) The data stored in a general client and server within the internal network and the general data on the internal network are not assumed as assets to be protected. This is because TOE functions prevent the access to the internal network from public telephone line and it cannot be a threat.

Table 4 categorizes the TOE setting data recorded on NVRAM and SEEPROM of the controller board.

Table 4: Categories of TOE Setting Data

Categories of TOE Setting Data (Note)	
Data on Hard Disk Data Overwrite	
Data on Hard Disk Data Encryption	
Data on use of password entered from MFD control panel in user authentication	
Data on minimum password length of user password	
Data on ID and password of system administrator	
Data on access denial due to authentication failures of system administrator	

Categories of TOE Setting Data (Note)	
Data on Customer Engineer Operation Restriction	
Data on Internal Network Data Protection	
Data on Security Audit Log	
Data on Mailbox	
Data on User Authentication	
Data on Store print	
Data on date and time	

Note: The setting data other than TOE setting data are also stored on NVRAM and SEEPROM. Those setting data, however, are not assumed as assets to be protected because they do not engage in TOE security functions.

## 3.1.2. Threats

Table 5 identifies the threats addressed by the TOE. An attacker is considered to have public knowledge of how the TOE operates and low-level attack capability.

Table 5: Threats Addressed by the TOE

Threat (Identifier)	Description
	An attacker may remove the internal HDD and connect it to commercial
T.RECOVER	tools so that he/she can read out and leak the document data, used
	document data, security audit log data from the HDD without
	authorization.
	An attacker may access, read, or alter, from control panel or system
T.CONFDATA	administrator client, the TOE setting data which only a system
	administrator is allowed to access.
TDATA SEC	An attacker may read document data and security audit log data from
T.DATA_SEC	control panel or Web browser without authorization.
T.COMM. TAD	An attacker may intercept or alter document data, security audit log
T.COMM_TAP	data, and TOE setting data on the internal network.
T CONCLIME	An attacker may access TOE and use TOE functions without
T.CONSUME	authorization.

# 3.2. Organizational Security Policies

Table 6 below describes the organizational security policy the TOE must comply with.

Table 6: Organizational Security Policy

Organizational Policy (Identifier)	Description
P.FAX_OPT	At the behest of the Australian agency, it must be ensured that the internal network cannot be accessed via public telephone line.

# 3.3. Assumptions

Table 7 shows the assumptions for the operation and use of this TOE.

Table 7: Assumptions

Assumption (Identifier)	Description	
Personnel Confidence		
A.ADMIN	A system administrator shall have the necessary knowledge of TOE security functions to perform the given role of managing the TOE and shall not operate the TOE with malicious intent.	
Protection Mode		
A.SECMODE	A system administrator shall configure and set the TOE properly according to the security policy of organization and the product guidance document to manage the TOE and its external environment.	

# 4. SECURITY OBJECTIVES

This chapter describes the security objectives for the TOE and for the environment and the rationale.

# 4.1. Security Objectives for the TOE

Table 8 defines the security objectives to be accomplished by the TOE.

Table 8: Security Objectives for the TOE

Security Objectives(Identifier)	Description
O.AUDITS	The TOE must provide Security Audit Log and its log data which are necessary to monitor unauthorized access.
O.CIPHER	The TOE must encrypt the document data, used document data, and security audit log data to be stored into the HDD so that they cannot be analyzed even if retrieved.
O.COMM_SEC	The TOE must provide encryption communication function to protect the document data, security audit log data, and TOE setting data on the internal network between TOE and the remote from interception and alteration.
O.FAX_SEC	The TOE must prevent the unauthorized access to the internal network via Fax modem from public telephone line.
O.MANAGE	The TOE must inhibit a general user from accessing TOE setting data. The TOE allows only the authenticated system administrator to access the system administrator mode which enables him/her to configure the security functions.
O.RESIDUAL	The TOE must provide overwrite function to prevent the used document data in the internal HDD from being reproduced or recovered.
O.USER	The TOE must provide the function to identify TOE user and allow only the legitimate user to retrieve, and delete the document data and to change the password.
O.RESTRICT	The TOE must inhibit an unauthorized user from using the TOE.

# 4.2. Security Objectives for the Environment

Table 9 defines the security objectives for the TOE environment.

Table 9: Security Objectives for the Environment

Security Objectives(Identifier)	Description	
OE.ADMIN	A system administrator who is assigned by an organization administrator as an appropriate and reliable person for this TOE management, and who receives necessary training to manage the TOE and performs the TOE management according to the guidance.	
OE.SEC	A system administrator shall configure and set the TOE properly according to the security policy of organization and the product guidance document to manage the TOE and its external environment.  Also, a system administrator shall manage the external IT environment according to the security policy of organization and the product guidance document.	

# 4.3. Security Objectives Rationale

The security objectives are established to correspond to the assumptions specified in Security Problem Definition, to counter the threats, or to realize the organizational security policies. Table 10 shows assumptions / threats / organizational security policies and the corresponding security objectives. Moreover, Table 11 shows that each defined security problem is covered by the security objectives.

<u>Table 10: Assumptions / Threats / Organizational Security policies and the Corresponding Security Objectives</u>

Security Problems								
Security Objectives	A.ADMIN	A.SECMODE	T.RECOVER	T.CONFDATA	T.COMM_TAP	T.DATA_SEC	T.CONSUME	P.FAX_OPT
O.AUDITS				✓		✓		
O.CIPHER			✓					
O.COMM_SEC					✓			
O.FAX_SEC								✓
O.MANAGE				✓		✓		
O.RESIDUAL			✓					
O.USER				✓		✓		

Security Problems								
Security Objectives	A.ADMIN	A.SECMODE	T.RECOVER	T.CONFDATA	T.COMM_TAP	T.DATA_SEC	T.CONSUME	P.FAX_OPT
O.RESTRICT							✓	
OE.ADMIN	<b>✓</b>							
OE.SEC		✓	✓	✓	✓	✓		

Table 11: Security Objectives Rationale for Security Problem

Security Problem	Security Objectives Rationale
	By satisfying the following objective, A.ADMIN can be realized:
	By OE.ADMIN, a system administrator is assigned by an organization
A.ADMIN	administrator as an appropriate and reliable person for this TOE
	management, and receives necessary training to manage the TOE and
	performs the TOE management according to the guidance.
	By satisfying the following objectives, A.SECMODE can be realized:
	By OE.SEC, a system administrator shall configure and set the TOE
	properly according to the security policy of organization and the
A.SECMODE	product guidance document to manage the TOE and its external
A.SECWODE	environment.
	Also, a system administrator shall manage the external IT environment
	according to the security policy of organization and the product
	guidance document.
	By satisfying the following objective, T.RECOVER can be countered:
	By OE.SEC, it is necessary to enable the TOE security functions (i.e.
	Hard Disk Data Overwrite and Hard Disk Data Encryption) and disable
	the reading-out of the document data and security audit log data in the
	internal HDD as well as the recovery of the used document data. To be
	specific, this threat can be countered by the following security
T.RECOVER	objectives: O.CIPHER and O.RESIDUAL.
1.RECOVER	By O.CIPHER, the document data and security audit log data in the
	internal HDD are encrypted to disable the reference and reading-out of
	the document data, used document data, and security audit log data.
	By O.RESIDUAL, the used document data is overwritten and deleted
	to disable the recovery and reproduction of the used document data
	stored in the internal HDD.

Security Problem	Security Objectives Rationale
	By satisfying the following objective, T.CONFDATA can be
	countered:
	By OE.SEC, it is necessary to enable the security functions (i.e. User
	Authentication with Password, System Administrator Password,
	Access Denial due to System Administrator's Authentication Failures,
	Customer Engineer Operation Restriction, and Audit Log) and permits
	only the authenticated system administrator to change the TOE setting
	data. Also, it is necessary to manage the external IT environment
	according to the security policy of organization and the product
T.CONFDATA	guidance document.
	To be specific, this threat can be countered by the following security
	objectives, O.MANAGE, O.USER, and O.AUDITS:
	By O.MANAGE, only the authenticated system administrator is
	allowed to enable/disable the TOE security functions and to refer to /
	update the TOE setting data.
	By O.USER, only the legitimate user is allowed to change the
	password.
	By O.AUDITS, the audit log function necessary to monitor
	unauthorized access and the security audit log data are provided.
T.CONSUME	By satisfying the following objective, T.CONSUME can be countered.
1.CONSONE	By O.RESTRICT, the access to the TOE can be controlled.
	By satisfying the following objectives, T.COMM_TAP can be
	countered.
	By OE.SEC, the document data, security audit log data, and TOE
	setting data on the internal network can be protected from interception.
T.COMM TAP	By O.COMM_SEC, the client/server authentication function of
_	encryption communication protocol allows only the legitimate user to
	send/receive the communication data. Encrypting communication data
	with encryption function also disables the interception and alteration of
	the internal network data (incl. document data, security audit log data,
	and TOE setting data).
	By satisfying the following objectives, T.DATA_SEC can be countered.
T.DATA_SEC	By OE.SEC, it is necessary to enable the following passwords, user
	authentication function, and security audit log function: User Password,
	System Administrator Password, Local Authentication, Security Audit
	Log. Then, only the authenticated user is allowed to access the security
	audit log data and document data. Also, it is necessary to manage the
	external IT environment according to the security policy of
	organization and the product guidance document.
	By O.USER, only the authenticated user is allowed to read out the

Security Problem	Security Objectives Rationale		
	document data and security audit log data stored in the internal HDD.		
	By O.MANAGE, only the authenticated system administrator is		
	allowed to configure the TOE security functions.		
	By O.AUDITS, the audit log function necessary to monitor		
	unauthorized access and the security audit log data are provided.		
	By satisfying the following objectives, P.FAX_OPT can be observed.		
	By O.FAX_SEC, the access to the internal network via public		
P.FAX_OPT	telephone line is disabled. This realizes P.FAX_OPT.		
	Since the data received from public telephone line is not sent to the		
	internal network, the internal network cannot be accessed.		

# 5. EXTENDED COMPONENTS DEFINITION

# 5.1. Extended Components

This ST conforms to CC Part 2 and CC Part 3, and there are no extended components which shall be defined.

# 6. SECURITY REQUIREMENTS

This chapter describes the security functional requirements, security assurance requirements, and security requirement rational.

The terms and phrases used in this chapter are defined below.

# - Subject

Term/phrase	Definition
Key Operator Process	Operation upon using Mailbox and Store Print when
	the user authentication of key operator succeeded.
SA Process	Operation upon using Mailbox and Store Print when
	the user authentication of SA succeeded.
General User Process	Operation upon using Mailbox and Store Print when
	the user authentication of general user succeeded.
Receiving information from	To receive the document data from the sender's
public telephone line	machine via public telephone line, as receiving fax
	data.
Sending information to public	To send the document data to the destination via public
telephone line	telephone line according to the general user's
	instruction from the control panel or client PC, as
	sending fax data.
Sending information to the	To send the Network Scan data or the data received by
internal network-	Internet Fax to the destination, a client PC, within the
	internal network.
Receiving information from the	To receive the print data or the Direct Fax (with local
internal network.	authentication only) /Internet Fax data from the sender,
	a client PC, within the internal network.

## - Object

Term/phrase	Definition
Mailbox	A logical box created in the MFD internal HDD.
	Mailbox can store the scanned document data or the
	document data received via Fax, categorizing by users
	and senders. Mailbox is categorized into Personal
	Mailbox and Shared Mailbox.
Personal Mailbox	The Mailbox privately used by a general user. Each
	user can create his/her own Personal Mailbox.
Shared Mailbox	The Mailbox shared by any general user. Key operator
	can create the Shared Mailbox.
Store Print	A print function in which bitmap data (decomposed
	print data) is temporarily stored in the MFD internal

	HDD and then printed out according to the
	authenticated general user's instruction from the
	control panel.
Used document data stored in the	The remaining data in the MFD internal HDD even
internal HDD	after deletion. The document data is first stored into the
	internal HDD, used, and then only its file is deleted.
Document data	Document data means all the image data transmitted
	across the MFD when any of copy, print, scan or fax
	functions is operated by a general user.
Security Audit Log	The chronologically recorded data of important events
	of TOE. The events such as device failure,
	configuration change, and user operation are recorded
	based on when and who caused what event and its
	result.

# - Operation

Term/phrase	Definition
Delivery	MFD receives the data from public telephone line for
	fax function.
Modify of behavior	To change the settings of the following information:
	User Authentication(Local, Remote)
	Store Print(Save or Deletion of login failure job))
	Internal Network Data Protection(Certificate and
	encryption type)
	Hard Disk Data Overwrite(number of overwrite, data
	of overwrite)
Modify	Changes of TSF data and security attributes.

## - Data

Term/phrase	Definition
Data on public telephone line	The data which flows on public telephone line for fax
Fax data	communication.

# - Security attributes

Term/phrase	Definition
General User role	Indicates the authority required for general user to use
	TOE.
SA role	Indicates the authority required for SA to use TOE.
Key Operator role	Indicates the authority required for key operator to use
	TOE.
General User identifier	User ID and password used to authenticate and identify

	general user.
SA identifier	User ID and password used to authenticate and identify
	SA.
Key Operator identifier	User ID and password used to authenticate and identify
	key operator.
Owner identifier of Mailbox	Data on each Mailbox, incl. permitted user, box name,
(Personal, Shared)	password, conditions for deleting documents, etc.
Owner identifier of Store Print	Data on Private Print, incl. user ID, password,
	measures to be taken at authentication failure, etc.

# - Entity outside TOE

Term/phrase	Definition
System Administrator	This term covers both key operator and SA.
Key Operator	An authorized user who manages MFD maintenance
	and makes TOE security function settings.
System Administrator Privilege	The user(s) who manage MFD maintenance and
(SA)	configure TOE security functions. SA can be
	created/registered by key operator or the other SA who
	is already registered.
General User	Any person who uses copy, scan, fax, and print
	functions of MFD.

# - Other terminology

Term/phrase	Definition
The Fuji Xerox's standard	The Fuji Xerox's standard algorithm to generate a
method, FXOSENC	cryptographic key. This is used when MFD is booted.
AES	The FIPS-standard encryption algorithm used for
	encryption/decryption of Hard Disk data.
Access denial due to	When the number of unsuccessful authentication
authentication failure of system	attempts of system administrator ID has exceeded the
administrator ID	specified number of times, the control panel does not
	accept any operation except power-on and power-off,
	and the web browser does not accept authentication
	operation until the MFD main unit is powered off/on.
Data on use of password entered	The data on whether to enable/disable the use of
from MFD control panel in user	password to be entered from MFD control panel in user
authentication	authentication. Included in the TOE setting data.
Data on ID of key operator	ID data for key operator authentication. Included in the
	TOE setting data.
Data on password of key operator	Password data for key operator authentication.
	Included in the TOE setting data.

Data on ID of SA	ID data for SA authentication. Included in the TOE setting data.
Data on password of SA	Password data for SA authentication. Included in the
	TOE setting data.
Data on ID of General User	ID data for general user authentication. Included in the
	TOE setting data.
Data on password of General User	Password data for general user authentication. Included
	in the TOE setting data.
Data on access denial due to	The data on whether to enable/disable access denial
authentication failures of system	due to authentication failure of system administrator
administrator	ID. It also incorporates the data on the allowable
	number of the failures before access denial. Included in
	the TOE setting data.
Data on Security Audit Log	The data on whether to enable/disable the function to
	trace/ record the important events of TOE such as
	device failure, configuration change, and user
	operation, based on when and who operated what
	function.
Data on User Authentication	The data on whether to enable/disable the
	authentication function using the data on user
	authentication when copy, scan, fax, and print
	functions of MFD are used It also incorporates the
	data on the setting.
Data on Store Print	The setting data on whether to store the received print
	data to Private Print area or print it out. Included in the
	TOE setting data.
Data on Internal Network Data	The data on whether to enable/disable the general
Protection	encryption communication protocols to protect the
	communication data on the internal network such as
	document data, security audit log data, and TOE setting
	data. It also incorporates the data on the setting.
Data on Customer Engineer	The data on whether to enable/disable Customer
Operation Restriction-	Engineer Operation Restriction. Included in the TOE
	setting data.
Data on Hard Disk Data	The data on whether to enable/disable the functions
Encryption	related to Hard Disk Data Encryption. It also
	incorporates the data on the encryption seed key.
	Included in the TOE setting data.
t	·

Data on Hard Disk Data	The data on whether to enable/disable the functions
Overwrite	related to Hard Disk Data Overwrite. It also
	incorporates the data on the number of pass (overwrite
	procedure). Included in the TOE setting data.
Data on date and time	The horologe information to manage log. Included in
	the TOE setting data.
Public telephone line	The line/network on which the data flows for fax
	communication.
System Administrator mode	An operation mode that enables a system administrator
	to refer to and rewrite TOE setting for device operation
	and that for security functions according to the
	operational environment. This mode is distinguished
	from the operation mode that enables a general user to
	use the MFD functions.
Certificate	Defined in the X.509 which is recommended by ITU-T.
	The data for user authentication (name, identification
	name, organization where he/she belongs to, etc.),
	public key, expiry date, serial number, signature, etc.
Printer driver	Software to convert the data on a general user client
	into print data written in page description language
	(PDL), a readable format for MFD. Used on the user
	client.
Fax Driver	Software for Direct Fax (with local authentication
	only) function, which enables a general user to fax data
	to the destination directly from a general user client
	through MFD. The user can send the fax data just as
	printing.
Network Scan Utility (with local	Software for a general user client to retrieve the
authentication only)	document data stored in Mailbox of MFD.

# 6.1. Security Functional Requirements

Security functional requirements which the TOE offers are described below. The security functional requirements are based on the class and component which are specified by the [CC part 2].

6.1.1. Class FAU: Security audit

FAU\_GEN.1 Audit data generation Hierarchical to: No other components.

Dependencies: FPT\_STM.1 Reliable time stamps

FAU\_GEN.1.1 The TSF shall be able to generate an audit record of the following auditable events:

a) Start-up and shutdown of the audit functions;

b) All auditable events for the [selection, choose one of: minimum, basic, detailed, not specified] level of audit; and

c) [assignment: other specifically defined auditable events].

[selection, choose one of: minimum, basic, detailed, not specified]

- not specified

[assignment: other specifically defined auditable events]

- the actions to be audited (defined by CC) and the corresponding auditable events (events to be recorded as execution log) of TOE. Showing Table 12

Table 12: Auditable Events of TOE and Individually Defined Auditable Events

Functional	Actions to be audited (defined by CC)	Auditable events of
Requirements		TOE
FAU_GEN.1	None	-
FAU_SAR.1	a) Basic: Reading of information from the audit	Basic: Successful
	records.	download of audit log
		data.
FAU_SAR.2	a) Basic: Unsuccessful attempts to read information	Basic: Unsuccessful
	from the audit records.	download of audit log
		data.
FAU_STG.1	None	-
FAU_STG.4	a) Basic: Actions taken due to the audit storage	None
	failure.	
FCS_CKM.1	a) Minimal: Success and failure of the activity.	None
	b) Basic: The object attribute(s), and object value(s)	
	excluding any sensitive information (e.g. secret or	

	private keys).	
FCS_COP.1	<ul><li>a) Minimal: Success and failure, and the type of cryptographic operation.</li><li>b) Basic: Any applicable cryptographic mode(s) of operation, subject attributes and object attributes.</li></ul>	None
FDP_ACC.1	None	-
FDP_ACF.1	<ul> <li>a) Minimal: Successful requests to perform an operation on an object covered by the SFP.</li> <li>b) Basic: All requests to perform an operation on an object covered by the SFP.</li> <li>c) Detailed: The specific security attributes used in making an access check.</li> </ul>	Basic: Creation/deletion of Mailbox. User name, job information, and success/failure regarding access to Mailbox and execution of Store Print.
FDP_IFC.1	None	-
FDP_IFF.1	<ul> <li>a) Minimal: Decisions to permit requested information flows.</li> <li>b) Basic: All decisions on requests for information flow.</li> <li>c) Detailed: The specific security attributes used in making an information flow enforcement decision.</li> <li>d) Detailed: Some specific subsets of the information that has flowed based upon policy goals (e.g. auditing of downgraded material).</li> </ul>	None
FDP_RIP.1	None	- 11:
FIA_AFL.1	a) Minimal: the reaching of the threshold for the unsuccessful authentication attempts and the actions (e.g. disabling of a terminal) taken and the subsequent, if appropriate, restoration to the normal state (e.g. re-enabling of a terminal).	<pre><minimal> Authentication lock of system administrator Authentication failure from control panel and CWIS.</minimal></pre>
FIA_ATD.1	None	-
FIA_SOS.1	<ul><li>a) Minimal: Rejection by the TSF of any tested secret;</li><li>b) Basic: Rejection or acceptance by the TSF of any tested secret;</li><li>c) Detailed: Identification of any changes to the defined quality metrics</li></ul>	<pre><individually auditable="" defined="" events=""> Registration of user and changes in user registration data (password)</individually></pre>

FIA UAU.1	a) Minimal: Unsuccessful use of the authentication	< Basic >
TIA_UAU.I		
	mechanism;	Success/failure of
	b) Basic: All use of the authentication mechanism.	authentication
	c) Detailed: All TSF mediated actions performed	
DIA 22422	before authentication of the user.	
FIA_UAU.7	None	-
FIA_UID.1	a) Minimal: Unsuccessful use of the user	< Basic >
	identification mechanism, including the user	Success/failure of
	identity provided;	authentication
	b) Basic: All use of the user identification	
	mechanism, including the user identity provided.	
FIA_USB.1	a) Minimal: Unsuccessful binding of user security	< Basic >
	attributes to a subject (e.g. creation of a subject).	Registration of system
	b) Basic: Success and failure of binding of user	administrator, and
	security attributes to a subject (e.g. success or	changes in user
	failure to create a subject).	registration data (role)
FMT_MOF.1	a) Basic: All modifications in the behavior of the	<basic></basic>
	functions in the TSF.	Changes in security
		function configuration.
FMT_MSA.1	a) Basic: All modifications of the values of security	<basic></basic>
	attributes.	Creation/deletion of
		Mailbox.
		User name, job
		information, and
		success/failure
		regarding access to
		Mailbox and execution
		of Store Print.
FMT MSA.3	a) Basic: Modifications of the default setting of	None None
11711_1715/1.5	permissive or restrictive rules.	
	b) Basic: All modifications of the initial values of	
	security attributes.	
EMT MTD 1	•	/Individe allo deferred
FMT_MTD.1.	a) Basic: All modifications to the values of TSF	<pre><individually auditable="" defined="" events=""></individually></pre>
	data.	
		Changes in registration
		data (ID, password) of
		system administrator,
		and in the setting of
		security functions.
FMT_SMF.1	a) Minimal: Use of the management functions.	< Minimal >
		Access to system

		administrator mode
FMT_SMR.1	a) Minimal: modifications to the group of users that	<minimal></minimal>
	are part of a role;	Registration of system
	b) Detailed: every use of the rights of a role.	administrator, changes
		in user registration
		data(role), and deletion
		of system administrator
FPT_STM.1	a) Minimal: changes to the time;	<minimal></minimal>
	b) Detailed: providing a timestamp.	Changes in time setting.
FTP_TRP.1	a) Minimal: Failures of the trusted path functions.	<minimal></minimal>
	b) Minimal: Identification of the user associated	Failure of the trusted
	with all trusted path failures, if available.	channel within a
	c) Basic: All attempted uses of the trusted path	specified period of time,
	functions.	and client host data
	d) Basic: Identification of the user associated with	(host name or IP
	all trusted path invocations, if available.	address)

FAU\_GEN.1.2 The TSF shall record within each audit record at least the following information:

- a) Date and time of the event, type of event, subject identity (if applicable), and the outcome (success or failure) of the event; and
- b) For each audit event type, based on the auditable event definitions of the functional components included in the PP/ST, [assignment: other audit relevant information].

[assignment: other audit relevant information].

- none

FAU SAR.1: Audit review

Hierarchical to: No other components.

Dependencies: FAU\_GEN.1 Audit data generation

FAU\_SAR.1.1 The TSF shall provide [assignment: authorized users] with the capability

to read [assignment: list of audit information] from the audit records.

FAU\_SAR.1.2 The TSF shall provide the audit records in a manner suitable for the user to interpret the information.

[assignment: authorized users]

- system administrator

[assignment: list of audit information]

- all log information

FAU\_SAR.1.2 The TSF shall provide the audit records in a manner suitable for the user

to interpret the information.

FAU\_SAR.2 Restricted audit review
Hierarchical to: No other components.
Dependencies: FAU\_SAR.1 Audit review

FAU SAR.2.1 The TSF shall prohibit all users read access to the audit records, except

those users that have been granted explicit read-access.

FAU\_STG.1 Protected audit trail storage

Hierarchical to: No other components.

Dependencies: FAU GEN.1 Audit data generation

FAU STG.1.1 The TSF shall protect the stored audit records in the audit trail from

unauthorized deletion.

FAU\_STG.1.2 The TSF shall be able to [selection, choose one of: prevent, detect]

unauthorized modifications to the stored audit records in the audit trail.

[selection, choose one of: prevent, detect]

- prevent

FAU STG.4 Prevention of audit data loss

Hierarchical to: FAU STG.3 Action in case of possible audit data loss

Dependencies: FAU STG.1 Protected audit trail storage

FAU\_STG.4.1 The TSF shall [selection, choose one of: "ignore audited events",

"prevent audited events, except those taken by the authorized user with

special rights", "overwrite the oldest stored audit records"] and

[assignment: other actions to be taken in case of audit storage failure] if

the audit trail is full.

[selection, choose one of: "ignore audited events", "prevent audited events, except those taken by the authorized user with special rights",

"overwrite the oldest stored audit records"]

- overwrite the oldest stored audit records

[assignment: other actions to be taken in case of audit storage failure]

- no other actions to be taken

6.1.2. Class FCS: Cryptographic support

FCS CKM.1 Cryptographic key generation

Hierarchical to: No other components

Dependencies: [FCS CKM.2 Cryptographic key distribution, or

FCS COP.1 Cryptographic operation]

FCS CKM.4 Cryptographic key destruction

FCS\_CKM.1.1 TSF shall generate cryptographic keys in accordance with a specified

cryptographic key generation algorithm [assignment: cryptographic key generation algorithm] and specified cryptographic key sizes [assignment: cryptographic key sizes] that meet the following: [assignment: list of

standards].

[assignment: list of standards]

- none

[assignment: cryptographic key generation algorithm]

- the Fuji Xerox's standard method, FXOSENC

[assignment: cryptographic key sizes]

- 256bits

FCS\_COP.1 Cryptographic operation

Hierarchical to: No other components

Dependencies: [FDP ITC.1 Import of user data without security attributes, or

FDP ITC.2 Import of user data with security attributes, or

FCS\_CKM.1 Cryptographic key generation] FCS\_CKM.4 Cryptographic key destruction

FCS COP.1.1 The TSF shall perform [assignment: list of cryptographic operations] in

accordance with a specified cryptographic algorithm [assignment: cryptographic algorithm] and cryptographic key sizes [assignment: cryptographic key sizes] that meet the following: [assignment: list of

standards].

[assignment: list of standards]

- FIPS PUB 197

[assignment: cryptographic algorithm]

- AES

[assignment: cryptographic key sizes]

- 256bits

[assignment: list of cryptographic operations]

- encryption of the document data and security audit log data to be

stored in the internal HDD and decryption of the document data and security audit log data retrieved from the internal HDD.

6.1.3. Class FDP: User data protection

FDP\_ACC.1 Subset access control Hierarchical to: No other components.

Dependencies: FDP\_ACF.1 Security attribute based access control

FDP\_ACC.1.1 The TSF shall enforce the [assignment: access control SFP] on

[assignment: list of subjects, objects, and operations among subjects and

objects covered by the SFP].

[assignment: access control SFP]

- MFD access control SFP

[assignment: list of subjects, objects, and operations among subjects and

objects covered by the SFP].

- subjects, objects, and operations between subjects and objects listed in

Table 13

Table 13: Operations between Subjects and Objects Covered by MFD Access Control SFP

Subject	Object	Operation
Key operator process	Mailbox	Creation of Personal Mailbox
		Deletion of Personal Mailbox
		Creation of Shared Mailbox
		Deletion of Shared Mailbox
		Deletion of all document data
		Retrieval of all document data
	Store Print	Deletion of all document data
		Retrieval of all document data
SA process	Mailbox	Creation of Personal Mailbox
		Deletion of Personal Mailbox
		Deletion of all document data
		Retrieval of all document data
	Store Print	Deletion of all document data
		Retrieval of all document data
General user process	Mailbox	Creation of Personal Mailbox
		Deletion of Personal Mailbox
		Deletion of all document data
		Retrieval of all document data
	Store Print	Deletion of document data
		Retrieval of document data

FDP ACF.1 Security attribute based access control

Hierarchical to: No other components.

Dependencies: FDP ACC.1 Subset access control

FMT MSA.3 Static attribute initialization

FDP\_ACF.1.1 The TSF shall enforce the [assignment: access control SFP] to objects

based on the following: [assignment: list of subjects and objects controlled under the indicated SFP, and for each, the SFP-relevant

security attributes, or named groups of SFP-relevant security attributes].

[assignment: access control SFP]

- MFD access control SFP

[assignment: list of subjects and objects controlled under the indicated SFP, and for each, the SFP-relevant security attributes, or named groups of SFP-relevant security attributes].

- general user identifier corresponding to the general user process, SA identifier corresponding to the SA process, Key operator identifier corresponding to the Key operator process,
- owner identifier corresponding to each Mailbox, owner identifier corresponding to each Store Print area

FDP\_ACF.1.2 The TSF shall enforce the following rules to determine if an operation among controlled subjects and controlled objects is allowed:

[assignment: rules governing access among controlled subjects and

controlled objects using controlled operations on controlled objects].

[assignment: rules governing access among controlled subjects and controlled objects using controlled operations on controlled objects].

- the rules, shown in Table 14, for controlling the access of the controlled subjects to the controlled objects for the controlled operations

Table 14: Rules for Access Control

### Rules for Mailbox Operation in the General User Process and SA Process

- Creation of Personal Mailbox

In the general user process and SA process to create Personal Mailbox, the Personal Mailbox in which general user identifier and SA identifier are set as its owner is created.

- Deletion of Personal Mailbox

When the general user identifier and SA identifier of the general user process and SA process match the owner identifier of Personal Mailbox, deletion of the

corresponding Personal Mailbox is allowed.

- Retrieval and deletion of document data in Personal Mailbox When the general user identifier and SA identifier of the general user process and SA process match the owner identifier of Mailbox, retrieval and deletion of the document data inside are allowed.
- Retrieval, and deletion of document data in Shared Mailbox Retrieval and deletion of document data in Shared Mailbox are allowed.

#### Rules for Store Print Operation in the General User Process and SA Process

- Deletion and retrieval of document data

When the general user identifier and SA identifier of the general user process and SA process match the owner identifier of Store Print, retrieval and deletion of the document data inside are allowed. When the document data is deleted, the corresponding Store Print area is also deleted.

#### Mailbox Operation in the Key Operator Process

- Creation and Deletion of Shared Mailbox

In the key operator process, creation and deletion of Shared Mailbox are allowed.

FDP\_ACF.1.3 The TSF shall explicitly authorize access of subjects to objects based on the following additional rules: [assignment: rules, based on security attributes, that explicitly authorize access of subjects to objects].

[assignment: rules, based on security attributes, that explicitly authorise access of subjects to objects].

- the rules, shown in Table 15 for explicitly authorizing access of the subject to an object based on security attributes.

#### Table 15: Rules for Explicit Access Authorization

#### Rule for Mailbox Operation in the Key Operator Process

- In the key operator process, deletion of Personal and Shared Mailbox, deletion and retrieval of the document data inside are allowed.

### Rule for Store Print Operation in the Key Operator Process and SA Process

- In the key operator process and SA process, all operations regarding Store Print (i.e. storage, deletion, and retrieval of the document data inside) are allowed.

FDP\_ACF.1.4 The TSF shall explicitly deny access of subjects to objects based on the following additional rules [assignment: rules, based on security attributes, that explicitly deny access of subjects to objects].

[assignment: rules, based on security attributes, that explicitly deny access of subjects to objects].

- no rules to explicitly deny the access

FDP IFC.1 Subset information flow control

Hierarchical to: No other components

Dependencies: FDP IFF.1 Simple security attributes

FDP\_IFC.1.1 The TSF shall enforce the [assignment: information flow control SFP] on

[assignment: list of subjects, information, and operations that cause controlled information to flow to and from controlled subjects covered

by the SFP].

[assignment: list of subjects, information, and operations that cause controlled information to flow to and from controlled subjects covered by the SFP]

- subjects, information, and operations to cause the information flow, listed in Table 16.

Table 16: Subjects, Information, and Operations to cause the information flow

Subject	Information	Operation
Receiving information from public	Data on public	Delivery
telephone line	telephone line	
Sending information to the internal		
network		

[assignment: information flow control SFP]

- Fax information flow control SFP

FDP\_IFF.1 Simple security attributes Hierarchical to: No other components

Dependencies: FDP IFC.1 Subset information flow control

FMT MSA.3 Static attribute initialization

FDP IFF.1.1 The TSF shall enforce the [assignment: information flow control SFP]

based on the following types of subject and information security

attributes: [assignment: list of subjects and information controlled under

the indicated SFP, and for each, the security attributes].

[assignment: information flow control SFP]

- Fax information flow control SFP

[assignment: list of subjects and information controlled under the indicated SFP, and for each, the security attributes]

- none. (Sending information to public telephone line, receiving information from the internal network, and the corresponding data on

the public telephone line are not controlled under the Fax information flow control SFP).

FDP IFF.1.2

The TSF shall permit an information flow between a controlled subject and controlled information via a controlled operation if the following rules hold: [assignment: for each operation, the security attribute-based relationship that must hold between subject and information security attributes].

[assignment: for each operation, the security attribute-based relationship that must hold between subject and information security attributes]
- the data received from public telephone line must not be sent to the internal network at any case

FDP IFF.1.3

The TSF shall enforce the [assignment: additional information flow control SFP rules].

[assignment: additional information flow control SFP rules] - none.

FDP IFF.1.4

The TSF shall explicitly authorize an information flow based on the following rules: [assignment: rules, based on security attributes, that explicitly authorize information flows].

[assignment: rules, based on security attributes, that explicitly authorize information flows]

- none.

FDP IFF.1.5

The TSF shall explicitly deny an information flow based on the following rules: [assignment: rules, based on security attributes, that explicitly deny information flows].

[assignment: rules, based on security attributes, that explicitly deny information flows].

- none.

FDP\_RIP.1 Subset residual information protection

Hierarchical to: No other components
Dependencies: No dependencies

FDP\_RIP.1.1 The TSF shall ensure that any previous information content of a resource is made unavailable upon the [selection: allocation of the resource to,

deallocation of the resource from] the following objects: [assignment: list of objects].

[assignment: list of objects]

- used document data stored in the internal HDD
 [selection: allocation of the resource to, deallocation of the resource from]

- deallocation of the resource from

### 6.1.4. Class FIA: Identification and authentication

FIA\_AFL.1(1) Authentication failure handling

Hierarchical to: No other components

Dependencies: FIA\_UAU.1 Timing of authentication

FIA AFL.1.1 (1)

The TSF shall detect when [selection: [assignment: positive integer number], an administrator configurable positive integer within [assignment: range of acceptable values]] unsuccessful authentication attempts occur related to [assignment: list of authentication events].

[assignment: list of authentication events]

- key operator authentication

[selection: [assignment: positive integer number], an administrator configurable positive integer within [assignment: range of acceptable values]

- [assignment: positive integer number] [assignment: positive integer number]

- 5

FIA AFL.1.2 (1)

When the defined number of unsuccessful authentication attempts has been [selection: met, surpassed], the TSF shall [assignment: list of actions].

[selection: met, surpassed]

- met

[assignment: list of actions]

- never allow the control panel to accept any operation except power cycle. Web browser and ApeosWare Device Setup are also inhibited from accepting authentication operation until the main unit is cycled.

FIA AFL.1 (2) Authentication failure handling

Hierarchical to: No other components

Dependencies: FIA UAU.1 Timing of authentication

FIA\_AFL.1.1 (2)

The TSF shall detect when [selection: [assignment: positive integer number], an administrator configurable positive integer within [assignment: range of acceptable values]] unsuccessful authentication attempts occur related to [assignment: list of authentication events].

[assignment: list of authentication events]

- SA authentication (with local authentication)

[selection: [assignment: positive integer number], an administrator configurable positive integer within [assignment: range of acceptable values]

- [assignment: positive integer number] [assignment: positive integer number]

- 5

FIA AFL.1.2 (2)

When the defined number of unsuccessful authentication attempts has been [selection: met, surpassed], the TSF shall [assignment: list of actions].

[selection: met, surpassed]

- met

[assignment: list of actions]

- never allow the control panel to accept any operation except power cycle. Web browser and ApeosWare Device Setup are also inhibited from accepting authentication operation until the main unit is cycled.

FIA AFL.1 (3) Authentication failure handling

Hierarchical to: No other components

Dependencies: FIA UAU.1 Timing of authentication

FIA AFL.1.1 (3)

The TSF shall detect when [selection: [assignment: positive integer number], an administrator configurable positive integer within [assignment: range of acceptable values]] unsuccessful authentication attempts occur related to [assignment: list of authentication events].

[assignment: list of authentication events]

- general user authentication

[selection: [assignment: positive integer number] , an administrator configurable positive integer within [assignment: range of acceptable values]

- [assignment: positive integer number]
[assignment: positive integer number]

- 1

### FIA\_AFL.1.2 (3)

When the defined number of unsuccessful authentication attempts has been [selection: met, surpassed], the TSF shall [assignment: list of actions].

[selection: met, surpassed]

- met

[assignment: list of actions]

- have the control panel to display the message of "authentication was failed" and to require reentry of the user information. The TSF shall also have Web browser, ApeosWare Device Setup and Network Scan Utility (with local authentication only) to reenter the user information

### FIA AFL.1 (4) Authentication failure handling

Hierarchical to: No other components

Dependencies: FIA\_UAU.1 Timing of authentication

### FIA AFL.1.1 (4)

The TSF shall detect when [selection: [assignment: positive integer number], an administrator configurable positive integer within [assignment: range of acceptable values]] unsuccessful authentication attempts occur related to [assignment: list of authentication events].

[assignment: list of authentication events]

- *SA authentication(with remote authentication)* [selection: [assignment: positive integer number] , an administrator configurable positive integer within [assignment: range of acceptable values]

- [assignment: positive integer number] [assignment: positive integer number]

- 1

#### FIA AFL.1.2 (4)

When the defined number of unsuccessful authentication attempts has been [selection: met, surpassed], the TSF shall [assignment: list of actions].

[selection: met, surpassed]

- met

[assignment: list of actions]

- have the control panel to display the message of "authentication was failed" and to require reentry of the user information. The TSF shall also have Web browser, ApeosWare Device Setup to reenter the user

information

FIA\_ATD.1 User attribute definition Hierarchical to: No other components. Dependencies: No dependencies.

FIA\_ATD.1.1 The TSF shall maintain the following list of security attributes belonging

to individual users: [assignment: list of security attributes].

[assignment: list of security attributes].

- Key Operator role

- SA role

- General User role

FIA SOS.1.1 The TSF shall provide a mechanism to verify that secrets (SA password

and U.NORMAL password when local authentication is used) meet

[assignment: a defined quality metric].

[assignment: a defined quality metric].

- Password length is restricted to 9 or more characters

FIA\_UAU.1 Timing of authentication Hierarchical to: No other components

Dependencies: FIA\_UID.1 Timing of identification

FIA UAU.1.1 The TSF shall allow [assignment: list of TSF mediated actions] on behalf

of the user to be performed before the user is authenticated.

[assignment: list of TSF mediated actions]

- data receive from public telephone line

- storing the document data delivered from printer driver

FIA UAU.1.2 The TSF shall require each user to be successfully authenticated before

allowing any other TSF-mediated actions on behalf of that user.

FIA UAU.7 Protected authentication feedback

Hierarchical to: No other components

Dependencies: FIA UAU.1 Timing of authentication

FIA UAU.7.1 The TSF shall provide only [assignment: list of feedback] to the user

while the authentication is in progress.

[assignment: list of feedback]

- display of asterisks ("\*") to hide the entered password characters

FIA\_UID.1 Timing of identification
Hierarchical to: No other components.
Dependencies: No dependencies

FIA\_UID.1.1 The TSF shall allow [assignment: list of TSF-mediated actions] on

behalf of the user to be performed before the user is identified.

[assignment: list of TSF-mediated actions] - data receive from public telephone line

FIA UID.1.2 The TSF shall require each user to be successfully identified before

allowing any other TSF-mediated actions on behalf of that user.

FIA USB.1 User-subject binding Hierarchical to: No other components.

Dependencies: FIA\_ATD.1 User attribute definition

FIA\_USB.1.1 The TSF shall associate the following user security attributes with

subjects acting on the behalf of that user: [assignment: list of user

security attributes].

[assignment: list of user security attributes].

- Key Operator role

- SA role

- General User role

FIA USB.1.2 The TSF shall enforce the following rules on the initial association of

user security attributes with subjects acting on the behalf of users:

[assignment: rules for the initial association of attributes].

[assignment: rules for the initial association of attributes].

- none

FIA\_USB.1.3 The TSF shall enforce the following rules governing changes to the user

security attributes associated with subjects acting on the behalf of users:

[assignment: rules for the changing of attributes].

[assignment: rules for the changing of attributes].

- none

6.1.5. Class FMT: Security management

FMT MOF.1 Management of security functions behavior

Hierarchical to: No other components

Dependencies: FMT SMR.1 Security roles

FMT SMF.1 Specification of Management Functions

FMT\_MOF.1.1 The TSF shall restrict the ability to [selection: determine the behavior of,

disable, enable, modify the behavior of] the functions [assignment: list of

functions] to [assignment: the authorized identified roles].

[selection: determine the behavior of, disable, enable, modify the

behavior of]

- enable, disable, or modify the behavior of

[assignment: list of functions] - for security listed in Table 17

[assignment: the authorized identified roles]

- the roles listed in Table 17

Table 17: List of Security Functions

Security Functions	enable, disable,	Roles
	or modify the	
	behavior of	
Use of password entered from MFD control	Enable, disable	Key operator, SA
panel in user authentication		
Access denial due to authentication failure	Enable, disable	Key operator, SA
of system administrator ID		
User Authentication	Enable, disable,	Key operator, SA
	modify	
Security Audit Log	Enable, disable	Key operator, SA
Store Print	Enable, disable,	Key operator, SA
Store 1 rtm	modify	Key operator, SA
Internal Network Data Protection	Enable, disable,	Key operator, SA
	modify	
Customer Engineer Operation Restriction	Enable, disable	Key operator, SA
Hard Disk Data Encryption	Enable, disable	Key operator, SA
Hard Disk Data Overwrite	Enable, disable,	Key operator, SA
	modify	

FMT MSA.1 Management of security attributes

Hierarchical to: No other components.

Dependencies: [FDP ACC.1 Subset access control, or

FDP IFC.1 Subset information flow control]

FMT SMR.1 Security roles

FMT\_SMF.1 Specification of Management Functions

FMT\_MSA.1.1 The TSF shall enforce the [assignment: access control SFP(s), information flow control SFP(s)] to restrict the ability to [selection: change default, query, modify, delete, [assignment: other operations]] the security attributes [assignment: list of security attributes] to [assignment: the authorized identified roles].

[assignment: access control SFP(s), information flow control SFP(s)]

- MFD access control SFP to

[selection: change default, query, modify, delete, [assignment: other operations]]

- query, modify, delete, [assignment: other operations]

[assignment: other operations]

- create

[assignment: list of security attributes]

- user identifier, Mailbox owner identifier, and Store Print owner identifier

[assignment: the authorized identified roles]. - the operations and roles listed in Table 18

Table 18: Security Attributes and Authorized Roles

Security Attribute	query, delete, modify,	Roles
	create	
Key operator identifier	Modify	Key operator
SA identifier (with local	Query, modify delete,	Key operator, SA
authentication only)	create	
General user identifier (with local	Query, modify delete,	Key operator, SA
authentication only)	create	
Mailbox owner identifier	Query, delete, create	General user , SA
(Personal Mailbox)		
All Mailbox owner identifier	Query, delete, create	Key operator
(All of Personal Mailbox)		
Mailbox owner identifier	Query, delete, create	Key operator
(Shared Mailbox)		
Store Print owner identifier	Query, delete	Key operator,
		SA , General user
All Store Print owner identifier	Query, delete	Key operator, SA

FMT MSA.3 Static attribute initialization

Hierarchical to: No other components.

Dependencies: FMT MSA.1 Management of security attributes

FMT SMR.1 Security roles

FMT MSA.3.1 The TSF shall enforce the [assignment: access control SFP, information

flow control SFP] to provide [selection, choose one of: restrictive, permissive, [assignment: other property]] default values for security

attributes that are used to enforce the SFP.

[assignment: access control SFP, information flow control SFP]

- MFD access control SFP

[selection, choose one of: restrictive, permissive, [assignment: other property]]

- [assignment: other property]

- Initialization property in Table 19

Table 19 Initialization property

Object	Security Attributes	Default
mail box	Owner identifier of mail box	Creator's user identifier and
store print	Owner identifier of store	available user identifier
	print	

FMT\_MSA.3.2 The TSF shall allow the [assignment: the authorized identified roles] to

specify alternative initial values to override the default values when an

object or information is created.

[assignment: the authorized identified roles]

- none

FMT MTD.1 Management of TSF data

Hierarchical to: No other components

Dependencies: FMT SMR.1 Security roles

FMT SMF.1 Specification of Management Functions

FMT MTD.1.1 The TSF shall restrict the ability to [selection: change default, query,

modify, delete, clear, [assignment: other operations]] the [assignment:

list of TSF data] to [assignment: the authorized identified roles].

[selection: change default, query, modify, delete, clear, [assignment:

other operations]]

- query, modify, delete

[assignment: other operations]]

- create

[assignment: list of TSF data] - TSF data listed in Table 19

[assignment: the authorized identified roles]. - the operations and roles listed in Table 20

Table 20: Operation of TSF Data

TSF Data	query, modify, delete, create	Roles
Data on key operator ID	modify	Key operator
Data on key operator Password	modify	Key operator
Data on SA ID (with local	Query, modify,	Key operator, SA
authentication only)	delete,create	
Data on SA Password (with local	modify	Key operator, SA
authentication only)		
Data on General user ID (with local	Query, modify,	Key operator, SA
authentication only)	delete,create	
Data on General user Password (with	modify	Key operator,
local authentication only)		SA ,General user
Data on User Authentication	Query, modify	Key operator, SA
Data on use of password entered from	Query, modify	Key operator, SA
MFD control panel in user		
authentication		
Data on minimum password length of	Ouam madify	Van anguatan SA
user password (with local	Query, modify	Key operator, SA
authentication only)		
Data on store print	Query, modify	Key operator, SA
Data on Access denial due to	Query, modify	Key operator, SA
authentication failure of system		
administrator		
Data on Security Audit Log	Query, modify	Key operator, SA
Data on Internal Network Data	Query, modify, delete	Key operator, SA
Protection		
Data on Customer Engineer Operation	Query, modify	Key operator, SA
Restriction		
Data on Hard Disk Data Encryption	Query, modify	Key operator, SA
Data on Hard Disk Data Overwrite	Query, modify	Key operator, SA
Data on date and time	Query, modify	Key operator, SA

FMT\_SMF.1 Specification of Management Functions

Hierarchical to: No other components
Dependencies: No dependencies

FMT\_SMF.1.1 The TSF shall be capable of performing the following management

functions: [assignment: list of management functions to be provided by

the TSF].

[assignment: list of management functions to be provided by the TSF]

- Security Management Functions listed in Table 21

Table 21: Security Management Functions Provided by TSF

Functional requirements	Management items defined by CC	Management functions of TOE
FAU_GEN.1	There are no management activities foreseen.	Management of data on Security Audit Log
FAU_SAR.1	a) maintenance (deletion, modification, addition) of the group of users with read access right to the audit records.	Management of data on key operator (ID and password) Management of data on SA (ID and password) (with local authentication only)
FAU_SAR.2	None	-
FAU_STG.1	None	-
FAU_STG.4	a) maintenance (deletion, modification, addition) of actions to be taken in case of audit storage failure.	None Reason: The control parameter of audit log is fixed and is not managed.
FCS_CKM.1	None	-
FCS_COP.1	None	Management of data on Hard Disk Data Encryption
FDP_ACC.1	None	-
FDP_ACF.1	a) Managing the attributes used to make explicit access or denial based decisions.	Management of owner identifier of Mailbox Management of owner identifier of store print Management of data on store print
FDP_IFC.1	None	-
FDP_IFF.1	a) Managing the attributes used to make explicit access based decisions.	None Reason: Access is restricted and does not need to be managed.
FDP_RIP.1	a) The choice of when to perform residual information protection (i.e. upon allocation or deallocation) could be made configurable within the TOE.	Management of data on Hard Disk Data Overwrite
FIA_AFL.1	a) Management of the threshold for	Management of allowable

FIA_ATD.1	unsuccessful authentication attempts; b) Management of actions to be taken in the event of an authentication failure.  a) if so indicated in the assignment, the authorized administrator might be able to	number of system administrator's authentication failures Management of Denial of machine operation None Reason: there are no
	define additional security attributes for users.	additional security attributes and is not managed.
FIA_SOS.1	a) the management of the metric used to verify the secrets.	- Management of data on minimum password length of user password
FIA_UAU.1	<ul><li>a) Management of the authentication data by an administrator;</li><li>b) Management of the authentication data by the associated user;</li><li>c) Managing the list of actions that can be taken before the user is authenticated.</li></ul>	<ul> <li>Management of data on use of password entered from MFD control panel in user authentication.</li> <li>Management of data on key operator, SA, and general user (password)</li> <li>Management of data on user authentication.</li> </ul>
FIA_UAU.7	None	-
FIA_UID.1	<ul><li>a) The management of the user identities.</li><li>b) If an authorised administrator can change the actions allowed before identification, the managing of the action lists.</li></ul>	<ul> <li>- Management of data on key operator, SA, and general user (ID)</li> <li>- Management of data on user authentication.</li> </ul>
FIA_USB.1	<ul><li>a) an authorized administrator can define default subject security attributes.</li><li>b) an authorized administrator can change subject security attributes.</li></ul>	None Reason: action and security attributes is fixed and is not managed.
FMT_MOF.1	a) Managing the group of roles that can interact with the functions in the TSF;	Management of data on Customer Engineer Operation Restriction
FMT_MSA.1	<ul><li>a) managing the group of roles that can interact with the security attributes;</li><li>b) management of rules by which security attributes inherit specified values.</li></ul>	None Reason: The role group is fixed and is not managed.
FMT_MSA.3	<ul><li>a) managing the group of roles that can specify initial values;</li><li>b) managing the permissive or restrictive setting of default values for a given access control SFP;</li><li>c) management of rules by which security</li></ul>	None Reason: The role group is only a system administrator and is not managed.

	attributes inherit specified values.	
FMT_MTD.1.	a) Managing the group of roles that can	Management of data on
	interact with the TSF data.	Customer Engineer
		Operation Restriction
FMT_SMF.1	None	-
FMT_SMR.1	a) Managing the group of users that are	None
	part of a role.	Reason: The role group is
		fixed and is not managed
FPT_STM.1	a) management of the time.	Management of time and
	, 8	data.
FTP_TRP.1	a) Configuring the actions that require	Management of Internal
	trusted path, if supported.	Network Data Protection.

FMT\_SMR.1 Security roles

Hierarchical to: No other components

Dependencies: FIA UID.1 Timing of identification

FMT\_SMR.1.1 The TSF shall maintain the roles [assignment: the authorized identified

roles].

[assignment: the authorized identified roles] - system administrator ,SA, normal user

FMT\_SMR.1.2 The TSF shall be able to associate users with roles.

6.1.6. Class FPT: Protection of the TSF

FPT\_STM.1 Reliable time stamps
Hierarchical to: No other components.
Dependencies: No dependencies.

FPT STM.1.1 The TSF shall be able to provide reliable time stamps.

6.1.7. Class FTP: Trusted path/channels

FTP\_TRP.1 Trusted path

Hierarchical to: No other components.

Dependencies: No dependencies.

FTP TRP.1.1 The TSF shall provide a communication path between itself and

[selection: remote, local] users that is logically distinct from other communication paths and provides assured identification of its end points and protection of the communicated data from [selection: modification, disclosure, [assignment: other types of integrity or

confidentiality violation]].

[selection: remote, local]

- remote

[selection: modification, disclosure, [assignment: other types of integrity or confidentiality violation]].

- modification, disclosure

FTP\_TRP.1.2 The TSF shall permit [selection: the TSF, local users, remote users] to initiate communication via the trusted path.

[selection: the TSF, local users, remote users]

- remote users

FTP\_TRP.1.3 The TSF shall require the use of the trusted path for [selection: initial user authentication, [assignment: other services for which trusted path is required]].

[selection: initial user authentication, [assignment: other services for which trusted path is required]].

- TOE communication service via Web, communication service for printer driver, communication service for fax driver, communication service for network utility, communication service for ApeosWare Device Setup and other services which require trusted path

# 6.2. Security Assurance Requirements

The requirements for the TOE security assurance are described in Table 22.

The evaluation assurance level of TOE is EAL3. All the requirement components for assurance have quoted directly the component of EAL3 specified by [the CC part 3].

Table 22: EAL3 Assurance Requirements

Assurance	4		
Requirements	Assurance Component Name		
Class ADV: Development			
ADV_ARC.1	Security architecture description		
ADV_FSP.3	Functional specification with complete summary		
ADV_TDS.2	Architectural design		
Class AGD:	Guidance documents		
AGD_OPE.1	Operational user guidance		
AGD_PRE.1	Preparative procedures		
Class ALC: Life-cycl	e support		
ALC_CMC.3	Authorization controls		
ALC_CMS.3	Implementation representation CM coverage		
ALC_DEL.1	Delivery procedures		
ALC_DVS.1	Identification of security measures		
ALC_LCD.1	Developer defined life-cycle model		
Class ASE: Security	Target evaluation		
ASE_CCL.1	Conformance claims		
ASE_ECD.1	Extended components definition		
ASE_INT.1	ST introduction		
ASE_OBJ.2	Security objectives		
ASE_REQ.2	Derived security requirements		
ASE_SPD.1	Security problem definition		
ASE_TSS.1	TOE summary specification		
Class ATE: Tests			
ATE_COV.2	Analysis of coverage		
ATE_DPT.1	Testing: basic design		
ATE_FUN.1	Functional testing		
ATE_IND.2 Independent testing - sample			
Class AVA: Vulnerability assessment			
AVA_VAN.2	Vulnerability analysis		

# 6.3. Security Requirement Rationale

# 6.3.1. Security Functional Requirements Rationale

Table 23 lists security functional requirements and the corresponding security objectives. Table 24 shows the rationale demonstrating that each security objective is assured by TOE security functional requirements.

Table 23: Security Functional Requirements and the Corresponding Security Objectives

Security Objectives  Security Functional Requirements	O.AUDITS	O.CIPHER	O.COMM_SEC	O.FAX_SEC	O.MANAGE	O.RESIDUAL	O.RESTRICT	O.USER
FAU_GEN.1	✓							
FAU_SAR.1	✓							
FAU_SAR.2	✓							
FAU_STG.1	✓							
FAU_STG.4	✓							
FCS_CKM.1		✓						
FCS_COP.1		✓						
FDP_ACC.1								✓
FDP_ACF.1								✓
FDP_IFC.1				✓				
FDP_IFF.1				✓				
FDP_RIP.1						✓		
FIA_AFL.1 (1)					✓		✓	✓
FIA_AFL.1 (2)					✓		✓	✓
FIA_AFL.1 (3)							✓	✓
FIA_AFL.1 (4)							✓	✓
FIA_ATD.1								✓
FIA_SOS.1								
FIA_UAU.1					✓		✓	✓
FIA_UAU.7					✓		✓	✓
FIA_UID.1					✓		✓	✓
FIA_USB.1								✓
FMT_MOF.1					✓			
FMT_MSA.1								✓
FMT_MSA.3								✓

Security Objectives								
Security Functional Requirements	O.AUDITS	O.CIPHER	O.COMM_SEC	O.FAX_SEC	O.MANAGE	O.RESIDUAL	O.RESTRICT	O.USER
FMT_MTD.1					<b>√</b>			✓
FMT_SMF.1					✓			
FMT_SMR.1					✓			✓
FPT_STM.1	<b>✓</b>							
FTP_TRP.1			✓					

Table 24: Security Objectives to SFR Rationale

Security Objectives	Security Functional Requirements Rationale
	O. AUDITS is the objective that provides Security Audit Log and its log
	data.
	By satisfying the following security objectives, O.AUDITS can be
	realized.
	By FAU_GEN.1, the security audit log data is generated for the auditable
	events: (However, audit is unnecessary for the following functional
	requirements for each reason.)
	- FAU_STG.4: The total number of audit log data events is fixed. The
	data are stored and updated automatically.
	- FCS_CKM.1: When cryptographic key generation fails, a system error
	occurs at the time of booting of the MFD.
	- FSC_COP.1: An encryption failure is monitored as job status.
O.AUDITS	- FDP_IFF.1: The flow is fixed. No event is to be monitored.
	- FMT_MSA.3: No change is to be applied to default values and rules.
	By FAU_SAR.1, the authorized system administrator can read the
	security audit log data from an audit log file.
	By FAU_SAR.2, only the authorized system administrator can access the
	audit log.
	By FAU_STG.1, the security audit log data stored in an audit log file is
	protected from unauthorized deletion and alteration.
	By FAU_STG.4, when the audit trail file is full, the oldest stored audit
	record is overwritten and a new audit event is stored into the audit log
	file.
	By FPT_STM.1, the auditable events are recorded with time stamp in the
	audit log, using highly reliable clock of TOE.

Security Objectives	Security Functional Requirements Rationale
	Thus, the functional requirements related to this objective are surely
	fulfilled.
	O. CIPHER is the objective that encrypts the used document data in the
	internal HDD so that they cannot be analyzed even if retrieved.
	By satisfying the following security objectives, O.CIPHER can be
	realized.
	By FCS_CKM.1, the cryptographic key is generated in accordance with
O CIDLIED	the specified cryptographic key size (256 bits).
O.CIPHER	By FCS_COP.1, the document data and security audit log data to be
	stored into the internal HDD is encrypted and then decrypted when the
	data is read, in accordance with the determined cryptographic algorithm
	and cryptographic key size.
	Thus, the functional requirements related to this objective are surely
	fulfilled.
	O.COMM_SEC is the objective that protects the document data, security
	audit log data, and TOE setting data on the internal network from
	interception and alteration.
	By satisfying the following security objectives, O.COMM_SEC can be
	realized:
O.COMM_SEC	By FTP_TRP.1, a highly reliable communication path is provided
	through communication data encryption protocol so that the document
	data, security audit log data, and TOE setting data on the internal
	network between TOE and the remote can be protected from threats.
	Thus, the functional requirements related to this objective are surely
	fulfilled.
	O.FAX_SEC is the objective that prevents the unauthorized access to the
	internal network via public telephone line.
	By satisfying the following security objectives, O.FAX_SEC can be
	realized:
O.FAX_SEC	By FDP_IFC.1 and FDP_IFF.1, the internal network to which the TOE is
	connected is prevented from being accessed via public telephone line
	from the communication path of TOE fax modem.
	Thus, the functional requirements related to this objective are surely
	fulfilled.
	O. MANAGE is the objective that allows only an authenticated system
	administrator to access the system administrator mode for security
O.MANAGE	function setting and inhibits a general user from accessing the TOE
O.WANAUE	setting data. By satisfying the following security objectives,
	O.MANAGE can be realized:
	By FIA_AFL.1 (1), successive attacks are prevented because the power

Security Objectives	Security Functional Requirements Rationale
	needs to be cycled when the number of key operator authentication
	failures reaches the defined number of times.
	By FIA_AFL.1(2), successive attacks are prevented because the power
	needs to be cycled when the number of SA authentication failures (at
	local authentication) reaches the defined number of times.
	By FIA_UAU.1 and FIA_UID.1, user authentication is performed to
	identify a proper system administrator or individual.
	By FIA_UAU.7, unauthorized disclosure of the authentication
	information (password) is prevented because the authentication feedback
	is protected.
	By FMT_MOF.1, the person who enables/disables TOE security
	functions and makes functional settings is limited to system
	administrator.
	By FMT_MTD.1, the person who can make settings of TOE security
	functions is limited to system administrator. Thus, only system
	administrators can query and modify TSF data.
	By FMT_SMF.1, TOE security management functions are provided for
	system administrator.
	By FMT_SMR.1 (1), the role related to the security is limited to system
	administrator by maintaining the role of system administrator as a user
	who has special authority.
	Thus, the functional requirements related to this objective are surely
	fulfilled.
	O.RESIDUAL is the objective that disables the reproduction and
	recovery of the used document data in the internal HDD.
	By satisfying the following security objective, O.RESIDUAL can be
O.RESIDUAL	realized:
O.RESIDUAL	By FDP_RIP.1, the previous information of the used document data
	stored in the internal HDD is made unavailable.
	Thus, the functional requirements related to this objective are surely
	fulfilled.
	O.RESTRICT is the objective that offers the function to inhibit an
	unauthorized person from using the TOE.
	By satisfying the following security objectives, O.RESTRICT can be
	realized:
O.RESTRICT	By FIA_AFL.1 (1), successive attacks are prevented because the power
	needs to be cycled when the number of key operator authentication
	failures reaches the defined number of times.
	By FIA_AFL.1(2), successive attacks are prevented because the power
	needs to be cycled when the number of SA authentication failures (at

Security Objectives	Security Functional Requirements Rationale
	local authentication) reaches the defined number of times.
	By FIA_AFL.1 (3), when general user authentication fails, "incorrect
	password" message is displayed, requesting password re-entry.
	By FIA_AFL.1 (4), when SA authentication fails (at remote
	authentication), "incorrect password" message is displayed, requesting
	password re-entry.
	By FIA_UIA.1 and FIA_UID.1, user authentication is performed to
	identify a proper general user and system administrator.
	By FIA_UAU.7, unauthorized disclosure of the authentication
	information (password) is prevented because the authentication feedback
	is protected.
	Thus, the functional requirements related to this objective are surely
	fulfilled.
	O.USER is the objective that identifies the TOE user and allows only the
	authorized user to store, retrieve, and delete the document data and to
	change password.
	By satisfying the following security objectives, O.USER can be realized:
	By FDP_ACC.1 and FDP_ACF.1, user authentication is performed. Only
	authorized user is allowed to operate the objects.
	By FIA_AFL.1 (1), successive attacks are prevented because the power
	needs to be cycled when the number of key operator authentication
	failures reaches the defined number of times.
	By FIA_AFL.1(2), successive attacks are prevented because the power
	needs to be cycled when the number of SA authentication failures (at
	local authentication) reaches the defined number of times.
	By FIA_AFL.1 (3), when general user authentication fails, "incorrect
O.USER	password" message is displayed, requesting password re-entry.
	By FIA_AFL.1 (4), when SA authentication fails (at remote
	authentication), "incorrect password" message is displayed, requesting
	password re-entry.
	By FIA_ATD.1 and FIA_USB.1, each role of key operator, SA, and
	general user is maintained and only the authorized users are associated
	with the subjects.
	By FIA_SOS1, the minimum length of password for SA and general user
	is limited.
	By FIA_UAU.1 and FIA_UID.1, user authentication is performed to
	identify a proper general user and system administrator.
	By FIA_UAU.7, unauthorized disclosure of the authentication
	information (password) is prevented because the authentication feedback
	is protected.

Security Objectives	Security Functional Requirements Rationale
	By FMT_MSA.1, the query, deletion, and creation of security attributes
	are managed.
	By FMT_MSA.3, the suitable default values are managed.
	By FMT_MTD.1, the setting of password for key operator is limited to
	key operator, that for SA is limited to key operator and SA, and that for
	general user is limited to system administrator and the general user
	(when it is his/her own).
	FMT_SMF.1, TOE security management functions are provided for
	authorized users.
	By FMT_SMR.1, the role of general user and system administrator is
	maintained and associated with the general user and system
	administrator.
	Thus, the functional requirements related to this objective are surely
	fulfilled.

# 6.3.2. Dependencies of Security Functional Requirements

Table 25 describes the functional requirements depend on security functional requirements and those that do not and the reason why it is not problematic even if dependencies are not satisfied.

Table 25: Dependencies of Functional Security Requirements

Functional Requirement	Dependencies of Functional Requirements			
Requirement and its name	Requirement that is dependent on	Requirement that is not dependent on and its rationale		
FAU_GEN.1 Audit data generation	FPT_STM.1	-		
FAU_SAR.1 Audit review	FAU_GEN.1	-		
FAU_SAR.2 Restricted audit review	FAU_SAR.1	-		
FAU_STG.1 Protected audit trail storage	FAU_GEN.1	-		
FAU_STG.4 Prevention of audit data loss	FAU_STG.1	-		

Functional Requirement	Dep	endencies of Functional Requirements
Degramment and its name	Requirement that	Requirement that is not dependent on
Requirement and its name	is dependent on	and its rationale
		FCS_CKM.4:
		A cryptographic key is generated when MFD is
FCS_CKM.1		booted, and stored on DRAM (volatile memory).
Cryptographic key	FCS COP.1	A cryptographic key does not need to be
generation	_	destructed because this key is lost when the MFD
		main unit is powered off.
		Therefore, the dependency on FCS_CKM.4 does
		not need to be satisfied.
		FCS_CKM.4:
		A cryptographic key is generated when MFD is
FCS_COP.1	FCS CKM.1	booted, and stored on DRAM (volatile memory).
Cryptographic operation		A cryptographic key does not need to be
		destructed because this key is lost when the MFD
		main unit is powered off.
FDP_ACC.1	FDP_ACF.1	-
Subset access control		
FDP_ACF.1	FDP ACC.1	
Security attribute based	FMT MSA.3	-
access control	11111_1121116	
FDP_IFC.1		
Subset information flow	FDP_IFF.1	-
control		
		FMT_MSA.3:
FDP_IFF.1	FDP_IFC.1	A static attribute initialization is not required
Simple security attributes		because Fax Information Flow has no security
		attribute.
FDP_RIP.1		
Subset residual		None
information protection		
FIA_AFL.1(1)		
Authentication failure	FIA_UAU.1	
handling		
FIA_AFL.1(2)		
Authentication failure	FIA_UAU.1	
handling		
FIA_AFL.1(3)		
Authentication failure	FIA_UAU.1	
handling		

Functional Requirement	Depo	endencies of Functional Requirements				
Dequirement and its name	Requirement that	Requirement that is not dependent on				
Requirement and its name	is dependent on	and its rationale				
FIA_AFL.1(4)						
Authentication failure	FIA_UAU.1					
handling						
FIA_ATD.1	1					
User attribute definition		None				
FIA_SOS.1		N				
Verification of secrets		None				
FIA_UAU.1	EIA LIID 1					
Timing of authentication	FIA_UID.1					
FIA_UAU.7						
Protected authentication	FIA_UID.1					
feedback						
FIA_UID.1		N.				
Timing of identification		None				
FIA_USB.1	ELA ATED 1					
User-subject binding	FIA_ATD.1	-				
FMT_MOF.1	EMT CME 1					
Management of security	FMT_SMF.1	-				
functions behavior	FMT_SMR.1					
FMT_MSA.1	FDP_ACC.1					
Management of security	FMT_SMF.1	-				
attributes	FMT_SMR.1					
FMT_MSA.3	EMT MCA 1					
Static attribute	FMT_MSA.1	-				
initialization	FMT_SMR.1					
FMT_MTD.1	FMT_SMF.1					
Management of TSF data	FMT_SMR.1	-				
FMT_SMF.1						
Specification of	None					
management functions						
FMT_SMR.1	EIA LIID 1					
Security roles	FIA_UID.1					
FPT_STM.1		None				
Reliable time stamp		None				
FTP_TRP.1	None					
Trusted Path		INOIIC				

## 6.3.3. Security Assurance Requirements Rationale

This TOE is for a MFD, a commercial product. The threats are assumed to be caused by a low-level attacker and to include: attack or interception/alteration of data on internal network via a MFD external interface from control panel, Web browser or ApeosWare Device Setup of system administrator's client; and reading-out of information by removing the internal HDD and connecting it to a commercial tool.

To counter these threats, this TOE is required to provide the security functions which assure security.

The evaluation assurance level of TOE is EAL3 which includes the following analyses:

Analysis of the security measures of TOE at development phase

(Performing/analyzing systematic tests and evaluating the management of the development environment and the developed products.)

Analysis of whether the sufficient guidance information is included so that the security functions can be used safely. Therefore, EAL 3 is the reasonable evaluation level for this TOE.

# 7. TOE SUMMARY SPECIFICATION

This chapter describes the summary specifications of the security functions provided by this TOE.

# 7.1. Security Functions

Table 26 shows security functional requirements and the corresponding TOE security functions. The security functions described in this section satisfy the TOE security functional requirements that are specified in section 6.1 of this ST.

Table 26: Security Functional Requirements and the Corresponding TOE Security Functions

Security Functions  Security Functional	TSF_IOW	TSF_CIPHER	TSF_USER_AUTH	TSF_FMT	TSF_CE_LIMIT	TSF_FAU	TSF_NET_PROT	TSF_FAX_FLOW
Requirements	L		L	L				T
FAU_GEN.1						✓		
FAU_SAR.1						✓		
FAU_SAR.2						✓		
FAU_STG.1						✓		
FAU_STG.4						✓		
FCS_CKM.1		✓						
FCS_COP.1		✓						
FDP_ACC.1			✓					
FDP_ACF.1			✓					
FDP_IFC.1								✓
FDP_IFF.1								✓
FDP_RIP.1	✓							
FIA_AFL.1 (1)			✓					
FIA_AFL.1 (2)			✓					
FIA_AFL.1 (3)			✓					
FIA_AFL.1 (4)			✓					
FIA_ATD.1			✓					
FIA_SOS.1			✓					
FIA_UAU.1			✓					
FIA_UAU.7			✓					
FIA_UID.1			✓					
FIA_USB.1			✓					
FMT_MOF.1				✓	✓			

Security Functions								
Security Functional Requirements	TSF_IOW	TSF_CIPHER	TSF_USER_AUTH	TSF_FMT	TSF_CE_LIMIT	TSF_FAU	TSF_NET_PROT	TSF_FAX_FLOW
FMT MSA.1			✓	<b>√</b>				
FMT_MSA.3				✓				
FMT_MTD.1			✓	✓	✓			
FMT_SMF.1				✓	✓			
FMT_SMR.1			✓	✓	✓			
FPT_STM.1			_			✓		
FTP_TRP.1							✓	

The summary of each TOE security function and the corresponding security functional requirements are described below.

### 7.1.1. Hard Disk Data Overwrite (TSF\_IOW)

According to Hard Disk Data Overwrite setting which is configured by a system administrator with the system administrator mode, the used document data in the internal HDD is deleted by either one or three pass overwrite procedure on the document data area when each job of copy, print, scan, Network Scan, Fax, Internet Fax, or Direct Fax is completed.

This is because whether to prioritize efficiency or security depends on the usage environment of the MFD.

When efficiency is prioritized, one pass overwrite procedure is applied. When security is prioritized, three pass overwrite procedure is applied. Three pass overwrite has lower processing speed than one pass but can provide more solid overwrite function. Therefore, three pass is an appropriate number of times to overwrite.

### (1) FDP RIP.1 Subset Residual Information Protection

To control the overwrite function conducted after each job, two options are available: one pass (zero) overwrite procedure and three pass (random number / random number / zero) overwrite procedure.

List of the used document data which is to be overwritten and deleted is on the internal HDD. When the existence of the used document data is found in this list at the time of booting the TOE, the overwrite function is performed.

## 7.1.2. Hard Disk Data Encryption (TSF\_CIPHER)

According to Hard Disk Data Encryption setting which is configured by a system administrator with

the system administrator mode, the document data and security audit log data are encrypted before stored into the internal HDD when operating any function of copy, print, scan, Network Scan, Fax, Internet Fax, and Direct Fax, or configuring various security function settings.

## (1) FCS\_CKM.1 Cryptographic key generation

TOE uses the "hard disk data encryption seed key" configured by a system administrator and generates a 256-bit encryption key at the time of booting through FXOSENC algorithm, which is Fuji Xerox's standard method and a secure algorithm with sufficient complexity. (When the "hard disk data encryption seed key" is the same, the same cryptographic key is generated.)

#### (2) FCS\_COP.1 Cryptographic operation

Before storing the document data and security audit log data into the internal HDD, TOE encrypts the data using the 256-bit cryptographic key generated at the time of booting (FCS\_CKM.1) and the AES algorithm based on FIPS PUBS 197. When reading out the stored data, the TOE decrypts the data also using the 256-bit cryptographic key generated at the time of booting and the AES algorithm.

## 7.1.3. User Authentication (TSF\_USER\_AUTH)

Access to the MFD functions is restricted to the authorized user. A user needs to enter his/her ID and password from the fax driver / Network Scan Utility / CWIS / ApeosWare Device Setup of the user client, or MFD control panel.

Authentication is performed using the user information registered in MFD or remote server. There are the following two types depending on how user information is registered.

#### a) Local Authentication

In local authentication, authentication is managed by using the user information registered in the TOE.

## b) Remote Authentication

Authentication is performed by remote authentication server. User information is not registered in the TOE. In remote authentication, authentication is performed by using the user information managed by remote authentication server (LDAP server or Kerberos server).

Only the authenticated user can use the following functions:

- Functions controlled by the MFD control panel Copy, fax (send), Internet Fax (send), scan, network scan, Mailbox operation, and print (This print function requires the user ID preset from printer driver. A user must be authenticated from the control panel for print job.)
- Functions controlled by Network Scan Utility (with local authentication only) of user client Function to retrieve document data from Mailbox.
- Functions controlled by CWIS
   Display of device condition, display of job status and its log, function to retrieve document data

from Mailbox, and print function by file designation

• Functions controlled by ApeosWare Device Setup (Available for key operator only.) Creation, deletion, and setting change of Mailbox

In addition, access to and setting change of the TOE security functions are restricted to the authorized system administrator. A system administrator needs to enter his/her ID and password from MFD control panel or system administrator client.

#### (1) FIA AFL.1 (1) Authentication failure handling

The function to handle the authentication failures is provided for the key operator authentication which is performed before accessing the system administrator mode. When the number of unsuccessful authentication attempts with system administrator ID reaches 5 times, the control panel does not accept any operation except power cycle, and the web browser and ApeosWare Device Setup do not accept authentication operation until the MFD main unit is powered off/on.

#### (2) FIA AFL.1 (2) Authentication failure handling

The function to handle the authentication failures is provided for the SA authentication upon local authentication which is performed before accessing the system administrator mode. When the number of unsuccessful authentication attempts with system administrator ID reaches 5 times, the control panel does not accept any operation except power cycle, and the web browser do not accept authentication operation until the MFD main unit is powered off/on.

## (3) FIA\_AFL.1 (3) Authentication failure handling

The function to handle the authentication failures is provided for the general user authentication which is performed before using the MFD functions. When the entered password does not match the one set by an authorized user, the message saying "authentication was failed" is displayed, requesting re-entry of the user information.

Re-entry of user information is also required at Web browser, Network Scan Utility (with local authentication only)

#### (4) FIA AFL.1 (4) Authentication failure handling

The function to handle the authentication failures is provided for the SA authentication upon remote authentication which is performed before using the MFD functions. When the entered password does not match the one set by an authorized user, the message saying "authentication was failed" is displayed, requesting re-entry of the user information.

Re-entry of user information is also required at Web browser.

#### (5) FIA ATD.1 User attribute definition

The function to define and retain the roles of key operator, SA, and general user.

#### (6) FIA SOS.1 Verification of secrets

When setting a password of SA and general user, TOE rejects settings if the password is less than the minimum number of characters.

## (7) FIA UAU.1 Timing of authentication

FIA\_UID.1 Timing of identification

TOE requests a user to enter his/her ID before permitting him/her to operate the MFD function via Web browser and fax driver of a user client, or the control panel. The entered user ID is verified against the data registered in the TOE setting.

This identification (FIA\_UID.1) and the authentication (FIA\_UAU.1) are simultaneously performed, and the operation is allowed only when both of the identification and authentication succeed.

In the Private Print function, a user needs to enter his/her ID via the printer driver of a user client and the entered user ID is compared with the ID registered in the TOE setting. The print data is classified according to the user ID and temporarily stored in TOE.

When receiving fax data by the public telephone line, TOE receives the fax data and stores it in Mailbox before performing user authentication.

## (8) FIA\_UAU.7 Protected authentication feedback

TOE offers the function to display the same number of asterisks ('\*') as the entered-password characters on the control panel, Web browser, or ApeosWare Device Setup in order to hide the password at the time of user authentication.

## (9) FIA\_USB.1 User-subject binding

only)

With the authenticated ID, TOE associates the roles of key operator, SA, and general user with the subjects.

#### (10) FMT MSA.1 Management of security attributes

With the user authentication function, TOE permits the authenticated user to operate the identities related to each Mailbox and Store Print as shown in Table 27.

Security Attributes Query, modify ,delete, Roles create Key operator identifier Modify Key operator, SA identifier (with local Query, modify ,delete, Key operator, SA authentication only) create General user identifier Query, Modify ,delete, Key operator, SA (with local authentication create

Table 27: Management of security attributes

Mailbox owner identifier	Query, delete, create	General user, SA
(Personal Mailbox)		
All Mailbox owner	Query, delete, create	Key operator
identifier (All of Personal		
Mailbox)		
Mailbox owner identifier	Query, delete, create	Key operator
(Shared Mailbox)		
Store Print owner identifier	Query, delete	Key operator, SA,
		General user
All Store Print owner	Query, delete	Key operator, SA
identifier		

## (11) FMT\_MTD.1 Management of TSF data

FMT SMF.1 Specification of management functions

The TOE provides the user interface for setting password only to the authenticated legitimate user.

The setting of password for key operator is limited to key operator, that for SA (with local authentication only) is limited to key operator and SA, and that for general user (with local authentication only) is limited to system administrator and the general user (when it is his/her own).

## (12) FMT\_SMR.1 Security role

TOE maintains the roles of system administrator and general user and associates these roles to the authorized users.

## (13) FDP ACC.1 Subset access control

FDP ACF.1 Security attribute based access control

With the user authentication function, TOE permits the authenticated user to operate Mailbox and Store Print (Private Print) as shown in Table 28.

Table 28: Access Control

	Personal Mailbox	Shared Mailbox	Store Print
Creation of Mailbox	Available for general	Available for key	-
	user, SA and key	operator	
	operator		
Deletion of Mailbox	Available for	Available for key	-
	registered general	operator	
	user ,SA and key		
	operator		
Retrieval and	Available for	Available for general	Available for general
Deletion of document	registered general	user, SA and key	user, SA and key

data	user ,SA and key	operator	operator
	operator		
Retrieval and	Available for key	Available for key	Available for SA and
Deletion of all	operator	operator	key operator
document data			

User authentication is performed before accessing Mailbox or Store Print.

#### a) Private Print Function

When the MFD is set to "Save as Private Charge Print," and a user sends a print request from the printer driver in which his/her user ID is preset, the print data is decomposed into bitmap data, classified according to the user ID, and temporarily stored in the corresponding Private Print area within the internal HDD.

The user can also enable this function by entering his/her ID and password from CWIS for authentication and by sending a print request with designating the files within a user client. To refer to the stored print data, a user needs to enter his/her ID and password from the control panel. Then, the data on the waiting list corresponding to the user ID is displayed. The user can request print or deletion of the data on the list.

#### b) Mailbox Function

The scanned data and received fax data can be stored into Mailbox from IIT and Public Telephone Line(Fax card) which are not shown in Figure 3.

To store the scanned data into Mailbox, a user needs to enter his/her ID and password from the control panel. Then, the document data can be scanned from IIT and stored into the internal HDD according to the user's instruction from the control panel.

To store the received fax data into Mailbox, user authentication is not required. Among the received fax data transmitted over public telephone line, the following data are automatically classified and stored into each corresponding Mailbox: the received fax data whose corresponding Mailbox is specified by the sender, the received fax data from a particular sender (the data is classified according to the sender's telephone number), and the received fax data from an unknown sender.

To refer to, retrieve, print, or delete the stored data in the Personal Mailbox corresponding to each registered user ID, user authentication is required; the MFD compares the user ID and password preset in the MFD against those entered by a general user from the control panel, CWIS, or Network Scan Utility (with local authentication only).

- •Mailbox Operation by a General User / SA
- Creation of Personal Mailbox

When a general user / SA operates to create Personal Mailbox, the Personal Mailbox in which general user identifier / SA identifier is set as its owner is created.

- Deletion of Personal Mailbox When the general user identifier / SA identifier matches the owner identifier of Personal Mailbox, deletion of the corresponding Personal Mailbox is allowed.

- Retrieval, and deletion of document data in Personal Mailbox When the general user identifier / SA identifier matches the owner identifier of Personal Mailbox, Retrieval, and deletion of the document data inside are allowed.
- Retrieval, and deletion of document data in Shared Mailbox Retrieval, and deletion of document data in Shared Mailbox are allowed.
- Deletion and retrieval of document data When the general user identifier / SA identifier matches the owner identifier of Store Print area, retrieval and deletion of the document data inside are allowed. When the document data is deleted, the corresponding Store Print area is also deleted.
- Mailbox Operation by the Key Operator
- Creation and deletion of Shared Mailbox, creation and deletion of Personal Mailbox Creation and deletion of Shared Mailbox are allowed. Creation and deletion of Personal Mailboxes of all the registered users are permitted only if the key operator operates via ApeosWare Device Setup.
- Mailbox Operation by the Key Operator For all Mailboxes, the key operator's operations to delete Mailbox, and to retrieve, and delete the document data inside are allowed.
- Store Print Operation by the Key Operator / SA For all the Store Print areas, the key operator's / SA's operations to retrieve and delete the document data inside are allowed.

## 7.1.4. System Administrator's Security Management (TSF FMT)

To grant a privilege to a specific user, this function allows only the authorized system administrator to access the system administrator mode which enables him/her to refer to and configure the settings of the following TOE security functions from the control panel or system administrator client.

(1) FMT MOF.1 Management of security functions behavior

FMT MTD.1 Management of TSF data

FMT SMF.1 Specification of management functions

TOE provides a user interface which allows only the authenticated system administrator to refer to / change the TOE setting data related to the following TOE security functions and to make setting whether to enable/disable each function.

With these functions, the required security management functions are provided.

The settings of the following TOE security functions can be referred to and changed from the control panel.

- Refer to the setting of Hard Disk Data Overwrite, enable/disable it, and set the number of pass (overwrite procedure);
- Refer to the setting of Hard Disk Data Encryption and enable/disable it;
- Set the cryptographic seed key for Hard Disk Data Encryption;
- Refer to the setting on the use of password entered from MFD control panel in user authentication, and enable/disable it;
- Refer to the setting of access denial due to authentication failure of system administrator identification, enable/disable it, and set the allowable number of the failures before access denial;
- Change the key operator ID and password (only a key operator is privileged);
- Refer to the setting of ID of SA and general user and change the ID and password (with local authentication only);
- Refer to the setting of access denial due to authentication failure of system administrator, enable/disable it, and set the allowable number of failures;
- Refer to and set the minimum password length (for general user and SA) (with local authentication only);
- Refer to the setting of SSL/TLS communication of Internal Network Data Protection, enable/disable it, and configure the details;
- Refer to the setting of IPSec communication of Internal Network Data Protection, enable/disable it, and configure the details;
- Refer to the setting of S/MIME communication of Internal Network Data Protection, enable/disable it, and configure the details;
- Refer to the setting of User Authentication and select disable/Local Authentication/Remote Authentication, and configure the details;
- Refer to the setting of Store print and set the store/print;
- Refer to and set date and time;

With CWIS function, the settings of the following TOE security functions can be referred to and changed from a system administrator client via Web browser.

- Change the key operator ID and password (only a key operator is privileged);
- Refer to the setting of ID of SA and general user and change the ID and password (with local authentication only);
- Refer to the setting of access denial due to authentication failures of system administrator, enable/disable it, and set the allowable number of the failures before access denial;
- Refer to and set the minimum password length (for general user and SA) (with local authentication only);
- Refer to the setting of Security Audit Log and enable/disable it,
   (When Security Audit Log is enabled, security audit log data can be downloaded in the form of tab-delimited text to a system administrator client.);
- Refer to the setting of SSL/TLS communication of Internal Network Data Protection, enable/disable it, and configure the details;
- Refer to the setting of IPSec communication of Internal Network Data Protection, enable/disable

it, and configure the details;

- Refer to the setting of SNMP v3 communication of Internal Network Data Protection, enable/disable it, and configure the details;
- Set the authentication password for SNMPv3 communication;
- Refer to the setting of S/MIME communication of Internal Network Data Protection, enable/disable it, and configure the details;
- Download/upload and create an X.509 certificate;
- Refer to the setting of User Authentication and select disable/ Local Authentication/Remote Authentication, and configure the details;

This TOE allows only the key operator (exc. SA) who is authenticated from system administrator client via ApeosWare Device Setup to refer to and set the following security functions.

- Change the key operator ID and password;
- Refer to the setting of ID of SA and general user and change the ID and password;
- Refer to and set the setting on the use of password entered from MFD control panel in user authentication;
- Refer to the setting of User Authentication and enable/disable/Local Authentication/Remote Authentication, and configure the details;
- Refer to and set date and time;

## (2) FMT\_MSA.1 Management of security attributes

TOE restricts the operation of the general user identifier only to a system administrator.

### (3) FMT MSA.3 Static attribute initialization

TOE sets the user identify created in owner identify and the available user identify as default values of security attributes regarding Mailbox and Store Print.

#### (4) FMT SMR.1 Security roles

The system administrator's role is maintained and the role is associated with a system administrator.

## 7.1.5. Customer Engineer Operation Restriction (TSF\_CE\_LIMIT)

A system administrator can restrict CE's operation in the system administrator mode to inhibit CE from referring to / changing the settings related to System Administrator's Security Management (TSF\_FMT). This function can prevent setting change by an attacker who is impersonating CE.

#### (1) FMT MOF.1 Management of security functions behavior

FMT MTD.1 Management of TSF data

FMT SMF.1 Specification of management functions

TOE provides a user interface which allows only the authenticated system administrator to refer

to / change (enable/disable) the TOE settings related to Customer Engineer Operation Restriction from the control panel and CWIS.

With these functions, the required security management functions are provided.

## (2) FMT\_SMR.1 Security roles

The system administrator's role is maintained and the role is associated with a system administrator.

## 7.1.6. Security Audit Log (TSF\_FAU)

According to Security Audit Log setting which is configured by a system administrator using the system administrator mode, the important events of TOE such as device failure, configuration change, and user operation are traced and recorded based on when and who operated what function. All the TOE users are the targets of this audit log.

#### (1) FAU GEN.1 Audit data generation

It is assured that the defined auditable event is recorded in the audit log. Table 29 shows the details of the audit log data.

## Table 29: Details of Security Audit Log Data

The auditable events are recorded with the following fixed size entries:

- Log ID: consecutive numbers as an audit log identifier (1 60000)
- Date: date data (yyyy/mm/dd, mm/dd/yyyy, or dd/mm/yyyy)
- Time: time data (hh:mm:ss)
- Logged Events: event name (arbitrary characters of up to 32 digits)
- User Name: user name (arbitrary characters of up to 32 digits)
- Description: description on events (arbitrary characters of up to 32 digits, see below for details)
- Status: status or result of event processing (arbitrary characters of up to 32 digits, see below for details)
- Optionally Logged Items: additional information recorded to audit log (except common record items)

Logged Events	Description	Status
Change in Device Stat	us	
	Started normally(cold boot)	
System Status	Started normally (warm boot)	-
	Shutdown requested	
	User operation (Local)	Start/End
User Authentication		
Login/Logout	Login	Successful, Failed(Invalid
	Lagaut	UserID), Failed(Invalid
	Logout	Password), Failed

Logged Events	Description	Status
	Locked System Administrator	-
	Authentication	(Number of authentication
	Detected continuous Authentication Fail	failures recorded)
Change in Audit Polic	y	
Audit Policy	Audit Log	Enable/Disable
Job Status		
	Print	
	Сору	Completed, Completed
	Scan	with Warnings, Canceled
Job Status	Fax	by User, Canceled by
	Mailbox	Shutdown, Aborted,
	Print Reports	Unknown
	Job Flow Service	
Change in Device Sett	ings	
	Adjust Time	
	Create Mailbox	Successful/Failed
Device Settings	Delete Mailbox	
	Switch Authentication Mode	Successful
	Change Security Setting	(Setting items recorded)
Access to Data Stored	in Device	
	Import Certificate	
	Delete Certificate	
Device Data	Add Address Entry	Successful/Failed
Device Data	Delete Address Entry	Successiul/Falled
	Edit Address Entry	
	Export Audit Log	
Communication	Trusted Communication	Failed
		(Protocol and
		communication
		destination stored)

## (2) FAU\_SAR.1 Audit review

It is assured that all the information recorded in the audit log can be read.

Security audit log data can be downloaded in the form of tab-delimited text by pressing the button "store as a text file." To download security audit log data, SSL/TLS communication needs to be enabled before using Web browser.

## (3) FAU\_SAR.2 Restricted audit review

The person who reads the audit log is limited to the authenticated system administrator. A system

administrator can access the audit log only via Web browser and the access from the control panel is inhibited. Therefore, a system administrator needs to log in from Web browser to access the audit log.

## (4) FAU STG.1 Protected audit trail storage

There is no function to delete the audit log, and the audit log data is protected from untrusted alteration and modification.

#### (5) FAU STG.4 Prevention of audit data loss

When audit trail file is full, the oldest stored audit record is overwritten with the new data so that the new data is not lost but surely recorded.

Auditable events are stored with time stamps into NVRAM. When the number of stored events reaches 50, the 50 logs on NVRAM is stored into one file ("audit log file") within the internal HDD. Up to 15,000 events can be stored. When the number of recorded events exceeds 15,000, the oldest audit log file is overwritten and a new audit event is stored.

#### (6) FPT STM.1 Reliable time stamps

The time stamp of TOE's clock function is issued when the defined auditable event is recorded in the audit log file.

By TSF\_FMT, only a system administrator is enabled to change the clock setting.

### 7.1.7. Internal Network Data Protection (TSF NET PROT)

Internal Network Data Protection is provided with the following four protocols which are configured by a system administrator using the system administrator mode:

#### (1) FTP TRP.1 Trusted Path

The document data, security audit log data, and TOE setting data are protected by the encryption communication protocol that ensures secure data communication between TOE and IT products (communication service via Web, communication service for printer driver, communication service for fax driver, communication service for network utility, communication service for ApeosWare Device Setup, and other services which require trusted path). This trusted path is logically distinct from other communication paths and provides assured identification of its endpoints and protection of the communication data from modification or disclosure.

#### a) SSL/TLS

According to the SSL/TLS communication which is configured by a system administrator using the system administrator mode, SSL/TLS ensuring secure data transmission is supported. This protects the security of document data, security audit log data, and TOE setting data on the internal network.

By supporting SSL/TLS, TOE can act as SSL/TLS server or SSL/TLS client. Moreover, SSL/TLS

can protect data transmission between TOE and the remote from interception and alteration. Protection from interception is realized by encrypting transmission data with the following cryptographic keys. A cryptographic key is generated at the time of starting a session and lost at the time of ending the session or powering off the MFD main unit.

Cryptographic key generated as SSLv3/TLSv1 upon every session Specifically, one of the cryptographic suites below is adopted:

Cryptographic Suites of SSL/TLS	Cryptographic Method and	Hash Method
	Size of Secret Key	
SSL_RSA_WITH_RC4_128_SHA	RC4 / 128 bits	SHA-1
SSL_RSA_WITH_3DES_EDE_CBC_SHA	3-Key Triple-DES / 168 bits	SHA-1
TLS_RSA_WITH_AES_128_CBC_SHA	AES / 128 bits	SHA-1
TLS_RSA_WITH_AES_256_CBC_SHA	AES / 256 bits	SHA-1

Protection from the alteration is realized by HMAC (Hashed Message Authentication Code - IETF RFC 2104) of SSL/TLS.

When SSL/TLS communication is enabled on the Web client, requests from the client must be received via HTTPS. The SSL/TLS communication needs to be enabled before IPSec, SNMPv3, or S/MIME is enabled or before security audit log data is downloaded by a system administrator.

#### b) IPSec

According to the IPSec communication which is configured by a system administrator using the system administrator mode, IPSec ensuring secure data transmission is supported. This protects the security of document data, security audit log data, and TOE setting data on the internal network.

IPSec establishes the security association to determine the parameters (*e.g.* private key and cryptographic algorithm) to be used in the IPSec communication between TOE and the remote. After the association is established, all transmission data among the specified IP addresses is encrypted by the transport mode of IPSec until the TOE is powered off or reset. A cryptographic key is generated at the time of starting a session and lost at the time of ending the session or powering off the MFD main unit.

Cryptographic key generated as IPSec (ESP: Encapsulating Security Payload) at every session Specifically, one of the following combinations between secret-key cryptographic method and hash method is adopted:

Cryptographic Method and Size	Hash Method
of Secret Key	
AES / 128 bits	SHA-1
3-Key Triple-DES /168 bits	SHA-1

#### c) SNMPv3

According to the SNMP v3 communication which is configured by a system administrator using the system administrator mode, SNMP v3 is supported. This is one of the security solutions for the network management protocol, SNMP. As defined in IETF RFC3414, SNMP v3 is used for not only data encryption but also authentication of each SNMP message.

To enable this function, both authentication password and privacy password need to be set up in both TOE and the remote server. Length of both passwords must be 8 characters or more.

Authentication of SNMP v3 uses SHA-1 hash function; encryption of the protocol uses CBC-DES. A cryptographic key is generated at the time of starting a session and lost at the time of ending the session or powering off the MFD main unit.

Cryptographic key generated as SNMP v3 at every session:

Cryptographic Method and Size	Hash Method
of Secret Key	
DES / 56 bits	SHA-1

#### d) S/MIME

According to the S/MIME communication which is configured by a system administrator using the system administrator mode, S/MIME ensuring secure mail communication is supported. This protects the security of document data on the internal and external networks.

By S/MIME encrypting mail function, the document data being transmitted to/from the outside by e-mail is protected from interception. By S/MIME signature mail function, the document data is protected from interception and alteration.

A cryptographic key is generated at the time of starting mail encryption and lost at the time of completion of the encryption or powering off the MFD main unit.

Cryptographic key generated as S/MIME for every mail Specifically, one of the following combinations between secret-key cryptographic method and hash method is adopted:

Cryptographic Method and Size of Secret Key	Hash Method
RC2 / 128 bits	SHA-1
3-Key Triple-DES / 168 bits	SHA-1

# 7.1.8. Fax Flow Security (TSF\_FAX\_FLOW)

This function inhibits unauthorized access to the TOE via the Fax card in the controller board, at any case. The data on public telephone line is not delivered to the internal network.

(1) FDP\_IFC.1 Subset information flow control FDP\_IFF.1 Simple security attributes

The data on public telephone line is not delivered to the internal network.

# 8. ACRONYMS AND TERMINOLOGY

# 8.1. Acronyms

The following acronyms are used in this ST:

Acronym	Definition
ADF	Auto Document Feeder
CC	Common Criteria
CE	Customer Engineer / Customer Service Engineer
CWIS	Centre Ware Internet Service
DRAM	Dynamic Random Access Memory
EAL	Evaluation Assurance Level
FIPS PUB	Federal Information Processing Standard publication
IIT	Image Input Terminal
IOT	Image Output Terminal
IT	Information Technology
IP	Internet Protocol
MFD	Multi Function Device
NVRAM	Non Volatile Random Access Memory
PDL	Page Description Language
PP	Protection Profile
SAR	Security Assurance Requirement
SEEPROM	Serial Electronically Erasable and Programmable Read Only Memory
SFP	Security Function Policy
SFR	Security Functional Requirement
SMTP	Simple Mail Transfer Protocol
SOF	Strength of Function
ST	Security Target
TOE	Target of Evaluation
TSF	TOE Security Function

# 8.2. Terminology

The following terms are used in this ST:

Term	Definition	
User	Any entity outside TOE who interacts with the TOE: i.e. general user,	
USEI	system administrator, and CE.	
System Administrator	A user authorized by key operator to manage MFD maintenance and	
Privilege (SA)	configure TOE security functions.	
System Administrator	An authorized user who manages MFD maintenance and configures TOE	
System Administrator	security functions. This term covers both key operator and SA.	
Customer Engineer (CE)	Customer service engineer, an engineer who maintains and repairs MFD.	
Attacker	A malicious user of TOE	
Control Panel	A panel of MFD on which buttons, lamps, and a touch screen panel are	
Control Panel	mounted to operate the MFD	
General User Client	A client for general user.	
System Administrator	A client for system administrator. An administrator can refer to and rewrite	
Client	TOE setting data of MFD via Web browser and ApeosWare Device Setup.	
CentreWare Internet	A service to retrieve the document data scanned by MFD from Mailbox.	
Service	It also enables a system administrator to refer to and rewrite TOE setting	
(CWIS)	data via Web browser.	
	Software for a key operator to conduct settings and management to	
ApeosWare Device	multiple MFDs from the system administrator client. Device Setup enables	
Setup	reference and editing of registration information such as user information,	
Setup	access restriction, mailbox, address book, and job flow, and also the basic	
	device information in a list.	
	An operation mode that enables a system administrator to refer to and	
System Administrator	rewrite TOE setting for device operation and that for security functions	
Mode	according to the operational environment. This mode is distinguished from	
	the operation mode that enables a general user to use the MFD functions.	
	Software for Direct Fax (with local authentication only) function, which	
Fax Driver	enables a general user to fax data to the destination directly from a general	
	user client through MFD. The user can send the fax data just as printing	
Network Scan Utility	Software for a general user elient to retrieve the decument data stored in	
(with local	Software for a general user client to retrieve the document data stored Mailbox of MFD.	
authentication only)	Manooa of Mir D.	
	Software to convert the data on a general user client into print data written	
Printer driver	in page description language (PDL), a readable format for MFD. Used on	
	the user client.	
Print Data	The data written in PDL, a readable format for MFD, which is to be	

Term	Definition
	converted into bitmap data by TOE decompose function.
Control Data	The data that is transmitted by command and response interactions. This is
	one type of data transmitted between MFD hardware units.
	The decomposed data of the data read by copy function and the print data
Bitmap Data	transmitted from a user client to MFD. Bitmap data is stored into the
	internal HDD after being compressed in the unique process.
D E (	A function to analyze and convert the print data written in PDL into
Decompose Function	bitmap data.
D	To analyze and convert the data written in PDL into bitmap data by
Decompose	decompose function.
D. C. D. C.	A function to decompose and print out the print data transmitted by a user
Print Function	client.
Original	Texts, images and photos to be read from IIT in copy function.
	Document data means all the image data transmitted across the MFD when
	any of copy, print, scan or fax functions is used by a general user. The
	document data includes:
	- Bitmap data read from IIT and printed out from IOT (copy function),
	- Print data sent by general user client and its decomposed bitmap data
Document Data	(print function),
	- Bitmap data read from IIT and then stored into the internal HDD (scan
	function),
	- Bitmap data read from IIT and sent to the fax destination and the bitmap
	data faxed from the sender's machine and printed out from the recipient's
	IOT (fax function).
	The remaining data in the MFD internal HDD even after deletion. The
Used Document Data	document data is first stored into the internal HDD, used, and then only its
	file is deleted.
	The chronologically recorded data of important events of TOE. The events
Security Audit Log	such as device failure, configuration change, and user operation are
Data	recorded based on when and who caused what event and its result.
	The data which is stored in a general user client or in the general client and
Internally Stored Data	server, but does not include data regarding TOE functions.
	The data on the internal network. The general data does not include data
General Data	regarding TOE functions.
	The data which is created by TOE or for TOE and may affect TOE
	operations. Specifically, it includes the information regarding the functions
	of Hard Disk Data Overwrite, Hard Disk Data Encryption, System
TOE Setting Data	Administrator's Security Management, Customer Engineer Operation
	Restriction, Use of password entered from MFD control panel in user
	authentication, ID and password of system administrator, access denial
	aumentication, 1D and password of system administrator, access denial

Term	Definition
	due to authentication failure of system administrator, Internal Network
	Data Protection, Security Audit Log, Mailbox, and User Authentication.
General Client and Server	Client and server which do not directly engage in TOE operations
Scivei	Deletion from the internal HDD means deletion of the management
	information. When deletion of document data from the internal HDD is
Deletion from the	requested, only the management information corresponding to the data is
Internal Hard Disk	deleted. Therefore, user cannot access the document data which was
Drive (HDD)	logically deleted. However, the document data itself is not deleted but
	remains as the used document data until new data is written in the same
	storage area.
Overwrite	To write over the area of the document data stored in the internal HDD
	when deleting the data.
Cryptographic Seed	The 12 alphanumeric characters to be entered by a user. When data in the
Key	internal HDD is encrypted, a cryptographic key is generated based on the
120)	cryptographic seed key.
Cryptographic Key	The 256-bit data which is automatically generated based on the
	cryptographic seed key. Before the data is stored into the internal HDD, it
	is encrypted with the cryptographic key.
Network	A general term to indicate both external and internal networks.
External Network	The network which cannot be managed by the organization that manages TOE. This does not include the internal network.
Internal Network	Channels between MFD and highly reliable remote server / client PC. The
	channels are located in the network of the organization, the owner of TOE,
	and are protected from the security risks coming from the external
	network.
User Authentication	A function to limit the accessible TOE functions by identifying the user
	before he/she uses each TOE function.
	There are two modes, Local Authentication and Remote Authentication,
	and either mode is used for operation.
Local Authentication	A mode to manage user authentication of TOE using the user information
	registered in the MFD.
Remote	A mode to manage user authentication of TOE using the user information
Authentication	registered in the remote authentication server.

# 9. REFERENCES

The following documentation was used to prepare this ST.

Short Name	Document Title
[CC Part 1]	Common Criteria for Information Technology Security Evaluation - Version 3.1
	Part 1: Introduction and general model, dated July 2009, CCMB-2009-07-001
	(Japanese version 1.0, dated December 2009,
	translated by Information-Technology Promotion Agency, Japan)
[CC Part 2]	Common Criteria for Information Technology Security Evaluation - Version 3.1
	Part 2: Security functional components, dated July 2009, CCMB-2009-07-002
	(Japanese version 1.0, dated December 2009,
	translated by Information-Technology Promotion Agency, Japan)
[CC Part 3]	Common Criteria for Information Technology Security Evaluation - Version 3.1
	Part 3: Security assurance components, dated July 2009, CCMB-2009-07-003
	(Japanese version1.0, dated December 2009,
	translated by Information-Technology Promotion Agency, Japan)
[CEM]	Common Methodology for Information Technology Security Evaluation - Version 3.1
	Evaluation Methodology, dated July 2009, CCMB-2009-07-004
	(Japanese version 1.0, dated December 2009,
	translated by Information-Technology Promotion Agency, Japan)